

Neglected Tropical Diseases Nigeria Multi - Year Master Plan

2015 – 2020



February 2015

TABLE OF CONTENT

ACRONYMS/A	ABBREVIATION	vi
FOREWORD		x
ACKNOWLED	GEMENTS	xi
INTRODUCTION	ON	1
PART ONE: S	TUATION ANALYSIS	5
1.1 COUN	TRY PROFILE	5
1.1.1 Adı	ninistrative structure, demography and community structure	5
1.1.2 Ged	ographical Characteristics	8
1.1.3 Soc	io-Economic Status and Indicators	10
1.1.4 Tra	nsport and communication	11
1.2 HEAL	TH SYSTEM SITUATION ANALYSIS	12
1.2.1 Hea	olth System Goals and Priorities	12
1.2.2 Ana	llysis of the Overall Health system	12
1.3 NEGL	ECTED TROPICAL DISEASES SITUATION ANALYSIS	18
1.3.1 Epi	demiology and Burden of Disease	18
1.3.1.1	Onchocerciasis	18
1.3.1.2	Lymphatic Filariasis	19
1.3.1.3	Loasis	19
1.3.1.4	Schistosomiasis	20
1.3.1.5	Soil Transmitted Helminthiasis	21
1.3.1.6	Human African Trypanosomiasis	22
1.3.1.7	Dracunculiasis	22
1.3.1.8	Trachoma	23
1.3.1.9	Leprosy	24
1.3.1.10	Buruli Ulcer	25
1.3.1.11	Rabies	26
1.3.1.12	Leishmaniasis	
1.3.1.13	Yaws	
1.3.1.14	Mycetoma	

1.3	3.1.15	Dengue	27
1.3.2	NTD	Programme Implementation	34
1.3	3.2.1	Onchocerciasis:	34
1.3	3.2.2	Lymphatic filariasis	34
1.3	3.2.3	Schistosomiasis:	35
1.3	3.2.4	Soil Transmitted Helminths:	35
1.3	3.2.5	Trachoma	35
1.3	3.2.6	Human African Trypanosomiasis:	36
1.3	3.2.7	Guinea Worm Disease:	36
1.3	3.2.8	Leprosy	36
1.3	3.2.9	Buruli ulcer:	36
1.3	3.2.10	Leishmaniasis:	37
1.3	3.2.11	Zoonotic and other NTDs:	37
1.3.3	SWO	OT Analysis	40
1.3.4	Con	s and Prioritiess	<i></i>
1.3.4	Чар	s and Friorities	50
PART T	WO: N	TD STRATEGIC AGENDA	52
2.1.	MIS	SION AND GOALS:	52
2.2.	NA7	TONAL MILESTONES	59
PART T	HREE:	OPERATIONAL FRAMEWORK	65
3.1.	SCALI	NG UP ACCESS TO NTD INTERVENTIONS AND TREATMENT AND	
		LIVERY CAPACITY	65
3.1.1	Scal	ing up preventive chemotherapy interventions	65
3.1.2	Scal	ing up NTD Case management Interventions	68
3.1.3	Sca	ling Up NTD Transmission Control Interventions	74
3.2.	PHARI	MACOVIGILANCE IN NTD CONTROL ACTIVITIES	77
3.3.	STREN	IGTHENING CAPACITY AT NATIONAL LEVEL FOR NTD PROGRAMME	
		T AND IMPLEMENTATION	78
		ICING PLANNING FOR RESULTS, RESOURCE MOBILIZATION AND FINANCIAL	
SUSTAI	NABIL	ITY	82
3.5.	STREN	IGTHNING GOVERNMENT OWNERSHIP, ADVOCACY, COORDINATION AND	
DADTNI			

3.6.	MONITORING AND EVALUATION	.88
3.7.	POST INTERVENTION SURVEILLANCE AND INTEGRATION WITHIN PRIMARY	
HEAL	.TH CARE	.94

LIST OF TABLES

Table 1: National Population Data, Schools and Health Facilities at Distric Level	7
Table 2: Health and Socio-economic Indicators for Nigeria	11
Table 3: NTDs mapping status	34
Table 4.1: Summary of intervention information on existing preventive chemotherapy progran	nmes (as a
2013)	37
Table 5.1: The SWOT Analysis	40
Table 6: Strategic Objectives	53
Table 7: Summary of NTD disease specific goals and objectives	53
Table 8.1: LF Milestones	59
Table 9: Types of mass drug administration	65
Table 10: Activities for strategic priority 1 –Scale up Access to PCT interventions	66
Table 11: Activities for case management interventions	68
Table 12: Intervention packages for Transmission control	75
Table 13: Activities for disease transmission control	76
Table 14: Activities for strengthening pharmaco-vigilance in NTD programmes	77
Table 15: Activities for Strengthening Capacity at National and Zonal Level and Programme Mana	agement.78
Table 16: Scaling Up Plan	81
Table 17: Enhance planning for results, resource mobilization and financial sustainability of N programmes.	
Table 18: Strengthening government ownership, advocacy, coordination and partnership	85
Table 19: Strategic Priority 4: Enhance NTD monitoring and evaluation, surveillance and research	
Table 20: Activities for surveillance and sustainability	94
Table 21.1: Summary Budget for federal level activities only	96

LIST OF FIGURES

Figure 1: Nigeria Map showing States comprised of LGAs as Implementation Unit	5
Figure 2: Geographical Map of Nigeria -Source: Map of Nigeria vegetation	Ç
Figure 3: Flow of Health Resources	15
Figure 4: Organogram of the Neglected Tropical Diseases Programme	16
Figure 5: Coordination of the Neglected Tropical Diseases Programme	17
Figure 6: Onchocerciasis Prevalence Map	19
Figure 7: Lymphatic Filariasis endemicity map by LGA in Nigeria	19
Figure 8: Estimated prevalence of eye worm history in Nigeria(Courtesy APOC)	20
Figure 9: Schistosomiasis Prevalence Map	21
Figure 10: STH Prevalence Map	22
Figure 11: No of Reported Guinea Worm Diseases in Nigeria 1987-2012	23
Figure 12: Trachoma Prevalence Map	24
Figure 13: Chart of New Leprosy Cases in States (2013)	25
Figure 14: Countries/areas at risk of dengue transmission, 2008	27
Figure 15: NTDs Co endemicity Map – Nigeria	28
Figures 16: PC-NTDs Co-endemicity Mans by State	28

ACRONYMS/ABBREVIATION

ACSM Advocacy Communication for Social Mobilization

ADR Adverse Drug Reaction

AFRO African Regional office of WHO

ALB Albendazole

APOC African Programme for Onchocerciasis Control

AU-PATTEC African Union- Pan African Tsetse and Trypanosomiasis Eradication campaign

BU Buruli Ulcer

CATT Card Agglutination Test for Trypanosomiasis

CBM ChristofelBlinden Mission

CDDs Community Directed Distributors
CDI Community Direct Intervention

CDTI Community Directed Treatment with Ivermectin

CHIS Community Health Insurance Scheme

CIA Central Intelligent Agency

CIFF Children Investment Funds Foundation

CL Cutaneous Leishmaniasis
CM Case Management

CSM Community Self Monitoring

CPSS Community Participatory Surveillance Strategy

CWW Children Without Worms

DFB Damien Foundation of Belgium

DFR Dengue Fever System
DRF Debt Relief Fund

DMS Data Management System
DQA Data Quality Assessment

EPI Expanded Programme of Immunization

FCT Federal Capital Territory

FGN Federal Government of Nigeria

FIND Foundation Innovative New Diagnostic Tests

FMC Federal Medical Centre FMoH Federal Ministry of Health

GAELF Global Alliance for the Elimination of Lymphatic Filariasis

GBUI Global Buruli Ulcer Initiative
GDP Gross Domestic Product

GLRA German Leprosy Relief Association
GSM Global System for Mobile Communication

GSM Global System for Mobile Communication

GWD Guinea Worm Disease
GWE Guinea Worm Eradication
H-ARV Human antirabies Vaccine
HRI Human Rabies Immunoglobulin
HAT Human African Trypanosomiasis

HIV/AIDS Human Immunodeficiency Virus/Acquired Immune Deficiency Syndrome

HKI Hellen Keller International
HMM Home Management of Malaria

HMIS Health Management Information System

HQ Headquarters

HSAM Health Education, Sensitization, Advocacy & Mobilization

HRH Human Resource for Health

HS Health Service

IAEA International Atomic Energy Agency

ICT Immuno Chromatographic Test

IDM Innovative (Intensified) Disease Management
IDSR Integrated Disease Surveillance and Response

IEC Information, Education & Communication

ILEP International Federation of Anti-Leprosy Association

IST/WA Inter-country Support Team for West Africa

ITN Insecticide Treated Nets IU Implementation Unit

IVM Ivermectin

J & J Johnson and Johnson Pharmaceuticals

JRF Joint Reporting Form

LEP Leprosy
LEISH Leishmaniasis
LF Lymphatic Filariasis

LFE Lymphatic Filariasis Elimination

LGA Local Government Area

LLIN Long Lasting Insecticide Treated Net

LLTN Long Lasting Treated Net

M&E Monitoring and Evaluation

MAM Mass administration of Medicine

MB Multibacillary

MDA Mass Drug Administration
MDG Millennium Development Goal
MDP Mectizan Donation Program

MDT Multi-Drug Therapy

MITOSATH Mission to Save the Helpless
MIS Management Information System

NAFDAC National Food and Drug Administration Law and Control

NCC Nigeria Communication Commision

NCC-GWDE National Certification Committee on Guinea Worm Disease Eradication

NCD Non-Communicable Disease

NECT Nifurtimox-Eflornithine Combination Therapy

NEGSD National Economic Growth and Sustainability Development NGDOs National Non Governmental Developmental Organizations

NGOs Non Governmental Organizations

NHA National Health Account

NHIS National Health Insurance Scheme

NIGEP Nigerian Guinea Worm Eradication Programme
NITR Nigeria Institute of Trypanosomiasis Research

NLCP National Leprosy Control Program me
NLFEP National Lymphatic Filariasis Elimination

NLR Netherlands Leprosy Relief

NMEP National Malaria Elimination Programme
NOCP National Onchocerciasis Control Programme

NPC Nigeria Population Census

NPHCDA National Primary Health Care Development Agency

NSHDP National Strategic Health Development Plan

NTBLCP National Tuberculosis & Leprosy Control Programme

NTCP National Trachoma Control Programme

NTD Neglected Tropical Diseases

ORG Organization

OOPE Out of Pocket Expenditure

PB Paucibacillary

PCD Partnership for Child Development

PCR Polymerase Chain Reaction
PCT Preventive Chemotherapy

PHASE Preventive Chemotherapy, Health Education, Access to Portable water, Sanitation,

Environmental Manipulation

PHC Primary Health Care
POD Prevention of Disability

PTC Prevention and Transmission Control

RTI Research Triangle Initiative

SAFE Surgery, Antibiotics, Facial Cleaness, and Environmental Management

SAE Severe Adverse Event

SCH Schistosomiasis

SDPs Service Delivery Points
SMOH State Ministry of Health

SS Sentinel Site

SSI Sight Savers International

STBLCP State Tuberculosis & Leprosy Control Programme

STHs Soil Transmitted Helminthes
TAS Transmission Assessment Survey

TCC The Carter Center
THE Total Health Expenditure

TIPAC Tool for Integrated Planning and Costing

TOT Trainer of the Trainer

TRA Trachoma

UNDP United Nations Development Program
UNICEF United Nations Children's Fund
VBHW Village Based Health Workers
VDC Village Development Committee

VL Visceral Leishmaniasis
VPF Vitual Poverty Fund
WASH Water Sanitation Hygeine
WATSAN Water and Sanitation
WHA World Health Assembly
WHO World Health Organization
YGC Yakubu Gowon Center

LIST OF CONTRIBUTORS

Dr. Bridget Okoeguale	FMOH	Mrs Mercy Agosa	FMOH
Dr. U. N. Onyebuchi	FMOH	Mrs. Leticia Nwafor	FMOH
Mrs Ifeoma Anagbogu	FMOH	Mr.Afolayon Gabriel	FMOH
Dr. Y. A. Saka	FMOH	Mr Agi Maiangwa	FMOH
Dr.Obiageli J. Nebe	FMOH	Mr. Faladun Olumide	FMOH
Dr. James .I. Balami	FMOH	Dr. Nnamdi Orazulike	FMOH
Mr. Chukwu Okoronkwo	FMOH		
Mr. Emmanuel Davies	FMOH	Olaniyi Oluwafisayo	FMOH
Mrs.Adenigba Mary	FMOH	Dr. Jibrin B. Suleiman	FMOH
Mrs. Rita Urude	FMOH	Dr. Nicholas O. Alor	FMOH
Mr. Jacob Solomon	FMOH	Dr. OlusholaOgunmola	FMOH
Mrs. Audrey Nyior	FMOH	Dr. Uzoma Nwankwo	FMOH
Dr. Nicholas Olobio	FMOH	Mr.Tukur Ali	FMOH
Mr.Emeka Uzoma	FMOH	Mr. Shehu Jibrin	FMOH
Ms Omolola Olojede	FMOH	Dr.Teyil Wamyil	FMOH
Mrs.DorcasMernyi	FMOH	Dr LamineDiawara	WHO/IST/WA
Mr.IkennaNwoye	FMOH	Prof TchuemTchuente	WHO/IST/WA
Mr. Michael Igbe	FMOH	Dr. Ngozi Njepuome	WHO Consultant
Mr. RotimiAdegunju	FMOH	Dr Dorcas Alusala	WHO Consultant
Mrs. Ebosele Monica M	FMOH	Dr Sam-Wobo Sammy	WHO Consultant
Mr.Adekunle Adeyemo	FMOH	Mr. John Dada	Malaria Consortium
Mrs. V. S Augustine	FMOH	Mr. Chris Ogoshi	HANDS
Mr.Bitrus Freeman	FMOH	Mr. Benjamin Nwobi	RTI/ENVISION
Funmi Areola	FMOH	Mr. Samson Rufus	RTI/ENVISION
Mr. Gideon Ntuen	FMOH	Mr. Joseph Kumbur	HKI
Mr.Falaja Oladipo	FMOH	Mrs.Jamila Iriogbe	MITOSATH
Mr.Ekpenyong Edem	FMOH	Mr.Adamani Williams	Sightsavers
Ms Remilekun Adekoya	FMOH	Mrs. Martha Damina	Sightsavers
Mr. Ibrahim I. Daguleng	FMOH	Mrs.Safiya Sanda	Sightsavers

FOREWORD

Neglected Tropical Diseases (NTDs) are communicable diseases associated with poverty and prevalent in areas that have poor sanitation, inadequate or no safe water sources and substandard housing conditions.

The NTDs are estimated to affect over one billion people in the world, majority of who are living in developing countries. In Nigeria, it is estimated that 122 Million persons are at risk of one or more of these NTDs.

The NTDs include Lymphatic Filariasis (LF), Onchocerciasis, Schistosomiasis, Soil Transmitted Helminths (STH), Human African Trypanosomaisis (HAT), Guinea Worm Disease (GWD), Trachoma, Leishmaniasis, Leprosy, Buruli Ulcer (BU), Dengue Fever, and Rabies among others. These NTDs are endemic in Nigeria with children mostly at risk of Schistosomiasis and Soil Transmitted Helminthes (STH). NTDs have been reported to cause debility in humans, blind or maim, permanently curtailing human potentials and impairing economic growth. They also impair child development and growth, intellectual development and educational outcomes, thereby limiting national productivity.

Nigeria has made tremendous progress in curtailing the effects and transmission of some of these NTDs especially with regards to onchocerciasis, leprosy and GWD. Recently, Nigeria was certified guineaworm-free by WHO. However, the NTD burden in the country is still heavy. The first edition of the Nigeria NTDs Multi-Year Strategic Plan developed in 2012 clearly spelt out mechanisms and processes for an integrated approach to the control, elimination and eradication of NTDs in Nigeria. While major progress in the implementation of the Plan has been recorded in the last two years, a lot still needs to be done. This revised edition is to address the gaps identified in the implementation of the initial plan and has been updated to highlight the road maps and targets enunciating strategies for sustainable integrated interventions for NTDs control and elimination by 2020, in line with the WHA (66.12) and WHO Regional Committee (RC 63) Resolution on NTDs.

The Federal Ministry of Health and Government of Nigeria, in collaboration with various stakeholders and partners, is set to achieve the targets for control, elimination and eradication of the NTDs in an integrated and cost-effective manner. It is envisaged that the use of the revised Plan will facilitate implementation of the NTDs control, elimination and eradication strategies more effectively.

I wish to appreciate the inputs of all stakeholders who contributed in various ways to update the National NTDs Multi-Year Strategic Plan. I enjoin all partners and stakeholders to make concerted effort to achieve the successful implementation of this Plan.

I hereby reaffirm the support and commitment of the Government of Nigeria to ensure that the global targets for NTDs control and elimination are met in Nigeria.

Dr Khaliru Alhassan Honourable Minister for Health Federal Republic of Nigeria. April 2015

ACKNOWLEDGEMENTS

The Government and people of Nigeria sincerely appreciate the effort, unflinching support and commitment of all partners and stakeholders in the fight against the Neglected Tropical Diseases (NTDs) in Nigeria and the world over. These partners include the financial, logistics and medicines donors including partners such as the World Health Organization that provide technical and other forms of assistance.

The Government of Nigeria appreciates the truly dedicated and committed team in the Federal Ministry of Health NTDs Division who have worked tirelessly to ensure that this strategic plan is updated and fully implemented in order to achieve the control and elimination targets for various NTDs. The efforts of the Consultants who provided needed technical assistance to the NTDs team to produce this document are most commendable and appreciated.

I wish to thank the line Ministries, Departments and Agencies for their inputs so far and their expected contributions in implementing the provisions of this document.

On behalf of the Federal Government of Nigeria, Ministries of Health (MOH), the entire NTDs Teams nationwide and the voiceless rural poor affected by these NTDs, I thank everyone who has contributed to the review and update of the NTDs National Multi-Year Plan of Action, 2015 - 2020.

Dr Bridget Okoeguale

Director, Public Health Federal Ministry of Health, Nigeria April 2015

INTRODUCTION

The Neglected Tropical Diseases (NTDs) Programme Master plans are essential components for effective planning and implementation of sustainable NTD programmes. The Plan provides programme goals and objectives, as well as a six - year detailed strategic plan based on extensive situation analyses and addresses all components of the NTD programmes considered relevant to Nigeria. It enhances synergies among various NTD initiatives such as Guinea Worm Eradication (GWE) and Lymphatic Filariasis Elimination (LFE); provides the basis for integrated or linked NTD project plans and includes costing and financing requirements for effective NTD programme implementation and performance.

A tool developed by the World Health Organization (WHO) and currently driven by Research Triangle Initiatives Institution (RTI/Envision), TIPAC (Tool for Integrated Planning and Costing) is used for costing as the Master Plan provides a platform for integrated planning and costing and for resource mobilization for the NTD programme. It also enhances partner coordination and alignment with national priorities. The NTD Master Plan includes scenarios and strategies for financial sustainability and management that are closely associated with the health sector budgeting and planning cycles in Nigeria. This promotes strong linkages with other non - health sectors and disease control programmes in the country.

The following will be brought into perspective in the implementation of this Master Plan:

- Reflection of lessons learnt and how they affect the new approach
- Strategies are comprehensive, and linked to national priorities, targets and goals to cover all NTDs; preventive chemotherapy and case-management NTDs
- Planning based on national strategic priorities rather than a disease or an initiative is fostered.
- Activities with other health interventions and within the NTD programme to solve shared problems integrated and consolidated
- Costs financing of the NTD Programme in order to ensure financial sustainability, and links the NTD programme to health sector planning and financing mechanisms;
- The Master Plan provides a strong base for the country's annual NTD work plans.
- Implementation of the Plan promotes partnership and collaboration.

The national NTD Master Plan forms the basis for harmonized implementation and performance monitoring of all NTD interventions in the country. The Plan aims to provide all partners and stakeholders working on NTDs in Nigeria with a harmonized tool that will facilitate integration, partnership and collaboration and therefore effectively manage available resources while reducing wastage. The Plan will also facilitate the achievement of the 2020 NTDs elimination targets and goals as defined in WHA resolution 66.12 and the Regional Committee Resolution. It is guided by the following strategic priorities:

- to scale up access to NTD-related interventions
- to enhance planning for results, resource mobilization and financial sustainability of national NTD programmes;
- to strengthen advocacy, coordination and national ownership;
- to enhance monitoring, evaluation, surveillance and research.

Progress in implementation of planned activities as well as the programme performance and output will be monitored regularly and evaluated at appropriate intervals. The strategic plan will be the framework for partner coordination, harmonization and alignment. The content is expected to enhance commitment and accountability, transparency, evidence based and verifiable plans of all stakeholders to enhance effective and sustainable resource mobilization.

Stakeholders will regularly review progress and lessons learnt from previously implemented and ongoing activities, based on which the national Plan may be reviewed and updated as required in order to meet the 2020 goals. Impact assessments where needed may be conducted during the course of events

The preparation and updating of this NTD Master Plan is part of a process that includes analysis, development of the NTD programme plan, approval and scaling up of the national NTD Strategic and Operations Plans. The preparation of the original Master Plan comprised the following steps which included regular reviews and consultations with the National NTDs Steering Committee, partners and stakeholders in country and outside, as well as consideration of outcomes of various monitoring and evaluation activities.

The PHASE activities are emphasized in this revised version of the Plan and adequately described and covered in the Plan. These are as follows:

P - Preventive chemotherapy

H - Health Education

A - Access to clean water

S - Sanitation Improvement

E - Environmental manipulation

This Master plan comprises three main components:

- Situation analysis;
- The NTD strategic agenda and
- The Operational Framework.

The situation analysis cover the NTDs, the health system and the external profile. The NTDs strategic agenda covers the mission, vision, strategic goals, programme objectives and focus, strategic milestones, priorities and objectives. The operational framework covers the NTDs multi year budget for strategic activities and sub activities while addressing the strategic priorities and objectives. The States Plans were pooled and incorporated in the revised national Plan.

EXECUTIVE SUMMARY

Nigeria is a sub-saharan country located on Latitude 8 E and Longitude 10 N making it a tropical country. It spans a land mass of 923,768sq km that stretches across the northern Sahelian climate through derived Savannah to the Mangrove swamp forest in the southern limit where it is bound by the Atlantic Ocean. It is further bound by three countries namely: Cameroon in the east, Benin in the west and in the north by Niger. The climate varies from arid in the north to tropical in the middle belt while the landscape is lowlands in the south merging into the central hills and plateau mingled with mountains in the southeast and plains in the north.

Nigeria is made up of six geo-political zones comprising 36 States, a Federal Capital Territory (Abuja), and 774 Local Government Areas (LGAs). The country operates a Federal system of government with the Executive, Judiciary and a bicameral Legislative arm (the Senate and House of Representatives). The Federal Government of Nigeria (FGN) is headed by an elected President. Each federating unit (State) has three arms namely: Executive, Judiciary and Legislative. The State Government is headed by an elected Governor. Each LGA is governed by an elected Chairman and a Legislative Council. The Federal structure as outlined in the Nigerian Constitution provides for some level of administrative as well as financial autonomy for each State in the federation.

Nigeria is a country with many ethnic groups that confers on it the diversity of its cultural settings. There are about 350 ethnic groups, the predominant ones being the Hausa in the North, the Yoruba in the South West and the Ibo in the South East. There are three main languages, Hausa, Igbo and Yoruba and most communities have settlement pattern characterized by nucleated villages with satellite hamlets and dispersed settlements with generally large family compounds of many related families. In all the regions, an average community size is approximately 2,500-12,000 persons with approximately 30-50 percent of the population living in hamlet-sized settlements.

The health care delivery system in Nigeria consists of both orthodox and traditional health care delivery systems. Both systems operate side by side but with minimal collaboration. The goal of the national health policy is to bring about a comprehensive health care system based on PHC that is promotive, protective, preventive, restorative and rehabilitative to every citizen of the country within the available resources so that individuals and communities are assured of productivity, social well being and enjoyment of living. The Federal Ministry of Health prioritized the NTDs and included them among the forty (40) communicable and non-communicable diseases and conditions for Integrated Disease Surveillance and Response (IDSR).

Currently, the Federal Ministry of Health is addressing the following NTDs based on outcomes of mapping surveys, case searches or high-suspicion index: Preventive Chemotherapy NTDs (Lymphatic Filariasis, Onchocerciasis, Schistosomiaisis, Soil Transmitted Helminths, and Trachoma) and Case-Management NTDs (Leprosy, Buruli Ulcer, HAT, GWD, Lymphoedema, Trichiasis, Rabies, Leishmaniasis, Yaws, Dengue and Mycetoma). The PC-NTDs pose a huge disease burden on the population. About 50 million persons are at risk for Onchocerciasis while over 114 million Nigerians are at risk of lymphatic filariasis. 43 million and 35 million persons need treatments for schistosomiasis and for STH respectively. Nearly 20 million persons are at risk for trachoma.

The strategic goal of the NTD Programme is to reduce morbidity, disability and mortality via the control, elimination and eradication of targeted NTDs and contribute to poverty alleviation, increased productivity and better quality of life of the affected people in Nigeria. Its focus is to progressively reduce morbidity, disability and mortality due to NTDs using integrated and cost-effective approaches with the view to eliminating NTDs in Nigeria by the year 2020. The Programme's Strategic Priorities are:

- Strengthen government ownership, advocacy, coordination and partnerships.
- Enhance planning for results, resource mobilization and financial sustainability of national NTD programmes for NTD management, control and elimination..
- Scale-up access to interventions, treatment and system capacity building.
- Enhance NTD monitoring and evaluation, surveillance and operational research

The operational framework component of this NTD master plan describes how Nigeria will in practice implement the planned activities. It explains what the country's capacity needs are, how resources will be mobilized, how potential risks will be addressed, the scale-up strategy, verification and assessment of disease elimination and how the sustainability of the project achievements will be ensured. Mass drug

administration, case management and transmission control are the main strategies that will be used to achieve the stated goals and objectives in the control of NTDs in Nigeria.

The major activities that have been planned include procurement of medicines, conduct of mapping surveys, capacity building of personnel at various levels, conduct of MDA, surveillance, integrated vector management, and advocacy sensitization and resource mobilization campaigns. Others include development of structures in the non-CDI States, development of tools and guidelines for NTD implementation, programme review meetings, supervision, monitoring, impact assessment, establishment of an integrated data management system, as well as the strengthening of NTD Focal Points at Zonal, State and LGA Levels.

The total cost for the implementation of this six-year plan, covering both national and State level activities, is forty-one billion, four hundred and eighty million, eighty-six thousand, six hundred and eighty-nine Naira (N 41,480,086,689) with Government and other partners contributing.

PART ONE: SITUATION ANALYSIS

1.1 COUNTRY PROFILE

Nigeria is a sub-saharan country located on Latitude 8 E and Longitude 10 N making it a tropical country. It spans a land mass of 923,768sq km that stretches across the northern Sahelian climate through derived Savannah to the Mangrove swamp forest in the southern limit where it is bound by the Atlantic Ocean. It is further bound by three countries namely: Cameroon in the east, Benin in the west and in the north by Niger. On its North-eastern extremity is the Lake Chad that is central to Niger, Cameroun and Nigeria. The climate varies from arid in the north to tropical in the middle belt while the landscape is lowlands in the south merging into the central hills and plateau mingled with mountains in the southeast and plains in the north. The population of the country (over 170 million) easily makes it the most populous country in the African continent bringing along with it the challenges of underdevelopment and the attendant large burden of socio-economic challenges and burden of diseases including high maternal and child morbidity and mortality.

1.1.1 Administrative structure, demography and community structure

Political and Administrative structure of the country

Nigeria is made up of six geo-political zones comprising 36 States, a Federal Capital Territory (Abuja), and 774 Local Government Areas (LGAs). The country operates a Federal system of government with the Executive, Judiciary and a bicameral Legislative arm (the Senate and House of Representatives). The Federal Government of Nigeria (FGN) is headed by an elected President. Each federating unit (State) has three arms namely: Executive, Judiciary and Legislative. The State Government is headed by an elected Governor. Each LGA is governed by an elected Chairman and a Legislative Council. The Federal structure as outlined in the Nigerian Constitution provides for some level of administrative as well as financial autonomy for each State in the federation. Most of the country's revenue is centrally generated and shared among the three tiers of government on an agreed and Constitutional revenue allocation formula. In addition, States and LGAs are autonomous and each generates independent, internal revenues. Each tier of government prepares its own annual plan and budget. Figure 1 below shows the States of the Federation comprised of varied number of LGAs which are the NTD implementation Units



Figure 1: Nigeria Map showing States comprised of LGAs as Implementation Unit

Census pattern and data

In 2006 Nigeria's population was 140,431,790 (NPC, 2006) with a projected population of over 170 million in 2014 based on a 2.5% growth rate. The male: female ratio is 1:1. About 55% of the population resides in the rural areas (NDHS 2008). The population distribution is as follows: 0-6months 4%, under 5 years is 20%, under 15 years is 47.6% and 15 years and above is 29.4%. The rural: urban population is at ratio of 45:55. The country has nearly 36,000 registered health facilities.

Social organisations in communities and settlement patterns

Nigeria is a country with many ethnic groups that confers on it the diversity of its cultural settings. There are about 350 ethnic groups, the predominant ones being the Hausa in the North, the Yoruba in the South West and the Ibo in the South East. There are three main languages, Hausa, Igbo and Yoruba and most communities have settlement pattern characterized by nucleated villages with satellite hamlets and dispersed settlements with generally large family compounds of many related families.

In all the regions, an average community size is approximately 2,500-12,000 persons with approximately 30-50 percent of the population living in hamlet-sized settlements. Majority of the population of NTD-endemic communities depend on subsistent agriculture, handicraft including mat and basket weaving, pottery, blacksmithing and house building/repairs. However, during the months of reduced agricultural activities, many young men in most communities migrate to the towns and cities for dry season economic endeavors.

The traditional leadership structure in most parts of the north is hierarchical in nature with large areas being under the authority of a District Head who is responsible to the Emir. Under the District Head are Village Heads, and beneath them are Ward Heads who relate directly with heads of households in the communities. In the southern parts of Nigeria on the other hand, villages are run by Councils of respected Elders of the locality. Most communities have Village Development Committees (VDCs) and other types of self-help groups, such as town unions, farmers associations, women societies, traders' associations, vigilante groups and other occupational groups. The community-level NTD programme keys into some of these groups for social mobilization and community monitoring.

Communication channels are many and varied, some being the traditional methods of communication down to the households. Town announcers and musicians are mainly used to communicate information to the people on most issues. The radio is also a very wide spread medium, using local languages. 85% of the populace can be reached using the Radio. Literacy in the local predominant languages is quite widespread, but English is poorly understood in many rural areas of most States especially in the north where enrolment into formal education is low.

Major activities in the communities are centered on key religious and cultural festivals. Major religions in Nigeria are Christianity, Islam and traditional religion. Some communities have festivals during the planting season at the beginning of the rains and/or at harvest time during October-December. Marriages and other festivals generally take place during the dry season, after the harvest. Implementation of NTDs programme activities will be deliberately done to avoid any conflict with the agricultural or festival schedules.

Most communities support development projects such as construction of health facilities and schools, maintenance of community roads, and maintenance and provision of water points. They also have a system for mobilizing the population, especially the youth, to actively participate in these activities. Access to most NTD-endemic parts of the States will be dependent on the use of 4-wheel drive vehicles and motorcycles during both rainy and dry seasons largely due to difficult and unpaved nature of the road networks which is sandy in the north and flood-prone and muddy in the southern parts.

As with other aspects of society, the roles of women are often governed by socio-cultural and ethnic characteristics. In the north, Islamic practices are common including less formal education for the women, early/teenage marriages and confinement to the household with minimal exceptions for social events. It is noteworthy that women play few roles in the leadership structure of these communities. In the south, women traditionally have economically important positions in inter-regional trade and farming as major income-generating sources with concomitant and significantly influential positions in traditional systems and local organizations.

Table 1: National Population Data, Schools and Health Facilities at Distric Level

States	Numbe r of village s or	Total Population	Under 5 years old children	Children 5- 14 years old	Number of primary schools	Number of health facilities		
	comm unities *					Refer al	Health center s	Total
Abia	1,284	3,539,276	707,855	990,997	958	25	664	689
Adamawa	9721	3,956,524	791,305	1,107,827	1,668	32	600	632
Akwaibo m	2741	4,895,803	979,161	1,370,825	1,318	20	368	388
Anambra	1238	5,222,785	1,044,557	1,462,380	1,260	12	505	517
Bauchi	14722	5,840,161	1,168,032	1,635,245	1,908	25	923	948
Bayelsa	1454	2,127,261	425,452	595,633	559	13	163	176
Benue	2,442	5,269,258	1,053,852	1,475,392	2,713	25	1,217	1,242
Borno	12919	5,184,271	1,036,854	1,451,596	1,476	55	39	94
Cross River	1098	3,607,923	721,585	1,010,218	1,043	15	643	658
Delta	1,455	5,118,329	1,023,666	1,433,132	1,509	32	395	427
Ebonyi	2818	2,714,405	542,881	760,033	957	3	500	503
Edo	1701	4,019,256	803,851	1,125,392	1,263	441	1,767	2,208
Ekiti	422	2,976,814	595,363	833,508	878	22	274	296
Enugu	4292	4,067,919	813,584	1,139,017	1,159	8	456	464
Fct	559	1,754,903	350,981	491,373	435	23	704	727
Gombe	1024	2,939,672	587,934	823,108	1,314	494	473	967
lmo	3194	4,914,150	982,830	1,375,962	1,466	55	852	907
Jigawa	10,619	5,430,961	1,086,192	1,520,669	1,683	641	641	1,282
Kaduna	6242	7,576,305	1,515,261	2,121,365	3,409	59	1,623	1,682
Kano	6565	11,718,933	2,343,787	3,281,301	3,450	39	1,103	1,142
Katsina	10870	7,234,136	1,446,827	2,025,558	2,025	21	1,406	1,427
Kebbi	4736	4,044,603	808,921	1,132,489	1,421	33	708	741
Kogi	2544	4,094,381	818,876	1,146,427	2,007	61	790	851
Kwara	1,375	2,961,165	592,233	829,126	1,521	21	546	567
Lagos	1208	11,256,664	2,251,333	3,151,866	2,158	29	1,689	1,718
Nassaraw a	1052	2,326,975	465,395	651,553	1,276	15	708	723
Niger	5,326	4,933,320	986,664	1,381,330	2,805	20	1,769	1,789
Ogun	8176	4,655,884	931,177	1,303,648	1,873	44	475	519

Ondo	1918	4,297,367	859,473	1,203,263	1,650	154	461	615
Osun	1642	4,275,526	855,105	1,197,147	1,686	48	1,056	1,104
Oyo	8,831	6,983,128	1,396,626	1,955,276	2,618	35	1,527	1,562
Plateau	2,577	3,969,776	793,955	1,111,537	1,837	16	1,366	1,382
Rivers	2455	6,475,854	1,295,171	1,813,239	1,080	49	363	412
Sokoto	6,463	4,617,050	923,410	1,292,774	2,118	22	727	749
Taraba	6543	2,848,011	569,602	797,443	1,679	18	1,004	1,022
Yobe	8451	2,899,349	579,870	811,818	950	18	499	517
Zamfara	3430	4,071,101	814,220	1,139,908	1,058	1,018	3,150	4,168
Total	164,107	174,819,199	34,963,840	48,949,376	60,188	3,661	32,154	35,815

Source: *National Population Commission (Population Census 2006), †States' NTD Strategic Plans

Close to 3 million children aged 6-14 years had never attended any school. This represents 8.1 per cent of population of children in that age group. An additional one million children (3.2%) of this same age group are dropping out of school. The adult literacy rates for males are higher than those of females (NBS, 2010). The implication of these figures on the elimination of NTDs is that schistosomiasis interventions which target school-age children will not be reached if treatments are conducted only in schools. However, in the northern parts of the country where out of school children attend *islammiya* classes, distribution of medicines will be undertaken using the *islammiya* teachers. Similarly, the number of females that dropped out of school, perhaps for marriage, is higher than males. There is a correlation between education and good health-seeking behavior. An educated mother can take better care of the health-needs of her familys ince she would be the first to know if a child is sick.

1.1.2 Geographical Characteristics

Nigeria has a 2014 projected population of over 170million based on a 2.5% population growth. It lies on the West Coast of Africa between latitude 4° and 14° N and longitude 5° and 14° E. It occupies a land mass of approximately 923,768 square kilometers sharing international borders with the Republics of Niger and Chad to the North, Cameroon to the East, Benin to the West and the Atlantic Ocean to the south (See Figure 2). Nigeria is the most populous country in Africa. The Federal Capital Territory is centrally located in Abuja where the national seat of government is domiciled.

There are two main seasons, rainy season from March to October and dry season from November to February. There are wide climatic variations in the different regions of the country. In the coastal areas, the seasons are not sharply defined and diurnal temperatures rarely exceed 32°C but humidity is very high thereby making nights hot and discomforting . Inland, there are two distinct seasons: a wet season from April to October, with generally lower temperatures, and a dry season from November to March, with midday temperatures that surpass 38°C but relatively cool nights, dropping as low as 12°C. The Jos and Mabilla plateaus, however, have a temperate climate.

Average rainfall along the coast varies from about 180cm in the west to about 430cm in certain parts of the east. Inland, it decreases to around 130cm over most of central Nigeria with a mere 50cm in the extreme north. Two principal wind currents affect Nigeria. The northeast wind brings with it the harmattan which is hot and dry and carries a reddish dust from the desert causing high temperatures during the day but cool at nights. The southwest wind brings cloudy and rainy weather. A greater part of the country consists of a low plateau intersected by two main rivers, the Niger and Benue. Along the coast is a belt of mangrove forests and the vegetation gradually thins into the Sahel savannah in the far north corresponding to average rainfall that ranges in the respective regions. Beyond the coast, lowlands follow the valleys of the Niger and Benue; otherwise the land gives way to a broad, hilly, forest belt that gradually rises to the rocky terrain of Jos and Bauchi plateaus. These plateaus are in the region of savannah which stretches to the semi-desert Sahel zone in the extreme north. In the east is the Adamawa plateau, which borders Cameroon and in which is Nigeria's highest point, Dimlang (Vogel Peak) that is 2,042m above sea level.

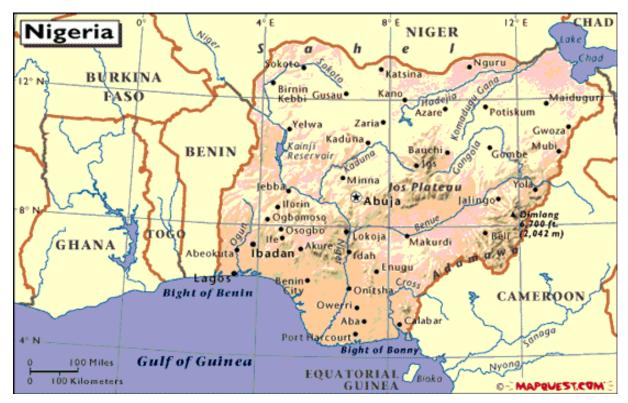


Figure 2: Geographical Map of Nigeria -Source: Map of Nigeria vegetation.

Climate change, global warming caused by the greenhouse effect, and the resulting increase in global temperatures, are possibly causing tropical diseases and vectors to spread to higher altitudes in mountainous regions, and to higher latitudes that were previously spared. In the context of NTDs, this is significant because the physiological activity of both vector and parasite are sensitive to climatic changes (Patz, 2000; McMichael, 2006). For example, dengue and lymphatic filariasis are transmitted by mosquitoes, which require standing water and a warm ambient temperature to breed. Global warming will be accompanied by alterations in the hydrologic cycle (Patz,2000; Zhou X *et al,* 2008), which will impact on rainfall and water availability. Similarly, *Onchocerca volvulus* is transmitted by the black fly, which breeds in fast flowing water bodies. Peak biting density is observed during the wet season (Patz, 2000), indicating a possible increase in the density of transmission of certain NTDs during extreme rainfall. Conversely, there is evidence to suggest that climate change may actually reduce transmission of NTDs in some regions. Heavy rainfall can reduce mosquito populations by flushing larvae from their habitat (McMichael, 2006).

Ecological modifications have been recognized as major threats to the emergence and re-emergence of infectious diseases (Patz, 2000, McMichael, 2004), because they facilitate the breeding of vectors and transmission of parasites. A study by Brou (2008) conducted in Côte d'Ivoire noted that the areas within a few kilometres of hydro-agricultural dams and irrigated rice fields contained the country's highest prevalence of Buruli ulcer. Assuming that confounding factors have little part to play, the continuing development of hydrological systems to advance agriculture may bring about an increase in Buruli ulcer as well as schistosomiasis prevalence, if control measures are not put in place. Schistosomiasis transmission is usually seasonal primarily due to the variation in temperature and irrigation cycle. Transmission can take place in large lakes, rivers, ponds and streams, and these are abundant in Nigeria. Moreover, manmade water bodies (dams, irrigation schemes and canals) abound in Nigeria to service the agricultural sector which increase predisposition to schistosomiasis. Deforestation is carried out for a variety of reasons such as road-building, human re-settlement and farming. Road-building enables non-immune populations, including loggers, construction workers and tourists, to come into contact with indigenous parasites against which they have no immunity, thereby becoming a reservoir for NTDS and facilitating their transmission.

The world population is projected to increase from the present figure of 6.8 billion to beyond 9 billion by 2050. This threatens the control of NTDs because it creates conditions which are conducive to

transmission of infectious disease (United Nations, 2008), as well as increasing the number of people at risk of contracting NTDs. Fertility rates remain highest in poor rural areas of developing countries (United Nations, 2007) which already carry the bulk of the disease burden attributable to NTDs, therefore the impact of population growth will be amplified here. This impact is mediated through a number of factors. For example, developing countries whose health systems are already stretched beyond capacity will be unable to scale up efforts to prevent and treat diseases. Population growth is an important driving force behind migration and outbreaks of civil conflict, which, themselves exacerbate the burden of NTDs (United Nations, 2007).

The urban centres in Nigeria are growing very fast. Abuja, the Federal Capital city, and some of the State capitals have experienced phenomenal growth as a result of migration. Rapid urban growth have resulted in problems of urban congestion or overcrowding, poor housing, poor environmental sanitation, unemployment, crimes and other social vices. Urbanization, secondary to population growth, may increase the transmission of NTDs because of cross-country spread of parasites and the favourable conditions for transmission which ensue in cities. A projected rise in urbanization from 45% in 1995 to 61% by 2030 (McMichael, 2006), threatens to increase the burden of NTDs, in particular because much of this will occur in developing countries like Nigeria where the populations of urban slums will swell disproportionately. Some NTDs like dengue are now emerging/re-emerging as diseases of public health importance in the country and will add to the burden of the existing NTDs. Dense habitation and pools of stagnant water (in car tyres and disused containers) provide additional opportunities for some vectors such as mosquitoes to breed and bite. Similarly, poor hygiene and overcrowding are conducive to the transmission of Chlamydia trachomatis (trachoma), a leading cause of blindness throughout the developing world (Wu P-C et al, 2009). Urbanization is closely and positively correlated to HIV prevalence (United Nations, 2007), thereby facilitating the spread of NTDs by increasing the immunocompromised population (WHO, 2010). Lastly, urban growth diverts public spending and resources away from rural areas (United Nations, 2007) therefore those suffering from NTDs who remain outside the cities are denied the healthcare they require to manage their condition.

1.1.3 Socio-Economic Status and Indicators

The petroleum sector is the main stay of the Nigeria economy being the 6th largest exporter of crude oil in the world, and contributes lower than 10.76% to the annual GDP (NBS, 2014), 75% to government revenue and accounting for virtually all foreign exchange earnings. Recently, the country has begun to exploit the vast deposit of Liquefied Natural Gas. The West African gas pipeline, at an estimated cost of \$260m (US), is planned which will supply natural gas from the Excarvos Field to Togo, Benin and Ghana. Other sources of income include agriculture, solid minerals and recently, tourism. Agriculture contributes about 30.9% of the GDP (CIA World Factbook, 2014). The cash crops include cocoa, rubber, coffee, cotton and palm kernels. The food crops include cassava, maize, sorghum, yam, millet, rice and wheat. Nigeria is blessed with arable land, although land cultivation is still mainly in the traditional methods while mechanized is gradually being introduced. Nigeria is also endowed with diverse mineral resources such as tin, coal, gold, lead, columbite, and iron among others. Despite all these Nigeria is ranked the 140th poorest country out of 184 surveyed countries (IMF, 2013) as it is yet to harness all available resources to create wealth and improve the socio-economic status of its citizenry. Over 70% of Nigerians live below the poverty line, particularly women and children in the rural areas, without access to quality and affordable health services and other basic social services. Nigeria is ranked 152 out of 187 countries in the 2014 UNDP Human Development Index. The GDP Per Capita (2013 PPP) is \$2,800 (CIA World Factbook, 2014) with an HDI of 0.504 compared with the global HDI of 0.624.

The socio-economic burden of the endemic NTDs in Nigeria will aggravate the current situation if not managed in an integrated manner. This is crucial considering that NTDs, an extremely diverse group of parasitic, viral and bacterial infections are prevalent in conditions of extreme poverty with the majority of sufferers poor and voiceless. Table 2 below shows the socio-economic indices for the country.

Table 2: Health and Socio-economic Indicators for Nigeria

Health Indicator	National
*Total fertility rate (children per woman)	5.5
GDP per capita (current US\$)	2,800 (2013 PPP US\$)
Life expectancy at birth, total (years)	54
Use of modern contraception (married women)	10%
*Infant Mortality Rate (per 1,000 live births)	69
Neonatal Mortality Rate (per 1000 live births)	37
*Under Five Mortality Rate (per 1,000 live births)	128
*Maternal Mortality Ratio (per 100,000 live births)	560
Children fully immunized	25%
Population with access to safe water	64%
% stunted (Under 5)	36%
Population with access to sanitation	28%
Government Expenditure on Health (2011)	6.7%of total budget
Health Budget as % of GDP (2007)	4.78%
% of population below poverty line	70%
Adult Literacy rate (Both sexes) (% Aged 15 and	51%
above)	F0 00/
Access to potable water	58.9%
Prevalence of HIV, total (% of population ages 15-49)	4.6%
Female Literacy Rate (2007)	58%

Sources: IMMCH Strategic Document 2007, *NDHS 2013, World Development Indicators, MDG Report 2010, UNGASS Country Report 2008,, World Health statistics 2014

1.1.4 Transport and communication

The main transport system in Nigeria is road transportation. Others include air transportation where there are airports (mainly in the State capitals), sea transportation in the riverine areas and less commonly, rail. There are several kilometers of paved roads in Nigeria. The broken rail system has undergone substantial rehabilitation with improved services in some parts of the country. River Niger, the major river that traverses the Northwest, Central part of the country to the Southern parts,is presently being dredged to improve transportation by water ways. NTD-endemic areas are widely distributed across the entire country and some of these areas are hard-to-reach because of the peculiar topography such as difficult terrains and creeks. Implementation of NTD activities is at the community level many of which are in the rural, hard-to-reach areas with narrow, unpaved roads and swamps sometimes. In some remote communities only foot paths exist and can only be accessed by motorcycles or bicycles. In the riverine areas, canoes and boats are used to travel to the communities. At present, most of the project vehicles are worn out and are in desperate need of replacement or simply not available for project implementation leading to added expense and tedious task of hiring vehicles for project implementation in order to ensure that communities do not go without regular treatment.

The introduction of Global System for Mobile communication (GSM) utilizing different service providers such as MTN, Glo, Etisalat, Airtel, Starcomms, Visafone, Multilinks, Zoom, etc has greatly improved communication in Nigeria in most communities. Also, mobile pay phones are widely available in the urban areas. However, there are challenges with their services occasioned by weak and inconsistent signals and reception especially in some rural areas. This has complemented the long-standing analogue telephone system that has been in the country in the last fifty years. The number of GSM subscribers in 2012 is 69.01 per 100 people, and internet users 28.4 per 100 people. The country is yet to achieve full network coverages for mobile telephone with an overall teledensity of 97.6 per 100 people in 2014. There are many public and private Television and Radio Stations and these can be accessed across the nation, especially the radio services. There are government-owned radio and television stations in all the States and the Federal Capital Territory. The accessibility of TV services is largely dependent on the supply of energy in the power sector which falls short of the overall national demand thereby causing periodic power outages and interruption of services. For some remote communities, TV and radio network coverages are minimal.

Postal services are always available across the country with improving service delivery while Courier services continue to be provided by both the public and private sectors. The existing transport and communication systems, in the few areas where they are readily available, are moving in the right

direction. With adequate planning and availability of funds, they can be relied upon for NTD programme implementation including disease surveillance. The NTD offices at all level need to be equipped with communication facilities.

1.2 HEALTH SYSTEM SITUATION ANALYSIS

1.2.1 Health System Goals and Priorities

The goal of the National health policy is to bring about a comprehensive health care system based on PHC that is promotive, protective, preventive, restorative and rehabilitative to every citizen of the country within the available resources so that individuals and communities are assured of productivity, social well being and enjoyment of living.

The Federal Ministry of Health prioritized the NTDs and included them among the forty (40) communicable and non-communicable diseases and conditions for Integrated Disease Surveillance and Response (IDSR). These diseases were selected on the basis of one or more of the following:

- > Causes of high morbidity and mortality in the country (for example, malaria, pneumonia, tuberculosis, and HIV/AIDS, SARI);
- Have epidemic potential (for example, CSM, measles, VHF and Cholera);
- > Surveillance required internationally (for example, plague, yellow fever, cholera, SARS, human influenza caused by a new subtype);
- ➤ Have available effective control and prevention interventions for addressing the public health problem they pose (e.g., Onchocerciasis, Schistosomiasis. Trypanosomiasis);
- > Can easily be identified using simple case definitions; (e.g., Dracunculiasis)
- > Diseases targeted for elimination and eradication (e.g., leprosy, polio and guinea worm)

Top Ten Killer Disease Conditions

The WHO Statistical Information System (WHO SIS, 2012) identified the following disease as the main causes of morbidity and mortality in Nigeria:

HIV/AIDS, Lower Respiratory Disease (Pneumonia, bronchitis), Malaria, Diabetes, Measles, Peri-natal Conditions, Tuberculosis, Cerebrovascular Diseases (including Stroke), Coronary Heart diseases, Lung Caners.

The process of the development of the initial version of the NTD Master Plan followed after the adoption of the National Policy on NTD by the National Council of Health which is the highest policy making organ for health in Nigeria. The preparation and subsequent updating of the Master Plan have been a collaborative effort of stakeholders including the NTD Programme Officers of the three tiers of government, Development Partners, NGDOs and the NTD Steering Committee. It is envisaged that this document will provide the template for adaptation and implementation at the lower levels with effective coordination by the National NTD office.

1.2.2 Analysis of the Overall Health system

The health care delivery system in Nigeria consists of both orthodox and traditional health care delivery systems. Both systems operate side by side but with minimal collaboration. Orthodox health care services are provided by both the private and public sectors. The public health service is organized into primary, secondary and tertiary levels. While the Constitution is silent on the roles of the different levels of government in health services provision, the National Health Policy and just recently, the Health Bill assign responsibilities for primary health care to local governments, secondary care to States and tertiary care to the federal level. The NPHCDA, a federal parastatal, is currently engaged in primary health care services development and provision as part of its mandate. It is responsible for coordination and leadership, while the LGAs are responsible for implementation of the health programmes.

In 2007, the FMOH estimated a total of 17,068 health facilities in Nigeria (Private 7,373, Religious 330, Community 249, Federal 151, State 1,385 and LGAs 7580). Of this total 85.8% are primary health care facilities, 14% secondary and 0.2% tertiary. The private sector owns 38% of these facilities and they provide 60% of health care in the country. Recent data indicates an increase in the number of health facilities to over 35,000 but the breakdown of this number was not seen. The federal-owned tertiary facilities provide specialist services which are mostly not available at the secondary and primary levels, with the teaching hospitals also providing training for health workers and research.

However, the health system in Nigeria is in a deplorable state with an overall health system performance ranking of 187th out of 191 member States by the World Health Organization (WHO). Primary Health Care (PHC) is the bedrock of the national health system but it is in a prostrate state. It will require political will, funding capacity, skilled workforce and essential drugs to deliver quality service.

i. Service Delivery:

The Nigerian health service delivery system is based on primary health care and includes among other things:

- Education concerning prevailing health problems and the methods of preventing and controlling them
- Promotion of food supply and proper nutrition
- Maternal and child care, including family planning
- Immunization against the major infectious diseases
- Prevention and control of locally endemic and epidemic diseases
- Provision of essential drugs and supplies.

There is a three-tier system of health care namely: Primary Health Care, Secondary Health Care, and Tertiary Health Care.

ii. Health Work Force:

Although Nigeria has one of the largest of human resources for health in Africa they are still inadequate to meet the country's needs both in number, motivation, skills, and distribution. The main challenge for Human Resource for Health (HRH) in Nigeria is the distribution in terms of quantity and mix of health care workers with a skewed distribution towards urban and southern populations. To address the imbalance in HRH provisioning and development a national HRH policy and strategic plan was developed. Specific focus is on building institutional capacities for HRH planning in order to cover issues of optimal distribution of the right quantity and mix of health care workers, performance management, continuing professional development, task shifting and an effective HR information system. Attention is also given to producing more community-focused health care workers and empowering communities to participate in health care delivery for sustainability.

There are 30,391 medical doctors and dentists, 7,581 Pharmacists as at 2011 and 2010 respectively, 128,918 registered Nurses, 90,489 registered midwives, 4,308 public health Nurses and 1,794 perioperative Nurses as at 2007 as well as 40,491 registered Community Health Officers as at 2009. These numbers translate to 1 doctor to 6,143 persons and 1 Nurse per 1,356 people, but they may not reflect the true current data on the health workforce strength due to factors such as brain drain (Nigeria Annual abstract of statistics, 2012).

With a large population of CDDs (over 120,000) already trained many communities in Nigeria are highly-experienced with participation in health care service delivery.

iii. Health Information

The FMOH has a Health Management Information System (HMIS) located in the Health Planning Department which collects, collates, analyses and interprets routine data from the health facilities across the country. There is a national policy on HMIS whose goal is to strengthen the National Health System such that it will be able to provide effective, efficient, quality, accessible and affordable health services that will improve the health status of Nigerians through the achievement of the health related MDGs. Health information from the health facilities are captured using HMIS tools and forwarded from the Local Government Areas through the State Ministries of Health to the Planning Department of the FMOH. The findings form the basis for policy development, review and strategic planning for health intervention. Already most of the NTDs in Nigeria are captured in the HMIS but these are facility-based data at all levels. There is need to update the HMIS forms to include all the NTDs.

Another major source of information on health is from the Integrated Disease Surveillance and Response System (IDSR) which has forty priority diseases including epidemic-prone diseases and some NTDs. Through this system information on these diseases are reported using the different IDSR forms. The Epidemiology Division of the Public Health Department of the Ministry is responsible for the IDSR activities and carries out surveillance on the 40 priority diseases of public health importance and provides weekly reports. The reporting channel also is from health facilities as in the HMIS. This is supplemented by surveys. However, information is often limited in scope and seldom includes data from the private sector. There is need to establish community surveillance.

iv. Medical Products

The National Agency for Food and Drug Administration and Control (NAFDAC) is the primary regulatory body in charge of control of drug quality and standards in Nigeria and is charged with the mandate to regulate and control quality standards for foods, medicines, cosmetics, medical devices, chemicals, detergents and packaged water imported, manufactured locally and distributed in Nigeria including those used for NTDs. The burden of these endemic NTDs resulting in situations of ill health provide the compelling need for medicines in order to modify the functioning of the body and restore it to normal. There is also a centralised procurement, supply storage, and distribution system in place for medical products in the country which ensure standardization.

v. Health Financing

Health Financing in Nigeria is from a variety of sources that include budgetary allocations from Government at all levels (Federal, States and Local), loans and grants, private sector contributions and out of pocket expenses. Federal government health expenditure was estimated to have grown three fold from N47.02billion in 2003 to N130.76billion in 2005, and 262 Billion in 2014 while the estimated expenditures for the same period by states grew from N48billion to N78.8billion and that of LGAs nearly doubled from N28.63 billion to N44.64billion.

Household out-of-pocket expenditure remains by far the largest source of health expenditure in Nigeria (about 69%) and in absolute terms, going by available data, increased from N489.79 billion in 2003 to N656.55 billion in 2005. The estimated health expenditure of private firms grew from N20.32 billion in 2003 to N29.67billion in 2005. The contribution from the development partners to health sector in Nigeria is estimated to have increased from N48.02billion in 2003 to N78.78 billion in 2005.

In terms of contribution from different levels of Government, the NHA 2003-05 estimates that the Federal Government contributes above a tenth of the total sum (12.1%), State Governments 7.6%, and LGAs 4.5%. The Household Out-Of-Pocket Expenditure (OOPE), by far remains the largest source contributing to over two thirds (68.6%) while Private Firms contribute (3.1%) and Development Partners (4.1%) as illustrated in Figures 4 and 5 below. This underscores the huge economic burden of health care expenditure on households, especially the poorer households who are mostly affected by the NTDs. The

responsibility to lessen this burden therefore rests with the Government playing a stewardship role to ensure provision of quality and affordable health services to Nigerians in tackling the scourge of the NTDs. For the year 2014, government allocation to the NTDs in the Budget Appropriation was a mere N120 million with less than a quarter being released.

The financing agents of health care in Nigeria, through whom funds are channelled to providers include public agents (Federal ministries and agencies, SMOHs, Hospital management boards, LGAs health departments), National Health Insurance for the formal sector and pilot community health insurance schemes, NGOs and Faith based organizations, private firms' medical units and direct expenditure by households. Their financing contribution to providers is as illustrated in Figure below.

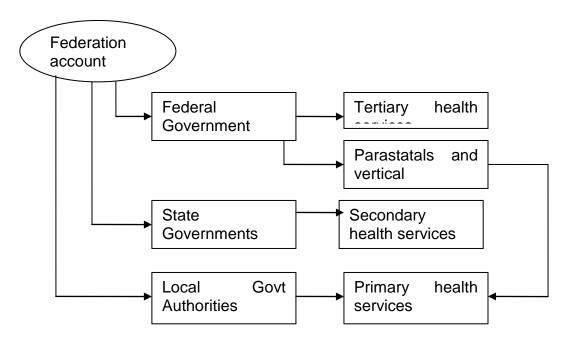


Figure 3: Flow of Health Resources

Fluctuating public funding, problems with management, political interference and poor coordination with State and local governments limit the effectiveness of federal Parastatals and programmes. Even when programmes are well supported they can contribute to fragmentation and duplication, with different programmes operating in the same LGA under different administrative and reporting arrangements-all, making different demands on the same health staff.

vi. Leadership and Governance

The Federal Ministry of Health, headed by the Minister, provides the leadership and direction for the implementation of the activities in the health sector. He is assisted by the Minister of State for Health. The Permanent Secretary is the accounting officer and provides the administrative leadership in the Ministry. The Ministry consists of various departments headed by Directors. The NTD Division is domiciled in the Department of Public Health and is saddled with the responsibility of implementing activities for the control, elimination and eradication of the NTDs (see the organogram of the Federal Ministry of Health below). There is a national policy on NTDs which provides the guiding principles for the development and implementation of programmes that will control/eradicate/eliminate these diseases. Its policy statement states that the Federal Ministry of Health will coordinate the control of Neglected Tropical diseases (NTDs) in collaboration with NGDOs, UN agencies, other relevant stakeholders and the private sector. The National Health Act (2014) provides policy directions for effective health leadership and governance. It addresses issues relating to all building blocks of the health system and gives guidelines for improving health service delivery at all levels.

At the national level there is an NTD division headed by a national coordinator that is in-charge of the day-to-day management of the NTD secretariat, and is assisted by the various programme-specific managers/coordinators. There is a technical committee, the NTD Steering Committee, which oversees programme implementation in the country. Relevant line ministries and government agencies are represented in the Steering Committee which provides the platform for collaboration of the Ministry of Health and other relevant government agencies for the implementation of NTD programme activities. There is also a national NTD task force made up of implementing partners that assists the NTD secretariat in the coordination of programme activities.

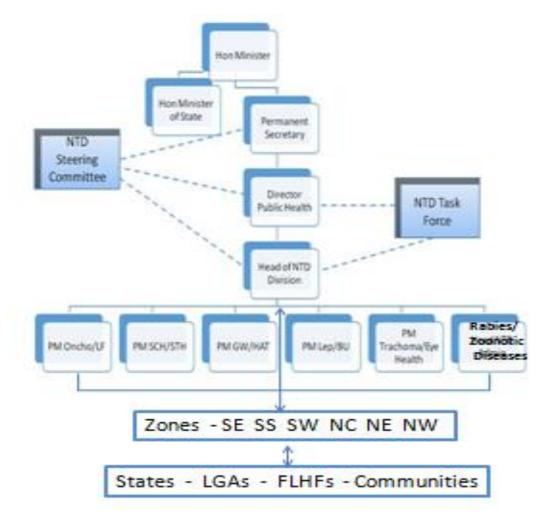


Figure 4: Organogram of the Neglected Tropical Diseases Programme

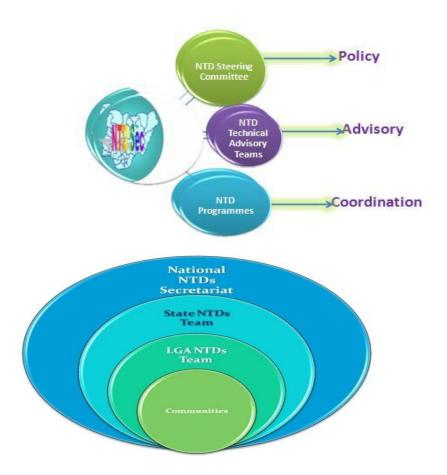


Figure 5: Coordination of the Neglected Tropical Diseases Programme

Primary Health Care: Provision of health care at this level is largely the responsibility of Local Governments with the support of State Ministries of Health and within the overall National Health Policy. Private medical practitioners also provide health care at this level. The local government areas are thus responsible for managing the bulk of Service Delivery Points (SDPs).

Secondary Health Care: This level of health care provides specialized services to patients referred from the primary health care level through out-patient and in-patient services of hospitals for general medical, surgical, pediatric patients and community health services. Secondary health care is available at the district, divisional and zonal levels of the States. Adequate supportive services such as laboratory, diagnostic, blood bank, rehabilitation and physiotherapy are also provided.

Tertiary Care: This level consists of highly specialized services provided by teaching hospitals and other specialist hospitals which provide care for specific diseases such as orthopedic, eye, psychiatric, maternity and pediatric cases. Care is taken to ensure an even distribution of these hospitals. Also, appropriate support services are incorporated into the development of these tertiary facilities to provide effective referral services. Similarly, selected centers are encouraged to develop special expertise in advantage modern technology to serve as a resource for evaluating and adapting these new developments in the context of local needs and opportunities.

To further the overall National Health Policy, governments of the Federation work closely with voluntary agencies, private practitioners and other non-governmental organizations to ensure that the services provided by these other agencies are in line with those of government.

1.3 NEGLECTED TROPICAL DISEASES SITUATION ANALYSIS

1.3.1 Epidemiology and Burden of Disease

The World Health Organization (WHO) has prioritized 17 neglected tropical diseases that result from four different causative pathogens:

- Protozoa (chagas disease, human african trypanosomiasis [sleeping sickness], Leishmaniases)
- ➤ Bacteria (<u>buruli ulcer</u>, <u>leprosy [hansen disease</u>], trachoma, yaws)
- Helminth (<u>cysticercosis/taeniasis</u>, <u>dracunculiasis</u> [<u>guinea-worm disease</u>], <u>echinococcosis</u>, <u>foodborne trematodiases</u>, lymphatic filariasis, onchocerciasis [river blindness), schistosomiasis, soil-transmitted helminthiases), and
- Virus (dengue and chikungunya, rabies)

Though not initially listed as one of the NTDs mycetoma, a chronic, progressively destructive morbid inflammatory disease usually of the foot, is believed to be a significant health problem especially in some countries located in the mycetoma belt. Except for chagas disease the other NTDs are known or suspected to be prevalent in Nigeria. However, infections from cysticercosis/taeniasis, echinococcosis, and foodborne trematodiases are believed not to be of significant public health concern.

Currently, the Federal Ministry of Health are addressing the following NTDs based on outcomes of mapping surveys, case searches or high-suspicion index:

- 1. <u>Preventive Chemotherapy NTDs</u>: Lymphatic Filariasis, Onchocerciasis, Schistosomiaisis, Soil Transmitted Helminths, and Trachoma.
- 2. <u>Case-Management NTDs</u>: Leprosy, Buruli Ulcer, HAT, GWD, Lymphoedema, Trichiasis, Rabies, Leishmaniasis, Yaws, Dengue and Mycetoma

1.3.1.1 Onchocerciasis

Onchocerciasis has been mapped and is prevalent in all States of Nigeria although endemcity is low in such States as Lagos, Sokoto, Bayelsa and Rivers. It is estimated that about 50 million persons in over 40,000 communities are at risk in Nigeria. Until recently, it was a major cause of blindness in many rural communities across the nation.

Prevalence of Onchocerciasis in Nigeria Katsina Katsina

LGA prevalence level for ONCHO

<10% onchocercal nodules not endemic above treatment threshold ≥ 10 <20% onchocercal nodules or $\geq 20\%$ <40% skin mf infection

≥20% onchocercal nodules or ≥40% skin mf infection

Figure 6: Onchocerciasis Prevalence Map

1.3.1.2 Lymphatic Filariasis

@NTDnigeria

Globally, Nigeria is ranked 3rd highest with LF disease burden. Over 114 million Nigerians are at risk of the disease. In 2003, the NLFEP started LF mapping in the country and so far 35 States and Federal Capital Territory (FCT) have completed mapping in all their LGAs using Immuno Chromatographic Test (ICT) cards. LF prevalence has been determined in 761 out of 774 LGAs of 36 States and FCT. Out of the mapped LGAs, 574 LGAs are endemic and 187 LGAs are non-endemic. As at 2013, 239 lymphodema and 290 hydrocele cases have been reported from mapping surveys carried out in the country.

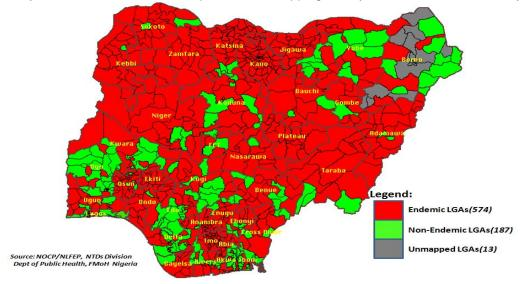


Figure 7: Lymphatic Filariasis endemicity map by LGA in Nigeria

1.3.1.3 **Loasis**

Loa loa is a filarial parasite transmitted by the vector *Chrysops* which is mainly found in the rain forest zones of West and Central Africa. Serious adverse events have been reported, sometimes fatal, in areas where there are high levels of microfilaremia and in which Ivermectin is being distributed for the control of Onchocerciasis. For the elimination of LF, ivemectin and albendazole medicines are used. The Mectizan

Drug Donor and WHO recommend that countries where LF and Onchocerciasis are co-endemic with loaisis should carry out survey to determine prevalence of L.loa before treatment scale up.

LF and onchocerciasis are endemic in Nigeria. The Rapid Assessment Procedures for Loa loa (RAPLOA) is the tool used for L.loa study in the country. As at 2014, L. loa prevalence has been known in 147 LGAs of 16 States. Out of this, 19 LGAs in 10 States have at least a community with history of eye worm >40%. RAPLOA will be carried out in the remaining 195 ivermectin naïve LGAs by 2015.

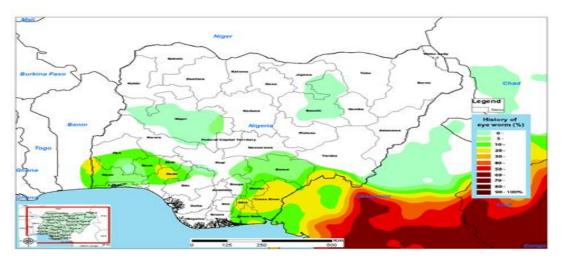


Figure 8: Estimated prevalence of eye worm history in Nigeria(Courtesy APOC)

1.3.1.4 Schistosomiasis

Schistosomiasis (or blood fluke infection) is caused by trematodes belonging to the genus *Schistosoma*. Three types of this worm cause human schistosomiasis, two of which occur in Nigeria. These are *Schistosoma*. *haematobium* which causes urinary Schistosomiasis and *Schistosoma mansoni* that causes intestinal Schistosomiasis.

In Nigeria Schistosomiasis is a disease of considerable and growing importance due to inadequate potable water and activities related to water resource development schemes for irrigation, fishing and hydroelectricity. Generally, the disease mainly affects the rural poor and the vulnerable age group. School children are the major victims of the disease. Schistosomiasis can cause diseases such as cancer of the bladder, anaemia, liver dysfunction etc. Nigeria has the highest burden of this disease in Africa. About 116 million out of the estimated 555 million Africans are at risk as at 2006 (WHO 2008).

Integrated epidemiological mapping has been conducted in a total of 724 LGAs in 32 States and Federal Capital Territory. The States are: Plateau (17 LGAs), Nassarawa (13 LGAs), Lagos (20 LGAS), Ekiti (16 LGAs), Ondo (18), Sokoto (23 LGAs), Niger (25 LGAs), Benue (23 LGAs), Anambra (21 LGAs), Ogun (20) Zamfara (14), Enugu (18 LGAs), Ebonyi (13 LGAs), Osun (31), Oyo (33), Imo (27), Abia (17), Edo (18), Delta (25), Cross River(18), Rivers(23), Bayelsa (8), Jigawa (27 LGAS), Akwalbom (31), Kaduna(23), Kebbi (21), Katsina (34), Kano (44), Kwara (16), Taraba (16), Gombe (11), Bauchi (20), Kogi (21) and Federal Capital Territory (6 LGAs). Currently Borno, Adamawa and Yobe (2 LGAs) States are the only States where Schistosomiasis has not been completely mapped, due to security challenges in the North east zone of the country. Provisional prevalence ranged from 0%- 84% in the LGAs mapped.

Prevalence of Schistosomiasis in Nigeria

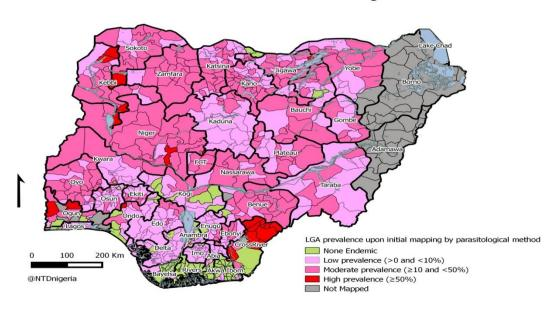


Figure 9: Schistosomiasis Prevalence Map

1.3.1.5 Soil Transmitted Helminthiasis

STH's are among the Neglected Tropical Diseases which are endemic in Nigeria and the country is among those with the highest burden of this disease in Africa. The causative agent of soil transmitted helminthiasis include any of the following worms; Ascaris lumbricoides, Trichuris trichiuria, Ancylostoma duodenale and Necator americanus. It affects mainly children- causing anemia, Vitamin A deficiency, malnutrition, loss of appetite, retarded growth, reduced ability to learn, etc in them.

Integrated mapping for Soil Transmitted Helminths has been conducted in 708 LGAs in 32 States. The States are: Plateau (17 LGAs), Nassarawa(13 LGAs), Lagos (20 LGAS), Ondo (18), Sokoto (23 LGAs), Niger (25 LGAs), Benue (23 LGAs), Anambra (21 LGAs), Ogun (20) Zamfara (14), Enugu (18 LGAs), Ebonyi (13 LGAs), Osun (31), Oyo (33), Imo (27), Abia (17),Edo (18), Delta (25), Cross River(18), Rivers(23), Bayelsa (8), Jigawa (27 LGAS), Akwalbom(31), Kaduna(23), Kebbi (21), Katsina (34), Kano (44), Kwara (16), Taraba (16), Gombe (11), Bauchi (20), Kogi (21) and Federal Capital Territory (6 LGAs). Currently Borno, Ekiti, Adamawa and Yobe (2 LGAs) States are the only States where STH has not been completely mapped, due to security challenges in the North east zone and political instability in Ekiti State. Prevalence ranged from 0%- 87% in the LGAs mapped.

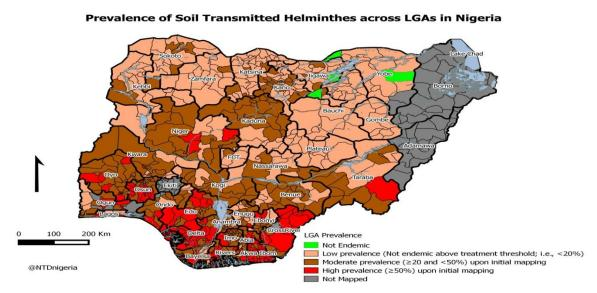


Figure 10: STH Prevalence Map

1.3.1.6 Human African Trypanosomiasis

In 1960 HAT cases were reported from several endemic foci across the country. As a result of interventions by the Nigeria Institute of Trypanosomiasis Research (NITR), the number of cases from these foci declined considerably. Between 1989 and 1996, 3,583 persons were examined in Abraka, HAT endemic focus of Delta state out of which 104 and 359 were sero-positive. Only 127 of these cases could be treated with 7 fatalities being recorded. In another study conducted with a total of 4,966 persons screened 10% were sero positive out of which 6% had the disease.

Recent studies in 2006 confirmed that HAT transmission is still active in the Abraka endemic focus and the same may well be the situation in many other parts of Nigeria. In 2011, 3 positive cases were recorded (2 in Delta and 1 in Niger states) More recently, HAT was found to occur in several LGAs in Delta and Niger States of Nigeria. Also some sero- positive were recorded in Edo which calls for a more robust screening. These results are an indication that HAT is still endemic in the country and there is an urgent need to determine the current level of endemicity throughout the country.

1.3.1.7 Dracunculiasis

Nigeria was among the top three endemic countries in the world at the time Guinea Worm Eradication Programme was launched in the country in 1988. The global campaign to eradicate GWD was enunciated within the framework of the United Nations International Drinking Water Supply and Sanitation Decade (1981 – 1990). It is in this context that Nigeria launched the Nigeria Guinea worm Eradication Programme (NIGEP).

Nigeria reported over 653,000 cases of Dracunculiasis (Guinea worm disease (GWD)) during the case search in 1988/1989. Nigeria entered the pre-certification phase and fulfilled WHO criteria for certification, followed with the inauguration of the National Certification Committee on Guinea worm Disease Eradication (NCC-GWDE) in May 2005. NIGEP is a partnership comprising principally of these institutions: The Carter Center (TCC), UNICEF, Yakubu Gowon Center (YGC), WHO. Although NIGEP target elimination dates have been inevitably shifted several times since the first target date of 1995, the concerted collaborative efforts of the NIGEP partnership at all levels has resulted in very significant reduction in cases and number of villages reporting cases in Nigeria in the 20 years of the programme up till 2012 as shown in Figure below. Peak GWD transmission season in the south is during the dry season

in November to transmission season in the north is June to October when stagnant ponds are formed from the rain water.

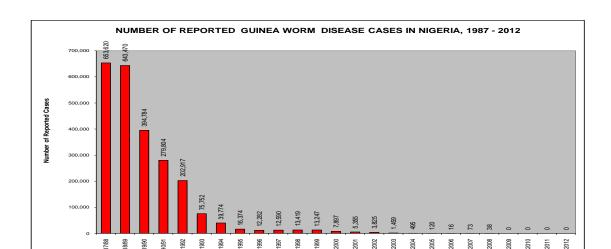


Figure 11: No of Reported Guinea Worm Diseases in Nigeria 1987-2012

1.3.1.8 **Trachoma**

Trachoma is one of the causes of avoidable blindness only next to cataract. Globally it is the leading infectious cause of blindness responsible for blindness in 1.2 million people worldwide. According to the findings of the Nigeria Blindness and Low Vision Survey (2005-2007) 4.2 % of blindness in Nigeria is due to trachoma. The disease is highly prevalent in the northern part of Nigerian which falls within the trachoma belt. It is found in the most vulnerable communities disproportionately affecting children and women. The repeated infection with trachoma, generally among children, leads to scarring of the tissue lining the underneath of the eyelid. This scarring causes the eyelid to eventually turn inward allowing the eyelashes to rub against and abrade the cornea of the eye. This painful condition called trichiasis (TT) can result in irreversible blindness. The backlog of un-operated trichiasis cases in Nigeria is estimated to be in excess of two hundred and thirteen thousand persons; these people are on the verge of blindness.

Trachoma also has a profound impact on the socioeconomic life of family members and communities being closely associated with poverty and low standard of living characterized by overcrowding, poor environmental and personal hygiene. These conditions are prevalent in most rural communities and urban slums in the developing countries.

Nigeria has nearly finished its entire epidemiologic mapping of all relevant Local Government Areas (LGAs) suspected to have trachoma. Of the 37 States, 22 states have been surveyed and 220 LGAs in 15 States with a population of 57,995,631 in the "trachoma belt" have been found to have trichiasis prevalence of public health significance. However, an estimated 8 million people living in in 123 trachoma endemic LGAs are in need of annual Mass Administration of antibiotics. The only remaining States left to be mapped due to insecurity are Adamawa and Borno. Mapping will be carried out in these two States (44 LGAs) once the security situation improves.

Latest data shows that there is an estimated backlog of 257,286 trichiasis cases with 213,201 patients requiring surgical intervention to meet the UIG for trichiasis.

Disease Distribution of Trachoma in Nigeria

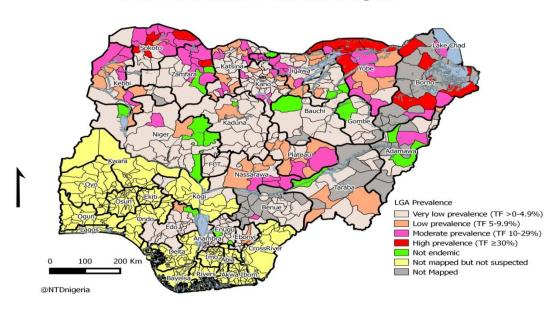


Figure 12: Trachoma Prevalence Map

1.3.1.9 **Leprosy**

Nigeria is still one of the leprosy endemic countries in the world.

The WHO elimination target of 1 case per 10,000 population has been achieved at the national level and in all Zones from a total of 111,788 patients recorded in 1989. With both prevalence rate and case detection rate below 0.5 per 10,000, Nigeria may well be described as low endemic for leprosy. Despite the fact that Nigeria has reached the elimination target the number of new cases reported yearly in the last five years continues to be high (more than 3,000 cases per year) and there still exists backlog of grade 2 disabilities. About 12% of new cases have grade two deformities, which indicate late patient presentation. The proportion of children with the disease is also high (9.4% in 2005) indicating ongoing transmission of the disease in the communities. It is pertinent to note that at some States are yet to attain the elimination target. In addition, substantial numbers of persons affected by leprosy require physical and socioeconomic rehabilitation. A total of 6,906 cases remained on the leprosy registers nationally at the end of 2008. Leprosy cases are reported from all states in the federation including FCT.

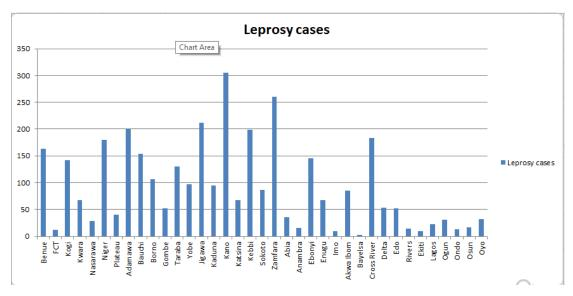


Figure 13: Chart of New Leprosy Cases in States (2013)

A total of 3385 cases were detected in 2013, 93% of them were classified the infectious MB cases and 34% were females. This gives a case detection rate of 0.20 per 10,000 population or 2 cases in every 100,000 Nigerians. The proportion of children among new cases detected is 9% nationally in 2013 (see figure 10). Despite improvement seen in case finding of leprosy cases over the years, many new cases already with visible deformities (WHO Grade 2 disabilities) continue to report for treatment. Compared to the target of 5%, the national grade 2 disability rate of 13% at the end of 2013 shows the disability rate of new cases is high and new case detection occurs relatively late.

1.3.1.10 **Buruli Ulcer**

Buruli ulcer (BU) is a chronic, indolent, necrotizing infectious disease of the skin caused by *Mycobacterium ulcerans*. Even though the disease is curable, it still disables, deforms, debilitates and stigmatizes due to late diagnosis and case management. The distribution of the disease is patchy often in relatively inaccessible areas especially aquatic environments. About 70% of those affected are children below 15 years of age. There is no sex or race preference. The exact mode of transmission is still unknown.

Buruli ulcer was first reported in Nigeria in 1967 by Gray, Kingama and Kok among the Tiv in Benue and Bambur in Adamawa States. The disease was also reported among Caucasians living on the campus of University of Ibadan who were swimming in artificial lake. Another set of 10-15 cases were reported yearly in TB and Leprosy Hospital, Ogoja in Cross River State. Prof. Onuigbo (1970 – 1990) reported 43 cases that came from Enugu in Enugu State and Afikpo in Ebonyi State. Many Nigerians from Ogun, Edo, Oyo and Cross River States have been treated in neighbouring countries. BU has been reported from the following States: Ogun, Akwa Ibom, Anambra, Cross River, Ebonyi, Benue, and Enugu.

Nigeria is a Buruli ulcer endemic country. It is located between two confirmed Buruli ulcer endemic countries (Benin and Cameroon). Located on the same latitude these countries share the same climatic and geographical features such as rivers and marshland. They also share the same rural economic activities as farming, mining and forestry. However, only few cases were reported in medical and scientific papers.

A 2006 assessment to confirm BU suspected cases in Ogun State indicated that of 37 suspected cases examined 9 active and 5 inactive cases were confirmed. Four of the 9 active cases were confirmed by PCR at Institute of Tropical Medicine, Antwerp, Belgium. Another assessment visit to Ogun State was carried out in January, 2009. Two communities were visited and a number of suspected cases were identified. Four cases were confirmed by PCR.

Although most cases of Buruli ulcer occur in poor rural communities, there is need to conduct mapping and strengthen BU data collection to aid effective planning and implementation of activities to control Buruli Ulcer in Nigeria. There is also need to establish Polymerase Chain Reaction (PCR) suites for in-country Buruli Ulcer confirmation.

1.3.1.11 **Rabies**

Rabies is a neglected zoonotic disease that is transmitted as a result of bites from rabid animals. It is widely distributed across the entire continent. However, the Americas and some western countries such as UK, Australia etc., are reported as being free of the disease. Infected wildlife species, including bats, can transmit rabies to humans, but the total number of such cases remains limited compared with the annual number of human deaths caused by dog-transmitted rabies.

By contrast, canine rabies predominates in most of the developing countries of Africa and Asia, where the greater burden of human rabies falls. More than 90% of cases of human rabies are transmitted by dogs; most deaths occur. Globally, rabies is the tenth leading cause of death due to infections in humans. More than 99% of all human deaths from rabies occur in the developing countries and almost half of those dying from rabies and requiring rabies immunoglobulins and human anti-rabies vaccine (H-ARV) are the target risk age group of children less than 15 years, animal handlers and veterinarians are mostly affected.

Though cases of rabies have been reported in various parts of Nigeria these have not been appropriately documented nor has the annual incidence been recorded.

1.3.1.12 **Leishmaniasis**

This disease is caused by any of a number of species of protozoa in the genus *Leishmania*. There are several major clinical types of this infection including cutaneous, diffuse cutaneous, muco-cutaneous and visceral leishmaniasis. In Nigeria the type that is common is cutaneous leishmaniasis (CL), with evidence of visceral leishmaniasis (VL) being available. CL, also known as oriental or tropical sore, occurs in various parts of the world, mainly in tropical and subtropical regions. In the African continent, CL due to *L. major,L tropica* and *L. aethiopica* is unevenly distributed from the northern to the southern areas of the continent.

A common estimate of the worldwide annual incidence is 600,000 newly reported clinical cases, an overall prevalence of 12 million cases and an estimated population at risk of about 350 million in 88 countries. There is probably an even greater difference between the number of cases actually occurring and the number usually reported due to factors such as discontinuous distribution of transmission sites, numerous cases that are undiagnosed, some misdiagnosed and the number of asymptomatic cases.

Five cases of cutaneous leishmaniasis were recorded in a pilot mapping for the disease conducted in Nasarawa State in 2014. In addition there are articles by researchers on cutaneous, diffuse cutaneous and visceral leishmaniasis. There is need to conduct mapping of the disease across the entire country to obtain baseline data on its burden and spread in the country

1.3.1.13 **Yaws**

Yaws is one of the chronic bacterial infections (endemic treponematoses) often affecting the skin and presenting skin lesions that are caused by treponemes. It is transmitted primarily through skin contact with an infected person. A single skin lesion develops at the point of entry of the bacterium after 2-4 weeks, and where this is not treated, multiple lesions appear all over the body. The disease occurs mainly in poor communities in warm, humid tropical regions of Africa, Asia, Latin America and Western Pacific. About 75% of those affected are children under 15 years.

1.3.1.14 **Mycetoma**

Mycetoma is a chronic, progressively destructive morbid inflammatory disease usually of the foot but which can affect any part of the body. Infection occurs when the causative organism enters the body through minor trauma or a penetrating injury, commonly thorn pricks. The disease affects mainly young adults especially those who walk barefooted and are manual workers. Mycetoma was first reported in the mid-19th century in the Indian town of Madura, and therefore was initially called Madura foot.

The disease commonly, occurs in developing countries among people of low socioeconomic status with manual workers such as agriculturalists, labourers and herdsmen being the worst affected. The World Health Organization has described mycetoma as a badly neglected disease without any accurate data on its incidence and prevalence. *Mycetoma* is characterized by a triad of painless subcutaneous mass, multiple sinuses and discharge containing grains. It usually spreads to involve the skin, deep structures and bone resulting in destruction, deformity and loss of function, which may be be fatal. Mycetoma commonly involves the extremities, back and gluteal region.

The causative organisms of *mycetoma* are distributed worldwide but are are found more within the 'mycetoma belt'. Though Nigeria is not stated to be within the 'mycetoma belt' that includes the Bolivarian Republic of Venezuela, Chad, Ethiopia, India, Mauritania, Mexico, Senegal, Somalia, Sudan and Yemen, it shares boundaries with Chad which is part of the belt. Therefore, there is need for accurate information on the incidence and distribution of mycetoma in the country.

1.3.1.15 **Dengue**

Dengue, a viral disease, is transmitted by the bite of a mosquito infected with one of the four dengue virus serotypes, and is not known to be transmitted directly from person-to-person. A febrile illness it affects infants, young children and adults with symptoms ranging from mild fever, to incapacitating high fever, with severe headache, pain behind the eyes, muscle and joint pain, and rash appearing 3-14 days after the infective bite. Documented as one of the most rapidly spreading mosquito-borne viral disease in the world with its incidence increasing 30-fold over the last 50 years, there are an estimated 50 million dengue infections annually in both urban to rural settings. There is currently no vaccine or any specific medicine to treat dengue.

Nigeria lies within the 'dengue' belt (see figure below), and Carey DE et al (1971) first reported the isolation of DEN-1, -2 and -3 from samples taken from humans in Nigeria in the 1960s.

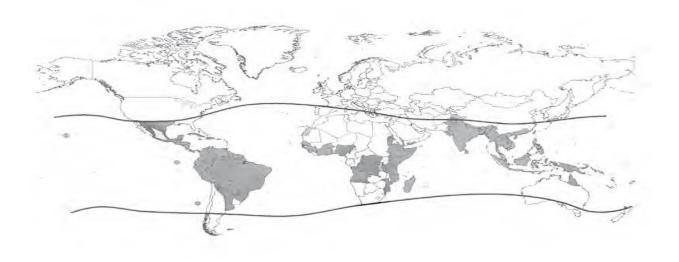


Figure 14: Countries/areas at risk of dengue transmission, 2008

Co-endemicity of Neglected Tropical Diseases in Nigeria

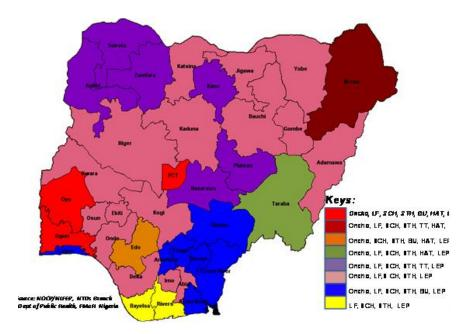
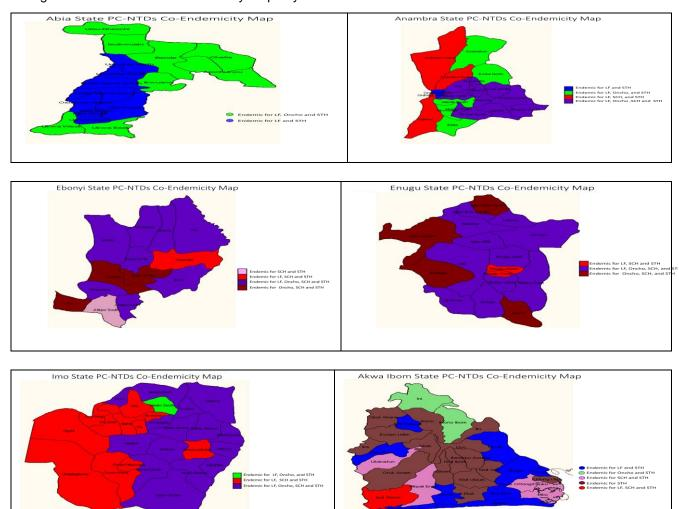

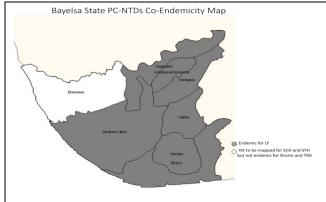


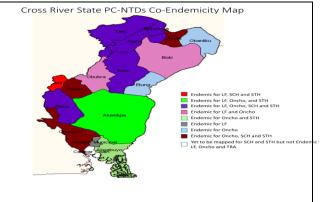
Figure 15: NTDs Co endemicity Map - Nigeria

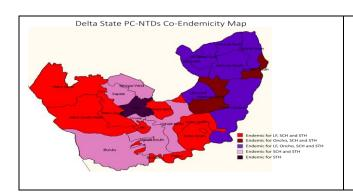
Figures 16: PC-NTDs Co-endemicity Maps by State

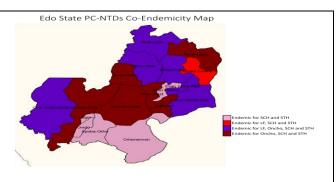


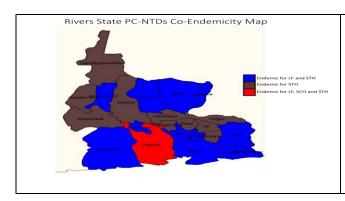


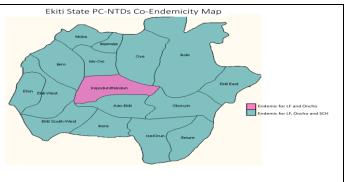


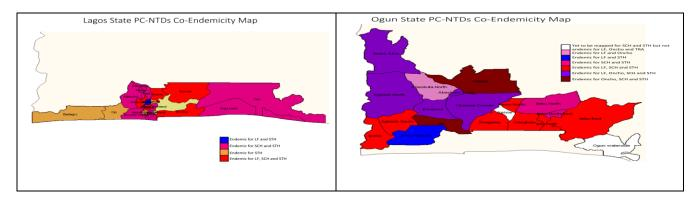


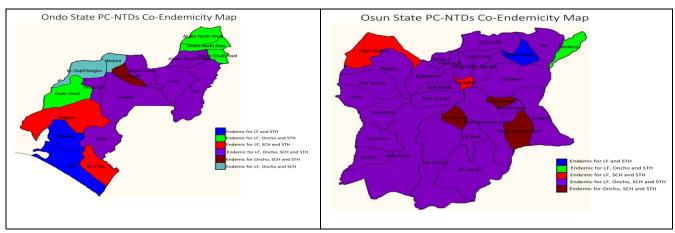


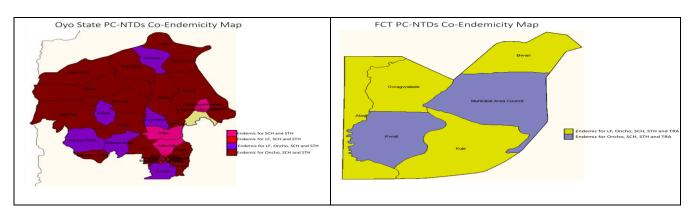


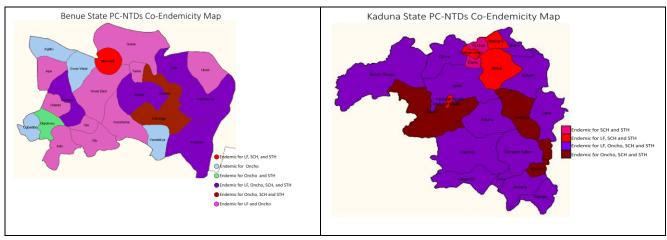


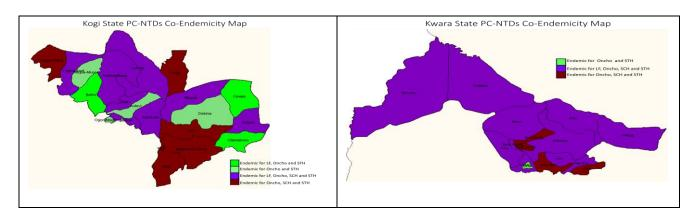


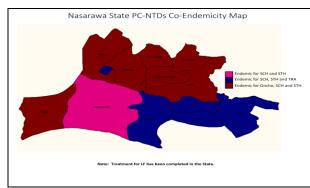


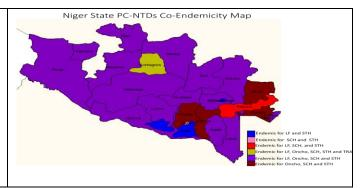


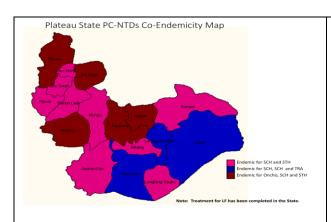


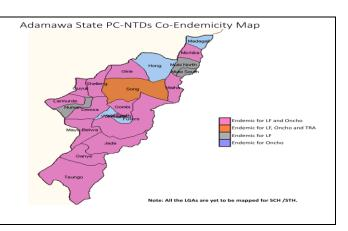


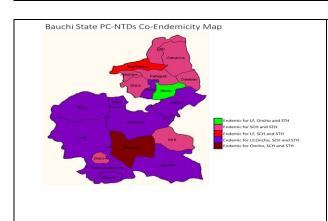


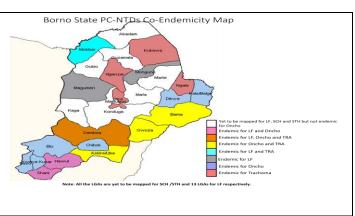


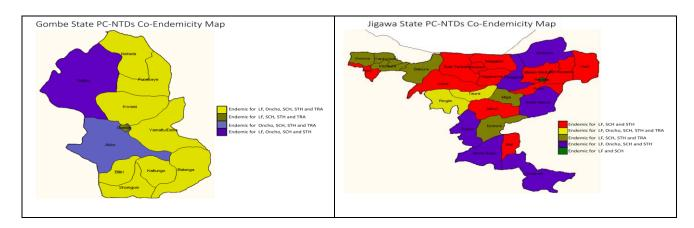


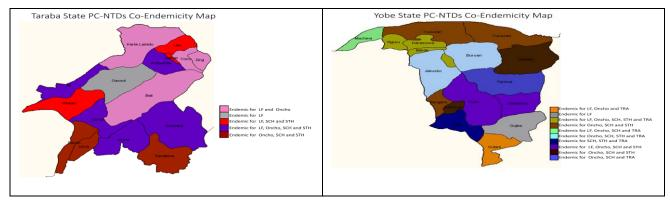


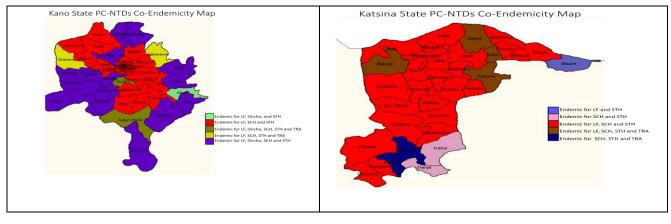


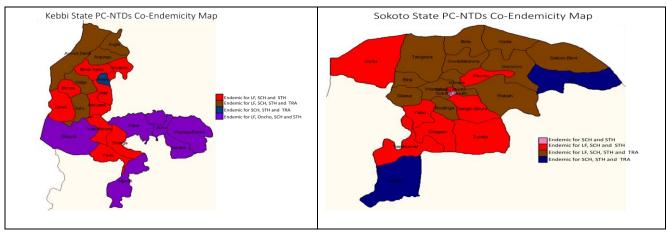












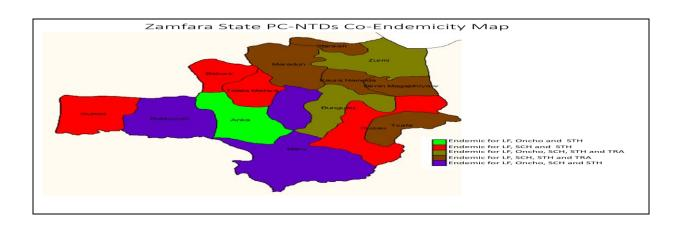


Table 3: NTDs mapping status

Endemic NTD	Total No. of LGAs	No. of endemic LGAs	No. of LGAs mapped or known endemicity	No. of LGAs remaining to be mapped or assessed
Schistosomiasis	774	603	708	66
STH	774	456	708	66
Onchocerciasis	<mark>774</mark>	0	774	0
Lymphatic filariasis	774	574	761	13
Trachoma	774	415	120	44
HAT	774	Not mapped	Not mapped	Not mapped
Guinea worm	774	0	774	0
Rabies	774	774	0	0
Leishmaniasis	774	3	7	767
Yaws	774	Not mapped	Not mapped	Not mapped
Dengue	774	Not mapped	Not mapped	Not mapped
Leprosy	774	Not mapped	Not mapped	Not mapped
Buruli Ulcer	774	Not mapped	Not mapped	Not mapped
Mycetoma	774	Not mapped	Not mapped	Not mapped

Based on information reflected above all the PC-NTDs have been mapped except in Adamawa, Yobe, Borno and Ekiti States. However, only leprosy status is known and there is the need to properly determine the status of leishmaniasis, buruli ulcer, yaws, dengue, mycetoma, and HAT in the country.

1.3.2 NTD Programme Implementation

1.3.2.1 Onchocerciasis:

The National Onchocerciasis Control Programme (NOCP) was established in 1987 with the mandate to reduce prevalence to levels to which it will no longer constitute a public health problem. In 1991, main chemotherapy of communities with Ivermectin (mectizan) was commenced. In 1997, the Community Directed Treatment with Ivermectin (CDTI) strategy was adopted as the main strategy of programme implementation. Over 22,000 health workers and 150,000 Community Directed Distributors (CDDs) have been trained or retrained annually in the past 5 years. 28 of the 32 States and FCT have reached the minimum standard of therapeutic coverage (65% and above). Average treatment coverage during the last 7 years has been about 26 million (78%) annually. 30,454,792 (78%) people in 36,373 (99.3%) communities were treated in 2012. Many hard-to-reach communities are being covered.

The CDTI has provided entry points for other community-based interventions such as Vitamin A supplementation, Guinea worm disease and Measles surveillance, elimination of Lymphatic Filariasis and Control of Schistosomiasis. Impact studies have shown improvement in Ophthalmological, Dermatological and Entomological indicators of treated populations.

Recently there was a shift from control to elimination of transmission necessitating coverage of hypo endemic areas that have the potential of sustaining transmission. This has raised the total at-risk population from about 40 million to 50 million persons.

1.3.2.2 Lymphatic filariasis

The National Lymphatic Filariasis Elimination Programme (NLFEP) was established in 1997 in response to World Health Assembly Resolution (May, 1997) urging member States to eliminate Lymphatic Filariasis (LF) as a Public Health problem. NLFEP was merged with NOCP in 2007 in order to harmonise implementation of MDA in co- endemic areas. Baseline survey has been done in 107 (95%) of the 113 Sentinel Sites (SS). Transmission Assessment Survey (TAS) is ongoing in 2 of the 36 States in the

country. A total of 558 LGAs are targeted for Mass Drug Administration (MDA) with free donated Ivermectin and Albendazole tablets in 35 States and FCT. As at 2013 MDA is ongoing in 179 LGAs of 18 States and FCT. Treatment has been discontinued in Plateau and Nassarawa States after the TAS 1 results indicated interruption of transmission.

Capacity is being developed for lymphoedema and hydrocele case management with relevant partners/stakeholders.

1.3.2.3 Schistosomiasis:

The National Schistosomiasis Control Programme was initiated in 1988 and the goal of the programme is to deliver regular anti-helminthic treatment to at least 75% of school-age children in endemic areas in the country in line with WHO recommendation.

The National Programme for Schistosomiasis Control is benefiting from Praziquantel tablets donation from Merck KGAe Germany since 2009. Targeted treatment with Praziquantel tablets is on-going in FCT and 26 States (Abia, Anambra, Delta, Edo, Enugu, Ebonyi, Imo, Cross River, Ekiti, Gombe, Katsina, Kwara, Nassarawa, Ogun, Ondo, Sokoto, Taraba, Zamfara, Plateau Bauchi, Jigawa, Kano, Kebbi, Kogi, Niger and Yobe) and FCT. A total of about 5.5 million persons (29%) were reached with praziquantel tablets in 2013 out of about 19,691,984 persons targeted from the 218 LGAs in States where epidemiological mapping has been conducted. There are plans to scale up from 218 to 302 LGAs in 2015.

1.3.2.4 Soil Transmitted Helminths:

The Soil Transmitted Helminths (STH) control programme was initiated in 2007. In line with WHO recommendation, the programme has set a target of regular administration of anti-helminthic drugs to at least 75% of school-age children in endemic areas in the country at risk of morbidity.

The National Programme is benefiting from the Johnson and Johnson Mebendazole tablets donation. Targeted treatment with Mebendazole tablets is on-going in FCT and Twenty four States (Delta, Edo, Enugu, Ebonyi, Imo, Cross River, Ekiti, Gombe, Katsina, Kwara, Nassarawa, Ogun, Ondo, Sokoto, Taraba, Zamfara, Plateau Bauchi, Jigawa, Kano, Kebbi, Kogi, Niger and Yobe) and FCT. A total of about 5.4 million school age children (25.4%) were treated with mebendazole tablets out of 21,232,039 targeted in 2013 by the National Programme. This figure is a gross under estimate as the STH Programme is equally benefiting from the Lymphatic filariasis MDA. There are plans to scale up from 217 LGAs to 456 LGAs in 2015.

Some other partners have been implementing school based de-worming programmes using Mebendazole tablets in the country. The data from such campaigns are not fed into the National Programme data base. The National Programme is making efforts to strengthen linkages between the various stake holders so as to have data from other sources fed into the National data base.

1.3.2.5 Trachoma

The WHO has recommended the SAFE Strategy for the elimination of trachoma as a public health problem.

S – Surgery; **A** - Antibiotic use; **F** - Face cleanliness; **E** - Environmental improvements.

Surgery: To address the backlog of Trichiasis. Facility and camp based surgeries are conducted. Details and implementation of these surgeries and their outcomes are contained in the Trachoma Action Plan. *Antibiotics Distribution:* Antibiotic therapy to reduce the community reservoir of infection and therefore stop transmission. Distribution of antibiotics is done from house to house and is community directed under the supervision of the health workers.

Facial cleanliness: Facial cleanliness and improved hygiene to reduce transmission. Public health education for prevention of disease is carried out in schools and community centers. People are told about face washing, personal hygiene, water supply, latrines and the need to keep animals separate from living rooms. This is done using IEC materials.

Environmental Improvement: Environmental improvements, particularly water and sanitation, to make living conditions better so that the environment no longer facilitates the maintenance and transmission of trachoma. The NTCP is working in conjunction with the NGOs to support local communities to build latrines. The household and school latrines are promoted. The processes of latrine promotion start with the selection and training of masons and provision of cement by the supporting partners. The community supply materials and labour on their part. The mid-term achievement of implementing the SAFE strategy has led to increased uptake of services.

Trachoma control activities began in Nigeria in 2003. MDA started in 2010 in 10 LGAs in 5 States viz:. Kebbi (1LGA), Sokoto (1LGA), Zamfara (1LGA), Nassarawa (4LGAs) and Plateau (3LGAs). Mass administration of medicine using Zithromax is currently on-going in 32 LGAs in 5 States. The States are Jigawa (8 LGAs), Kebbi (2 LGAs), Sokoto (13 LGAs), Yobe (5 LGAs) and Zamfara (3 LGAs).

1.3.2.6 Human African Trypanosomiasis:

There is an on-going active hospital based surveillance and case management in three sentinel sites for HAT control and management as follows: Obiaruku General Hospital – zero case out of 43 persons tested using ICT method; Eku Baptist Medical Centre – 4 positive cases out of 8 persons tested; Kwale General Hospital – 1 positive case out of 72 persons tested. All the postive cases are being managed.

1.3.2.7 Guinea Worm Disease:

Nigeria has maintained a zero case status for Guinea worm disease (GWD) since 2009. Nationwide integrated GWD surveillance activities especially at the borders are being maintained. In 2013, Nigeria was certified Guinea worm disease (GWD) free by the World Health Organization. However, nationwide awareness creation for GWD, surveillance and the cash reward are still on till the disease is globally eliminated.

1.3.2.8 Leprosy

Nigeria has a combined TB and Leprosy programme (NTBLCP) whose implementation was launched in 1989 but became fully operational in1991. Since then, a total of 111,788 leprosy patients have been successfully treated with Multi-Drug Therapy (MDT) with 100% patient coverage achieved in 1995. The implementation of MDT as the strategic intervention for Leprosy elimination resulted in a rapid decline of the number of registered leprosy cases. In 1998, the country achieved the WHO elimination target of less than 1 case per 10,000 populations.

NTBLCP is saddled with formulating policies on the control of the two diseases. It incorporated Buruli ulcer in 2005. The implementation of these policies is done at the State and LGA levels by various STBLCPs. Each of the 36 States and FCT has a State TBL Control Programme Manager also known as the State TBL Control Officer (STBLCO). The STBLCO is the head of the State team and is responsible for programme management and technical guidance to the LGAs. The LGA is the operational level of the programme. The LGA TBL supervisor is responsible for programme management at LGA level. Leprosy and TB services have been integrated into the general health care services.

1.3.2.9 Buruli ulcer:

Buruli ulcer control programme is still in the emerging phase. It was created and merged with Tuberculosis and leprosy control programme in 2005. The overall goal of BU control programme is to reduce the morbidity, disabilities and socio-economic consequences caused by the disease. However, this control programme has not been vibrant in Nigeria due to dearth of resources. Nevertheless, the programme has conducted a number of advocacy and IEC campaignsas well as sensitization of health workers in selected States.

Sensitization training for GHWs was done in Akwa Ibom, Benue, and Ebonyi in 2011.German Leprosy Relief Association (GLRA) piloted BU case detection and management project in Cross River State and Ogun State. It has scaled-up the pilot project to Anambra State in 2014. Streptomycin and Rifampicin, donated by WHO, have been distributed to Ogun, Anambra, Ebonyi, Cross River, Akwa-Ibom and Kwara States.

1.3.2.10 Leishmaniasis:

.

This is still at an emergent phase. No control effort has been initiated in the country.

1.3.2.11 Zoonotic and other NTDs:

The zoonotic NTDs component of the NTD division has developed an approved a plan for human antirables vaccine (H-ARV) and the human rables Immunoglobulin (HR-IG) distribution. Following the establishment of inter-departmental collaboration in 2007, the zoonotic NTD programme is collaborating with the department of veterinary services in the Federal Ministry of Agriculture on the control and elimination of rables in Nigeria.

Interventions for the other case management NTDs are yet to be initiated.

Table 4.1: Summary of intervention information on existing preventive chemotherapy programmes (as at 2013)

NTD	Date	Total No. of	No. of	Total	No. of	Key strategies used	Key partners
	programme	LGAs	LGAs	population	(percentage)		
	started	targeted	covered	in target	Population		
			*(Geograph	LGAs	Covered		
			ic				
			coverage)				
SCH	2009	661	199 (30%)	43,544,81	5,500,000	MDA, Health	WHO, De
				8	(13)%	promotion and	Worm The
						hygiene education,	World/PCD,
						Provision of portable	NGDOs,
						water and	Merck, J&J,
						environmental and	SS, TCC,
						integrated vector	HKI,HANDS,MI
						management	TOSATH,
STH	2010	482	200 (41%)	44,064,52	5,400,000*	MDA, Health	WHO, De
				7	(12)%	promotion and	Worm The
						hygiene education,	World/PCD,
						Provision of portable	NGDOs,
						water and	Merck, J&J,
						environmental and	SS, TCC,
						integrated vector	HKI,HANDS,MI
						management	TOSATH,
Oncho	1992	473	430 (91%)	42,966,73	33,482,258	MDA (IVM)	APOC, NGDO
				6	(78%)		Coalition in
							Nigeria
LF	1997	557	179 (32%)	118,306,0	22,735,296	IVM+ALB	WHO,MDP,GS
				96	(19%)		K, UNICEF,
							CNTD,
							RTI/Envision,
							TCC,SS,CBM/

							HANDS, MITOSATH,
							HKI, Sightcare
Tracho	2010	69	51 (74%)	10,010,68	5,804,181	MDA	Sightsavers,
ma				9	(58%)		TCF, HKI,
							CBM, HANDS

Table 4.2: Summary information on existing case management programmes

NTD	Date programe or intervention started	Total No. of LGAs targete d	No. of LGAs covered *(Geographic coverage)	Key strategies used	Key partners
Schistosomias is	1988/2009	500	49 (10%)	Active case detection and facility management	Sightsavers, TCC, WHO, MITOSATH
Lymphatic filariasis	2000	774	153 (20%)	-lymphoedema management through simply hygiene of washing affected part at least twice daily with clean water and soap -Hydrocelectomy and use of anti- bacterial and anti- fungal creams for secondary infection, hydrocele surgery	WHO,MDP,GSK, APOC,TCC,SS, CBM/HANDS, MITOSATH, Sightcare
НАТ	2006	200	21 (10%)	Active case detection and facility management	WHO, FIND, AU- PATTEC, NITR, Federal Ministry of Science
Guinea worm	1988	774	774 (100%)	Surveillance	WHO, YGC, TCC
Rabies	1988	774	0	Active case detection and facility management Administration of H- ARV and HR-AG	
Leishmaniasis	Not started	774	30	Active case detection and facility management Administration of topicals and infusions	
Leprosy	1989	250	150 (60%)	Active case detection and facility management	ILEP, WHO
Buruli Ulcer	2008	60	5 (8%)	Active case detection and facility management	ILEP, WHO
Trachoma	2001	156	10 (2%)	Triachiasis surgery, tetracycline, Azithromycin	Sightsavers, TCC, WHO, MITOSATH, Merck

^{*}Geographical Coverage = No. of LGAs covered by the programme /Total No. of endemic LGAs in the country

1.3.3 SWOT Analysis

Table 5.1: The SWOT Analysis

STRENGTHS	WEAKNESSES	OPPORTUNITIES	THREATS
	Planning and Coordination		
Established focal NTD points in all States	Inadequate infrastructure and equipment at	Availability of a newly	Frequent transfer of
except Bayelsa State	National and Zonal offices	endorsed National Health Act	NTD staff
		that can support NTDs	
		programme	
Presence of a strong NTD advisory body	Unavailability of proper NTD structures in 4	Presence of a strong	Bureaucratic bottle
 The NTD Steering Committee 	non-CDI States (Rivers, Bayelsa, Katsina		
	and Lagos)	to make policies in favour of	and implementation
		the NTDs programme	processes
Availability of revised national multi-year	Absence of State technical advisory	Availability of a national post	Conflicting priority by
strategic plan, NTD policy and disease-	committee in most States (The State NTD	2015 Sustainable	government at the
specific guidelines	Task Force)	Development Goal	detriment of NTDs
			programme
Availability of State specific NTD strategic	Continued vertical programme planning		
and annual plans for 36 States and FCT	and intervention at the State and National		
	levels		
Involvement of relevant line ministries in	Inadequate NGDO partners coordination		
annual review and stakeholders meetings			
Availability of clear strategies, protocols,	Lack of sustainability plans for NTDs		
and guidelines for successful programme	programme		
delivery			
Availability of various integrated NTDs	Absence of regular meetings with policy		
teams at the national level to carry out	makers at the national level		
specific programme assignments			

	Advocacy and Cor	mmunication	
The current use of media messages for	Lack of advocacy champions for	Availability of experienced past	Poor communication
promotion of some NTDs elimination and	integrated NTDs programme in	leaders that can serve as NTD	network in rural communities
eradication	Nigeria	champions	
Availability of advocacy personnel (zonal	Lack of comprehensive integrated		Apathy of the public towards
coordinators and national program	NTDs advocacy kits and other		the NTD programme
managers) and tools to solicit for required	IEC materials		
financial and administrative support			
Routine advocacy visits conducted by	Inadequate media publicity of		
zonal coordinators and national	some NTDs		
programme managers			
Availability of a resource mobilization	Weak resource mobilization team		
team at the national level to develop NTD	at the national level to perform its		
resource mobilization guide	duties		
	Scale-up interventions for PCT ar		
PCT NTDs mapping conducted in more	Non-completion of PCT NTDs	Presence of community based	Frequent transfer of NTD
than 80% of LGAs	mapping in a few LGAs in the	organizations (CBOs) in many communities and LGAs	staff at State and LGA levels
	country		
Availability of donated drugs for NTDs	Lack of adequate support staff in	Presence of other community based	Inadequate number of health
	Zonal offices	health programmes with huge financial support in communities	workers and staff at the LGA and State level
The presence of CDI structures in	Inadequate number of staff in	Increasing global commitment for	High attrition of community
majority of the LGAs for scale-up	some NTD programmes at State	NTDs elimination and eradication	implementers
interventions	level	goals by 2020	,
Presence of Community Implementers in	Non retrieval of left over PCT	Presence of strong security	Misconception and negative
majority of communities	drugs at the community, health	organizations such as JTF, local	rumors about the NTD
,	facility and LGA level	vigilante groups and international	programme
		agencies like Red cross	programme
Availability of trained Health workers in	PC drug wastage in some	Availability of physical structures that	Severe Adverse Events from
most Health Facilities and LGAs	communities/LGAs	serve as health facilities across the	MAM
		country	
Availability of trained NTD teams at the	Late commencement of	•	Security challenges in some
State level	interventions activities due to late		parts of the country
	arrival of some PC drugs		-

Availability of integrated NTD training manuals at all levels of implementation	Low commitment of health workers and community implementers		Natural disasters
Annual training and retraining of NTD personnel at LGA and community levels	Diminishing community support in many communities endemic for NTDs		
	Poor preparedness of health		
	facilities and communities		
	(including schools) on the		
	management of SAEs		
	Poor treatment coverage rates for		
	MAM in urban treatments		
	Inadequate number of trained school teachers and community		
	implementers for increased		
	programme coverage		
	Case manageme	unt of NTDs	
Existence of some collaboration with the	Lack of baseline data on most		Competition for scarce
Leprosy programme (ILEP group)	case management diseases	NTDs activities to collect information	government resources for performance
Successful eradication of a case	Lack of support or focus for the		
management disease i.e Guinea Worm	elimination of case management		
Disease in the country	NTDs		
	Inadequate knowledge and		
	awareness of case management		
	programmes		
	Support, Financing a		
Strong collaboration and partnership with	Inadequate government	Increasing global commitment for	Competing government
NGDOs	commitment to release of	NTDs elimination and eradication	priorities
	counterpart funds	goals by 2020	
Presence of a strong and closely knit	Current partners not working in all	Collaboration with the malaria	Old donors fatigue
NGDO coalition group for NTDs in Nigeria	parts of the country e.g. Bayelsa	programme	
	and Rivers States		
Availability of NTDs programme budget	Weak involvement of line	Availability of a community based	Bureaucratic bottle necks to

line at the national level and some States	ministries in NTD activities.	unit under the department of public	delay progress in planning
inte at the national level and some States	Inadequate inter-sectoral	health in the FMOH	and implementation
	collaboration with line ministries	Ticalul III tile i Mori	and implementation
	and agencies		
Establishment of some collaboration	Lack of a NTD resource	Interest of new partners in the NTDs	Over-dependence on donor
between the NTDs and Malaria	mobilization guide	•	support
programme	g .	programme	Support
Some collaboration with line ministries	Lack of cross- border	Availability of multi-national	
and agencies e.g Education and WASH	collaboration with other NTDs-	organization funding for Health	!
	endemic countries bordering Nigeria	Sector like HIV, TB & Malaria	
Partners continuous financial and		Transitioning government with new	
technical support		and improved agenda	
Government support to the provision of		Presence of JTF, local vigilante	
human resources for NTDs and their		groups and international agencies	
remuneration		like Red cross	
Data	Management, Monitoring and Eva	luation, Operational research	
Availability of integrated reporting MIS	Inadequate knowledge of the data	Creation of M-Health for data	Loss of historical data
tools and guidelines	collection tools at sub-national	management	through major events
	levels		
Established integrated NTDs data	Poor monitoring and supervision	Interest of partners to build a strong	Insecurity from communal
management system	due to inadequate funds and	monitoring and evaluation system for	clashes during monitoring
	logistics	NTDs programme	and supervisory activities
HMIS, IDSR and NDHS captures some	Inadequate number of operational	Existing in-country NTD experts on	
NTDs indicators	vehicles	NTDs monitoring and evaluation	
Availability of tools of planning and	Numerous health programme		
costing programme activities (TIPAC)	forms to be completed by the		
	health worker at the health facility		
	level		
Availability of integrated forms for case	Weak capacity of staff on		
search of case management diseases	monitoring and supervision at		
	State and LGA levels		
Existing community monitoring structures	Late submission of treatment		
for some programmes	reports from community to the		
	State level		

Conduct of evaluations for some project	Inconsistent data reporting and	
to determine their elimination status	poor drug inventory	
	Non availability of State based	
	integrated NTD data management	
	system and trained personnel	
	Inadequate capacity for utilization	
	of TIPAC at sub-national levels.	
	Absence of functional community	
	based surveillance system	
	Non conduct of regular	
	operational researches to	
	address programme challenges	
	Cessation of evaluation activities	
	of some projects due to lack of	
	funds to conduct them	

Table 5.2: SWOT Counteracting Table

Weakness	Strengths counteracting weaknesses	Opportunities counteracting Weaknesses
Inadequate infrastructure and equipment at National and Zonal offices	Established focal NTD points in all States except Bayelsa State	
Non availability of proper NTD structures in 4 non-CDI States (Rivers, Bayelsa, Katsina and Lagos)	Availability of revised national multi-year strategic plan, NTD policy and disease-specific guidelines The presence of CDI structures in majority of the LGAs for scale-up interventions	
Absence of State technical advisory committee in most States (The State NTD Task Force)	Presence of a strong NTD advisory body – The NTD Steering Committee Availability of State specific NTD strategic and annual plans for 36 States and FCT	
Continued vertical programme planning and intervention at the State and National levels	Availability of revised national multi-year strategic plan, NTD policy and disease-specific guidelines Availability of clear strategies, protocols, and guidelines for successful programme delivery Availability of integrated NTD training manuals at all levels of implementation	

Inadequate NGDO partners coordination	Presence of a strong and closely knit NGDO coalition group for NTDs in Nigeria	
Lack of sustainability plans for NTDs programme		Availability of a national post 2015 Sustainable Development Goal
Absence of regular meetings with policy makers at the national level		
Lack of advocacy champions for integrated NTDs programme in Nigeria	Availability of advocacy personnel (zonal coordinators and national program managers) and tools to solicit for required financial and administrative support Routine advocacy visits conducted by zonal coordinators and national programme managers The current use of media messages for promotion of some NTDs elimination and eradication	Availability of experienced past leaders that can serve as NTD champions
Lack of comprehensive integrated NTDs advocacy kits and other IEC materials	Availability of integrated NTD training manuals at all levels of implementation	
Inadequate media publicity of some NTDs		Presence of community based organizations (CBOs) in many communities and LGAs
Weak resource mobilization team at the national level to perform its duties	Availability of a resource mobilization team at the national level to develop NTD resource mobilization guide	Increasing global commitment for NTDs elimination and eradication goals by 2020
Non-completion of PCT NTDs mapping in a few LGAs in the country	PCT NTDs mapping conducted in more than 80% of LGAs	
Lack of adequate support staff in Zonal offices	Availability of various integrated NTDs teams at the national level to carry out specific programme assignments	
Inadequate number of staff in some NTD programmes at State level	Availability of trained NTD teams at the State level	
Non retrieval of left over PCT drugs at the community, health facility and LGA level		

PC drug wastage in some communities/LGAs		
Late commencement of interventions activities due to late arrival of some PC drugs		
Low commitment of health workers and community implementers	Availability of trained Health workers in most Health Facilities and LGAs	Presence of community based organizations (CBOs) in many communities and LGAs
Diminishing community support in many communities endemic for NTDs	Presence of Community Implementers in majority of communities	Presence of community based organizations (CBOs) in many communities and LGAs Presence of other community based health programmes with huge financial support in communities Availability of a community based unit under the department of public health in the FMOH
Poor preparedness of health facilities and communities (including schools) on the management of SAEs		Availability of physical structures that serve as health facilities across the country
Poor treatment coverage rates for MAM in urban treatments	The presence of CDI structures in majority of the LGAs for scale-up interventions	Collaboration with the malaria programme
Inadequate number of trained school teachers and community implementers for increased programme coverage	Presence of Community Implementers in majority of communities	
Lack of baseline data on most case management diseases		
Lack of support or focus for the elimination of case management NTDs	Existence of some collaboration with the Leprosy programme (ILEP group) Successful eradication of a case management disease i.e Guinea Worm Disease in the country Availability of integrated forms for case search of case management diseases	
Inadequate knowledge and awareness of case management programmes		
Inadequate government commitment to release of counterpart funds at all levels	Strong collaboration and partnership with NGDOs Availability of NTDs programme budget line at the national level and some States Partners continuous financial and technical support Government support to the provision of human	Increasing global commitment for NTDs elimination and eradication goals by 2020

	resources for NTDs and their remuneration	
Current partners not working in all parts of the country e.g. Bayelsa and Rivers States	Presence of a strong and closely knit NGDO coalition group for NTDs in Nigeria	Transitioning government with new and improved agenda
Weak involvement of line ministries in NTD activities. Inadequate inter-sectoral collaboration with line ministries and agencies	Some collaboration with line ministries and agencies e.g Education and WASH Establishment of some collaboration between the NTDs and Malaria programme Involvement of relevant line ministries in annual review and stakeholders meetings	
Lack of a NTD resource mobilization guide	Availability of a resource mobilization team at the national level	
Lack of cross- border collaboration with other NTDs- endemic countries bordering Nigeria		Transitioning government with new and improved agenda
Inadequate knowledge of the data collection tools at sub-national levels	Availability of integrated reporting MIS tools and guidelines Availability of tools of planning and costing programme activities (TIPAC)	
Poor monitoring and supervision due to inadequate funds and logistics		Existing in-country NTD experts on NTDs monitoring and evaluation
Inadequate number of operational vehicles		
Numerous health programme forms to be completed by the health worker at the health facility level		
Weak capacity of staff on monitoring and supervision at State and LGA levels	Availability of integrated NTD training manuals at all levels of implementation	Existing in-country NTD experts on NTDs monitoring and evaluation
Late submission of treatment reports from community to the State level	Established integrated NTDs data management system	Interest of partners to build a strong monitoring and evaluation system for NTDs programme Creation of M-Health for data management
Inconsistent data reporting and poor drug inventory	Established integrated NTDs data management system Availability of integrated reporting MIS tools and guidelines Availability of integrated NTD training manuals at all levels of implementation	Existing in-country NTD experts on NTDs monitoring and evaluation
Non availability of State based integrated NTD data management system and trained personnel	Availability of integrated reporting MIS tools and guidelines	
management system and trained personner	and guidennes	

	Established integrated NTDs data management system	
Inadequate capacity for utilization of TIPAC at subnational levels	Availability of tools of planning and costing programme activities (TIPAC)	
Absence of functional community based surveillance system	Existing community monitoring structures for some programmes	
Non conduct of regular operational researches to address programme challenges		
Cessation of evaluation activities of some projects due to lack of funds to conduct them	Conduct of evaluations for some project to determine their elimination status	
Threats	Strength Counteracting Threats	Opportunities Counteracting Threats
Frequent transfer of NTD staff	Annual training and retraining of NTD personnel at LGA and community levels	Availability of a newly endorsed National Health Act that can support NTDs programme
Bureaucratic bottle necks that slow planning and implementation processes		Presence of a strong legislative arm of government to make policies in favour of the NTDs programme
Conflicting priority by government at the detriment of NTDs programme	Involvement of relevant line ministries in annual review and stakeholders meetings Availability of advocacy personnel (zonal coordinators and national program managers) and tools to solicit for required financial and administrative support	Availability of experienced past leaders that can serve as NTD advocacy champions
Poor communication network in rural communities	Availability of clear strategies, protocols, and guidelines for successful programme delivery	Presence of community based organizations (CBOs) in many communities and LGAs
Apathy of the public towards the NTD programme	The current use of media messages for promotion of some NTDs elimination and eradication	Presence of community based organizations (CBOs) in many communities and LGAs Presence of other community based health programmes with huge financial support in communities
Inadequate number of health workers and staff at the LGA and State level	Availability of trained Health workers in most Health Facilities and LGAs	

High attrition of community implementers		Presence of community based organizations
Misconception and negative rumors about the NTD programme		(CBOs) in many communities and LGAs Availability of a community based unit under the department of public health in the FMOH
Severe Adverse Events from MAM	Availability of integrated NTD training manuals at all levels of implementation	
Security challenges in some parts of the country	Presence of Community Implementers in majority of communities	Presence of strong security organizations such as JTF, local vigilante groups and international agencies like Red cross
Natural disasters		
Competition for scarce government resources for performance	Establishment of some collaboration between the NTDs and Malaria programme Some collaboration with line ministries and agencies e.g Education and WASH	Interest of new partners in the NTDs programme Availability of multi-national organization funding for Health Sector like HIV, TB & Malaria
Competing government priorities		Transitioning government with new and improved agenda
Old donors fatigue	Availability of continuous donated drugs for NTDs Strong collaboration and partnership with NGDOs Presence of a strong and closely knit NGDO coalition group for NTDs in Nigeria Partners continuous financial and technical support	Increasing global commitment for NTDs elimination and eradication goals by 2020
Over-dependence on donor support		
Loss of historical data through major events	Availability of integrated reporting MIS tools and guidelines Established integrated NTDs data management system HMIS, IDSR and NDHS captures some NTDs indicators	Creation of M-Health for data management Interest of partners to build a strong monitoring and evaluation system for NTDs programme Existing in-country NTD experts on NTDs monitoring and evaluation

1.3.4 Gaps and Priorities

Gaps

From the SWOT counteracting table, major gaps that are current and anticipated which need to be addressed in order for the NTD programme to achieve its 2020 elimination goals include the following:

Planning and Coordination

- Non availability of full NTD structures in 4 non-CDI States namely: Rivers, Bayelsa, Katsina and Lagos
- Lack of sustainability plans for NTDs programme post 2020

Advocacy and communication

- Poor awareness of the NTD programme among policy makers and community members caused by inadequate media publicity of some NTDs.
- Lack of comprehensive integrated NTDs advocacy kits and other IEC materials

Scale-up interventions for PCT, Service Delivery Capacity and Case Management of NTDs

- Non-completion of PCT NTDs mapping in security challenged areas in Borno, Adamawa, Yobe and Ekiti States
- Weak capacity and inadequate number of the FMOH Zonal staff to effectively carryout the supervision and monitoring of LGA and community level activities
- High attrition of community implementers
- PC medicine wastage and lack of a well monitored retrieval system of left-over medicines.
- Low commitment of health workers and community implementers
- Diminishing community support in many communities endemic for NTDs
- Poor preparedness of health facilities, communities and schools on the management of SAEs
- Poor treatment coverage rates for MAM in urban areas
- Inadequate number of trained school teachers and community implementers for increased programme coverage
- Low profile of case management NTDs due to lack of attention to them by government and partners

Support, Financing and Partnerships

- Inadequate government commitment to release of counterpart funds at all levels
- Absence of partners to support the NTD programme in some States
- Weak involvement of line ministries in the elimination activities of NTD activities

Data Management, Monitoring and Evaluation, Operational Research

- Poor monitoring and supervision due to inadequate funds and weak capacity of staff at the State and LGA levels
- Cessation of evaluation activities of some projects due to lack of funds to conduct them
- Late submission of treatment reports from community to the State level
- Inconsistent data reporting and poor data management
- Non conduct of regular operational researches to address programme challenges
- Misconception and negative rumors about the NTD programme may hinder the elimination progress of NTDs
- Severe Adverse Events from MAM
- Loss of historical data through major events

<u>Priorities</u>

In order to address the gaps, the table below identifies programme's priorities for the strategic period of elimination goals

Table 5.3: Gaps and Priorities	
Gaps	Priorities
Non availability of full NTD structures in 4 non-CDI States namely: Rivers, Bayelsa, Katsina and Lagos	Creation of NTD structures in Rivers, Bayelsa, Katsina and Lagos States and strengthening of structures in other States
Lack of sustainability plans for NTDs programme post 2020	Development of sustainability plans for NTDs programme before 2020
Poor awareness of the NTD programme among policy makers and community members caused by inadequate media publicity of some NTDs. Lack of comprehensive integrated NTDs advocacy kits and	Increase the profile of NTDs in all communities, LGAs and States and among policy makers
other IEC materials Non-completion of PCT NTDs mapping in security challenged areas in Borno, Adamawa, Yobe and Ekiti States	Completion of PCT NTDs mapping in Borno, Adamawa, Yobe and Ekiti States
Weak capacity and inadequate number of the FMOH Zonal staff to effectively carryout the supervision and monitoring of LGA and community level activities	Comprehensive capacity building of NTD staff and volunteers at all levels on integrated NTDs
High attrition of community implementers PC medicine wastage and lack of a well monitored retrieval system of left-over medicines.	Creation and strengthening of medicines supply chain management system to address wastage and eliminate medicine pilferage
Low commitment of health workers and community implementers Diminishing community support in many communities endemic	Regular spot check visitations to health facilities and communities. Provision of incentives in form of usable IEC materials for health workers and CIs
for NTDs	Strengthening the capacity of the health facilities
Poor preparedness of health facilities, communities and schools on the management of SAEs	and school based clinics to manage adverse effects of the MAMs
Poor treatment coverage rates for MAM in urban areas	Improve collaboration with all community based
Inadequate number of trained school teachers and community implementers for increased programme coverage	organizations within LGAs and communities to ensure full access and coverage of MAM
Low profile of case management NTDs due to lack of attention to them by government and partners	Conduct the case search and comprehensive data collection of all relevant case management diseases to have broad baseline information on case management in Nigeria
Inadequate government commitment to release of counterpart funds at all levels	Intensify efforts through identified strategies to ensure that NTDs are one of the top priorities of the incoming government
Absence of partners to support the NTD programme in some States	Strengthen collaboration with line ministries related
Weak involvement of line ministries in the elimination activities of NTD activities	to the WASH sector and drug law enforcement agencies like NAFDAC
Poor monitoring and supervision due to inadequate funds and weak capacity of staff at the State and LGA levels	Strengthen data management systems at all levels
Cessation of evaluation activities of some projects due to lack of funds to conduct them	Strengthen the monitoring and supervision system across all levels and ensure the timely reporting of NTDs data
Late submission of treatment reports from community to the State level	Establish and strengthen a self-monitoring treatment
Inconsistent data reporting and poor data management	system in all communities
Non conduct of regular operational research to address programme challenges	Conduct identified operational research to improve programme performance
Loss of historical data through major events	

PART TWO: NTD STRATEGIC AGENDA

2.1. MISSION AND GOALS:

Mission:

To implement NTD policy and plan in order to deliver effective, efficient, quality and affordable health services to strengthen the national health system and achieve improved health status of Nigerians for accelerated national economic growth and sustainable development.

Vision:

To have a country free of Neglected Tropical Diseases.

Strategic Goal:

To reduce morbidity, disability and mortality via the control, elimination and eradication of targeted NTDs and contribute to poverty alleviation, increased productivity and better quality of life of the affected people in Nigeria.

Programme focus

To progressively reduce morbidity, disability and mortality due to NTDs using integrated and cost-effective approaches with the view to eliminating NTDs in Nigeria by the year 2020.

Strategic Milestones:

Quarterly monitoring and evaluation of input and output indicators and final evaluation of programme impact.

Strategic Priorities:

- Strengthen government ownership, advocacy, coordination and partnerships.
- Enhance planning for results, resource mobilization and financial sustainability of national NTD programmes for NTD management, control and elimination..
- Scale-up access to interventions, treatment and system capacity building.
- Enhance NTD monitoring and evaluation, surveillance and operational research

Table 6: Strategic Objectives

Strategic Priorities	Strategic Objectives
Scale-Up Access to Interventions, Treatment & Service Delivery Capacities	Scale up integrated preventive chemotherapy packages Scale up integrated case-management-based diseases interventions, especially for leprosy, Guinea worm disease, HAT, Buruli Ulcer and endemic Loasis, Leishmaniasis and human rabies prevention Strengthen integrated vector management and activities for health education, access to clean water, sanitation, and environmental improvement for targeted NTDs Strengthen capacity for NTD programme management and implementation
Enhance Planning for Results, resource mobilization and financial sustainability of National NTDs Programme	Develop integrated multi-year strategic plan and annual operational plans Enhance resource mobilization approaches and strategies at national and sub-national levels Strengthen the integration and linkages of NTD programme and financial plans into sector-wide and national budgetary and financing mechanisms Update national NTD policies and elaborate guidelines and tools
Strengthen Government, Ownership, Coordination and Partnerships	Strengthen coordination mechanisms for the NTD control at national and subnational levels Strengthen and foster partnerships for NTDs at all levels. Enhance NTD programme performance reviews for decision making Strengthen advocacy, visibility and profile of NTD control programmes
Enhance NTD Monitoring, Evaluation, Surveillance and Operations Research	Develop and promote an integrated NTD M&E framework and improve monitoring of NTDs, within the context of national health information systems Strengthen the surveillance of NTDs and response to epidemic-prone NTDs. Support operational research, documentation and evidence Improve integrated data management system and support impact analysis for NTD.

Provided in the table below is the National NTD Disease specific goals and objectives.

Table 7: Summary of NTD disease specific goals and objectives

PROGRAMME AND	NATIONAL GOAL	OBJECTIVES	STRATEGIES/	DELIVERY
GLOBAL GOALS			INTERVENTIONS	CHANNELS
1. Lymphatic Filariasis Elimination Goal: To eliminate LF as public health problem by 2020	To eliminate LF as a public health problem by 2020.	To reduce and interrupt transmission of LF by 2020. To prevent and reduce disability in affected persons through disability alleviation and appropriate management	Annual mass drug administration with Ivermectin and Albendazole medicine to all at risk population . Vector control (LLIN). Surveillance activity for areas that are undergoing Transmission Assessment Survey (TAS) Lymphodema management. Hydrocele surgery BCC (Behavioural Change and Communication)	Use of CDI Structure
2. Onchocerciasis Elimination Goal: To eliminate onchocerciasis with CDI and other effective interventions by 2025.	To eliminate onchocerciasis as a public health problem by 2020	To achieve 100% geographical coverage and maintain 80% therapeutic coverage in the transmission zones To eliminate transmission of onchocerciasis in 10 states by 2017.	Annual treatment with Ivermectin to the population at risk. Focal ground larviciding in established isolated vector breeding sites. Health education and promotion of behavioural change	Use of CDI Structure
3. Schistosomiasis Elimination Goal: Treat at least 75% of all school aged children and others at risk by 2020	To eliminate Schistosomiasis as a public health problem by 2020	To complete mapping by 2015 To establish implementation structures in all 36 States and FCT To achieve at least 75% therapeutic coverage in implementing LGAs by 2020	Mass Drug Administration in the school-aged children Health education and promotion of behavioural change Improvement in water supply and sanitation Foci control of snail intermediate hosts	School Health programme, Community structures (CDI) for non-enrolled school children.

4. Soil Transmitted Helminths Elimination Goal: Treat at least 75% of all school aged children and others at risk by 2020	To eliminate Soil Transmitted Helminths as a public health problem by 2020	To complete mapping by 2015 To establish implementation structures in all 36 States and FCT To achieve at least 75% therapeutic coverage in implementing LGAs by 2020	MDA with Albendazole/ Mebendazole in the school age population and high risk communities Health education and promotion of behavioural change Improvement in water supply and sanitation	School Health Programme, Community structures (CDI) for non-enrolled schooled children
5. Trachoma Elimination Goal: Eliminate as blinding disease by 2020.	To control blinding trachoma through the SAFE strategy by the year 2020	To complete mapping of trachoma by 2015 To eliminate blinding trachoma through SAFE strategy by 2020	Health education and promotion of behavioural change Improved water supply for personal hygiene Personal hygiene reinforcing face washing Mass Drug Administration with Azithromycin of entire identified at risk communities Surgery of trichiasis cases Surveillance activity for areas that are undergoing impact assessment.	Use of CDI Structure
6. Leprosy elimination Goal: Early diagnosis and treatment with MDT, elimination of leprosy as a public health problem at national by 2015, and then elimination at sub-national levels	To reduce the prevalence and socio-economic burden associated with leprosy to such a level that it is no longer a public health problem	To ensure early case detection such as the rate of new cases with grade 2 disabilities per 100,000 population is reduced by at least 35% by end of 2015 compared to the baseline at the beginning of 2010 To provide comprehensive care such that <5% of patients develops	Early case finding and proper treatment BCG Vaccination Strengthen leprosy control activities in areas with high proportions of grade 2 disability and children, among new cases Promote the use of community-based rehabilitation to improve	Hospital/ Facility - Based case management

		alia a la ilita con la il ancon	the graphs of the of	1
		disability while on	the quality of life of	
		treatment	persons and families	
			affected by leprosy	
		To provide health		
		education and	Focused integration of	
		counseling to ensure	leprosy control into the	
		>95% and >85%	general care services,	
		treatment completion	this will involve	
		rates among PB and	designated skin clinic	
		MB patients	days in designated	
		respectively	facilities	
		To ensure 100% MDT	Increased surveillance	
		coverage for all	for resistant strains of	
		patients in need of	M leprae	
		MDT	I I I I I I I I I I I I I I I I I I I	
		ועוטו	Apply cost offsetive	
		To analyze the start	Apply cost-effective	
		To ensure that all	advocacy and	
		leprosy rehabilitation	communication	
		needs are	methods to improve	
		mainstreamed into the	community awareness,	
		existing socio-	acceptance and	
		economic and physical	involvement to combat	
		rehabilitation services	stigma and	
		at the State and	discrimination against	
		National levels	persons and families	
		National levels	•	
			affected by leprosy	
			Institute effective	
			referral system from	
			peripheral health	
			facilities to designated	
			skin clinics and referral	
			centers	
			Household contact	
			tracing	
			Doot MDT	
			Post MDT	
	En la cone	· · · ·	surveillance.,LT	11 9 1/ = 00:
7. Human African	Elimination of HAT	To develop and	100% mapping for HAT	Hospital/ Facility -
Trypanosomiasi	from Nigeria by	implement systematic	in all target states	Based case
s Elimination	2020.	surveillance activities		management
<u> </u>		as well as integrated	Surveillance and case	
Goal: Eliminate as a		intervention packages	reporting.	
public health		for Trypanosomiasis		
problem by 2017		prevention and control	Health promotion and	
,		and ensure that HAT is	Education.	
		eliminated from Nigeria		
		by 2020.	Case detection and	
		by 2020.	management protocols.	
			management protocols.	
			Integration of HAT	
			Integration of HAT	

	T	T	T	
			surveillance and	
			notification into IDSR.	
			Taninia a and as taninia a	
			Training and re-training	
			of HAT focal persons	
			and medical personnel	
			on case detection and	
			management	
			Establishing and	
			maintaining sentinel	
			site	
8. Buruli Ulcer	To reduce the	To increase case	Early and community	Hospital/ Facility -
	morbidity, disabilities	detection rate of non	based case detection	Based case
Control	and socio-economic	ulcerative form to 80%		management
Goal: Early detection	consequences		Confirmation of cases	
and early treatment	caused by the	To provide treatment		
for effective control;	disease by 2020	for all active cases of	Case management	
increasing		Buruli ulcer detected by	(antibiotics, surgery and	
surveillance and		passive case detection	prevention of	
control		passive dase detection	disabilities)	
		To provide	disabilities)	
		rehabilitation for 10% of	Advocacy, social	
			mobilization and	
		patients with disabilities		
		caused by Buruli ulcer	partnership	
		detected	Otto and a site of the selft	
		T. (Strengthening health	
		To train 80% of health	structures	
		workers operating in		
		areas where the	Supervision, monitoring	
		disease is endemic	and evaluation	
		To encourage scientific	Staff training	
		research focusing on		
		epidemiology,		
		diagnosis, treatment		
		and prevention of Buruli		
		ulcer		
9. Guinea Worm	Strengthen	As a WHO certified	Passive surveillance	Village Based Health
Eradication	surveillance systems	GWD free nation,	activities all over the	Workers (VBHW)
ETAUICALIUII	to maintain the	establish mechanisms	country.	through the LGA
Goal: Nigeria is now	guineaworm free	for containing		Coordinators
GW free	status of the country	transmission	Community	
			participatory	
			surveillance strategy	
			(CPSS)	
			Cash reward scheme.	
			2 2 2 2 2 2 2 2 2 2 2 2 2 2 2 2 2 2 2 2	
			Rumour investigation,	
			documentation and	
			reporting.	
]			

			T	
			HSAM (health	
			education, advocacy	
			and social mobilization)	
			Provision of safe water	
			supply and	
			rehabilitation of broken	
			down sources in NIGEP	
			target and at risk	
			villages.	
			Case management and	
			containment strategy.	
10.Rabies	To prevent the	To determine the	Administration of	Hospital based care
	mortality due to	disease burden of	human antirabies	
Goal: To control	rabies by 100% by	rabies by year 2016	vaccine (H-ARV)	
rabies	the year 2020			
		To prevent the mortality	Administration of	
		due to rabies by 100%	Human Rabies	
		by the year 2020	Immunoglobulin (HRI)	
11. <u>Leishmaniasis</u>	To reduce the	To determine disease	Early and community	Home base and
Goal: To control	morbidity, disability and mortality due to	burden by year 2016	based case detection	hospital care
leishmaniasis	leishmaniasis	To reduce the	Case management	
ioioiiiiiaiiaoio	icisi ii iai ia sis	morbidity, disability and	(topicals and infusions,	
		mortality by 80% by	surgery and prevention	
		year 2020	of disabilities)	
	To reduce the	To determine disease	Early and community	Hospital/ facility
12. <u>Yaws</u>	morbidity, disability	burden by year 2016	based case detection	based care
Goal: To control	and mortality due to			
yaws	yaws	To reduce the	Confirmation of cases	
		morbidity, disability and		
		mortality by 80% by	Case management	
		year 2020	(antibiotics, surgery and	
			prevention of	
			disabilities)	
13. <u>Dengue</u>	To reduce the	To determine disease	Case management	Home base and
·	morbidity and	burden by year 2016	(treatment based on	hospital care
Goal: To control	mortality due to		presenting symptoms)	
dengue fever	dengue	To reduce the morbidity		
		and mortality by 80%		
		by year 2020		
14. Mycetoma	To reduce the	To determine disease	Early and community	Hospital/ facility
	morbidity, disability	burden by year 2016	based case detection	based care
Goal: To control	and mortality due to	T	O o firm f	
mycetoma	mycetoma	To reduce the	Confirmation of cases	
		morbidity, disability and	0	
		mortality by 80% by	Case management	
		year 2020	(antibiotics, surgery and	
			prevention of	
			disabilities)	

2.2. NATIONAL MILESTONES

Table 8.1: LF Milestones

	Indicators	2015	2016	2017	2018	2019	2020
1	Completed mapping of LF and determined LF endemic areas and the population at risk	774 (100%)					
2	Begun implementation of LF MDA in districts requiring LF MDA including loiasis co-endemic areas	558 (100%)					
3	achieving100% geographical coverage in LF endemic districts	558 (100%)					
4	Major urban areas with evidence of LF transmission under adequate MDA (LGA coverage more than 65%)	371 (90%)	411 (100%)				
5	Conducted more than 5 rounds of MDA in endemic IUs with LGA coverage more than 65% and stopped MDA in LF endemic IUs under WHO criteria	94	133 (22.7%)	227 (38.7%)	360 (61.3%)	558 (100%)	
6	Conducted first TAS activities in LF endemic IUs after at least 5 rounds of MDA	30 (5.1%)	99 (16.9%)	129 (22%)	228 (38.8%)	357 (60.8%)	558 (100%)
7	Conducted and Passed at least 2 TAS activities in IUs	29 (4.9%)	29 (4.9%)	98 (16.7%)	127 (21.6%)	225 (38.3%)	352 (60%)
8	Started passive surveillance and vector control activities in IUs.	29 (4.9%)	29 (4.9%)	98 (16.7%)	127 (21.6%)	225 (38.3%)	352 (60%)
9	Proportion and number of IUs where there is full coverage of	89	173	243	294	480	774
פ	morbidity- management services and access to basic care	(11.5%)	(22.4%)	(31.4%)	(38%)	(62%)	(100%)
10	Proportion and number of IUs where 75% of hydrocele cases	78	147	204	294	480	774
10	benefitted from appropriate surgery	(10%)	(19%)	(26%)	(38%)	(62%)	(100%)

Table 8.2: Oncho Elimination Milestones

	Indicators	2015	2016	2017	2018	2019	2020
1	Completed mapping/delineation of oncho and determined oncho endemic areas and the population at risk	774 (100%)					
2	Begun implementation of oncho MDA in districts requiring MDA including loiasis co-endemic areas	473 (100%)					
3	achieving100% geographical coverage in Oncho endemic districts	468 (99%)	473 (100%)				
4	Conducted more than 10 rounds of MDA in endemic IUs with LGA coverage more than 65%	418 (88%)	418 (88%)	418 (88%)	418 (88%)	418 (88%)	418(88%)
5	Conducted Phase 1a Epid evaluation activities in oncho endemic IUs after at least 10 rounds of MDA	118 (25%)	118 (25%)	177 (38%)	177 (38%)	200 (42%)	230 (49%)
6	Conducted and Passed epidemiological and entomological assessment in IUs	0 (0%)	0 (0%)	29 (6%)	29 (6%)	118 (25%)	177 (38%)
7	Proportion and number of IUs where treatment has been stopped	0 (0%)	0 (0%)	0 (0%)	0 (0%)	0 (0%)	177 (38%)

Table 8.3: SCH Elimination Milestones

	Indicators	2015	2016	2017	2018	2019	2020
1	Completed mapping of SCH and determined areas above intervention threshold and the Endemic population	774 (100%)					
2	Begin implementation of school-based/community-based treatments in Endemic LGAs	302 (46%)	571 (86%)	661 (100%)			
3	Achieving100% geographical coverage in SCH Endemic LGAs	302 (46%)	571 (86%)	661 (100%)			
4	Conducted 3-5 years of consecutive treatments in all Endemic LGAs with LGA coverage more than 75%	77 (12%)	154 (24%)	250 (38%)	400 (61%)	500 (76%)	661 (100%)
5	Conducted first impact assessment activities in at least 50% of SCH Endemic LGAs after at least 3 years of consecutive treatments		12(32.4%)	15(40.5%)	15(40.5%)	15(40.5%)	24(64.8%)
6	Endemic LGAs achieving moderate morbidity control	481 (73%)	661 (100%)				
7	Endemic LGAs achieving advanced morbidity control	481 (73%)	661 (100%)				
8	Endemic LGAs achieving elimination of transmission	0 (0%)	0(0%)	0(0%)	0(0%)	77 (12%)	154 (24%)

Table 8.4: STH Elimination Milestones 2015-2020

	Indicators	2015	2016	2017	2018	2019	2020
1	Completed mapping of STH and determined areas above intervention threshold and the Endemic population	774 (100%)					
2	Begin implementation of school-based/community-based treatments in Endemic LGAs	482 (100%)					
3	Achieving100% geographical coverage in STH Endemic LGAs	482 (100%)					
4	Conducted 3-5 years of consecutive treatments in all Endemic LGAs with LGA coverage more than 75%	77 (16%)	154 (32%)	250 (52%)	350 (73%)	400 (83%)	482 (100%)
5	Conducted first impact assessment activities in at least 50% of STH Endemic LGAs after at least 3 years of consecutive treatments	9(24.3%)	12(32.4%)	15(40.5%)	15(40.5%)	15(40.5%)	24(64.8%)
6	Endemic LGAs achieving moderate morbidity control	482(100%)					
7	Endemic LGAs achieving advanced morbidity control	482(100%)					

Table 8.5: Trachoma Milestones

Indicators	2015	2016	2017	2018	2019	2020
Completed mapping of trachoma and determined areas above intervention threshold and the target population	257 (100%)					
Begun implementation of community-based treatments in target districts	51 (72%)	53(75)	70(100%)			
Achieved 100% geographical coverage in trachoma target districts	51 (72%)	53(75%)	70(100%)			
Conducted 3-5 rounds of treatments in target districts with LGA coverage more than 75%	27 (42%)	42 (65%)	52 (80%)	70 (100%)		
Conducted first impact assessment activities in trachoma target districts after at least 3 rounds of treatments	16(25%)	31 (44%)	34 (49%)	64 (91%)	64 (91%)	70(100%)
Started passive surveillance in IUs.		16 (25%)	31 (44%)	34 (49%)	64 (91%)	70(100%)
Proportion and number of target districts where there is full coverage of case-management services	146 (61%)	180 (76%)	197 (83%)	237 100(%)		
Target LGAs achieved elimination of blinding trachoma	16 (25%)	31 (44%)	34 (49%)	64(91%)	64(91%)	70 (100%)

Table 8.6: IDM MILESTONES ,2015-2020

Indicators	2015	2016	2017	2018	2019	2020
Active Case detection in 100% of Highly endemic LGAs	9 (50%)	18 (100%)				
Passive case detection in 100% of other endemic LGAs	9 (47%)	19 (100%)				
Manage all patients in peripheral health facilities	18 (26%)	19 (52%)	37 (100%)			
Refer severe and complicated cases for management at district hospitals and reference centres	18 (26%)	19 (52%)	37 (100%)			
Achieved 100% geographical coverage of SAFE in trachoma target LGAs	6(41%)	9 (61%)	11 (80%)	14 (100%)		
Achieved 100% treatment coverage of identified HAT and leprosy cases	5(13%)	10 (26%)	14 (39%)	37 (100%)		
Achieved 100% treatment coverage of identified cases for other CM-NTDs	5(13%)	19 (52%)	24 (65%)	29 (78%)	37 (100%)	
Started passive surveillance in at least 50% of target LGAs for CM-NTDs targeted for elimination (HAT, Leprosy)	No (%)	No (%)	No (%)	No (%)	37 (100%)	
Started sentinel site surveillance in at least 50% of target LGAs for for CM-NTDs targeted for elimination (HAT, Leprosy)	No (%)	No (%)	No (%)	No (%)	No (%)	37 (100%)
Target LGAs that sustained elimination of leprosy and achieved elimination of HAT	No (%)	No (%)	No (%)	No (%)	No (%)	37 (100%)

PART THREE: OPERATIONAL FRAMEWORK

The operational framework component of this NTD master plan describes how Nigeria will in practice implement the planned activities. It also explains what the country's capacity needs are, how resources will be mobilized, how potential risks will be addressed, scale-up strategy, verification and assessment of disease elimination and how the sustainability of the project achievements will be ensured. Through experiences from implementing the previous master plan, this part explains clearly how the programme outcomes will be attained.

The operational plan has been produced in consultation with all stakeholders in order to allow wide coverage of the programme, harmonize and align available resources, avoid duplication of activities and waste of resources and to yield desired results even within the existing constrained resources for NTD control.

3.1. SCALING UP ACCESS TO NTD INTERVENTIONS AND TREATMENT AND SERVICE DELIVERY CAPACITY

This section provides a detailed description of the activities that forms the basis for scaling up of the NTD control programme. Based on the WHO manuals: 'Preventive chemotherapy' and 'Approaches to implementation of integrated NTD programmes', the guidelines on case management diseases, and disease-specific guidelines, the following three packages of interventions are recommended by WHO:

- Preventive chemotherapy;
- Case management/chronic care;
- Transmission control (which includes vector and reservoir control as well as improvements in sanitation and water quality and supply, environmental manipulation).

Mass drug administration, case management and transmission control are the main strategies that will be used to achieve the stated goals and objectives in the control of NTDs in Nigeria. NTDs that share the same strategy have been put together in packages and a summary of the contents of this information in are presented in separate tables.

3.1.1 Scaling up preventive chemotherapy interventions

Preventive chemotherapy is a package of activities for mass distribution of drugs to target populations. A brief description of the interventions and details on the package of activities are shown on the table below. Depending on the types of diseases targeted and their overlaps there will be variations in types and numbers of the drug combinations distributed at a particular time.

The table below provide detail packages of mass drug administration.

Table 9: Types of mass drug administration

Cross-cutting	Delivery	Timing of	Disease	Requirements	Target	Other mass
MDA types	channels	treatments	Combination		(districts	disease
) - list	control
						interventions
MDA1 One	Community-	Annually	Lymphatic	- Training of		EPI
annual round	based		Filariasis,	health	MDA1=	campaigns,
of MDA	campaigns/		Onchocerci	personnel;	543	ITN
ivermectin and	CDTI.		asis,	- Training of	LGAs	distribution
albendazole;				teachers &		and re-
				community		treatment

Cross-cutting	Delivery	Timing of	Disease	Requirements	Target	Other mass
MDA types	channels	treatments	Combination		(districts	disease
) - list	control
						interventions
				volunteers;	TI=361	
TI, School-		Annually		- Social	LGAs	Home
based				mobilization;		management
treatment with	School-		Schistoso	Supervision;		of Malaria
(PZQ &	based		miasis,STH		T2=228	and
ALB/MBD).	campaigns.			-Production of	LGAs	
				tools;		Vitamin A
T2				- Logistics for	MDA3=1	supplement
				drug	25LGAs	
T3 ALB/MBD).		Bi-annually		distribution	T3= 121	
	School-		Schistosomi	and	LGAs	
	based		asis	managemen	MDA4=5	
	campaigns			t.	7 LGAs	
			STH			
MDA4 One						
annual round of						
MDA with						
Azithromycin;		Annually	Trachoma			
	Community					
	Based					

Legend

MDA1 = Ivermectin + Albendazole

T1 = Praziquantel + Albendazole or Praziquantel +Mebendazole

T2 = Praziquantel only

MDA3 = Ivermectin only (CDTI)

T3 = Albendazole or Mebendazole only

MDA4 = Azithromycin only

Table 10: Activities for strategic priority 1 –Scale up Access to PCT interventions

Activity	Details (sub-activities)	Time frame	Resources needed
Strategic objective 1: S	cale up an integrated preventive chemothe	rapy, including ac	ccess to interventions for
`lymphatic filariasis, so	il transmitted helminthiasis, onchocerciasis	s, schistosomiasis	and trachoma
Procurement of	-Identify reliable sources of NTDs	Annually	Training modules,
medicines	control drug		Personal, Transport,
			Equipment/materials
	-Develop & Submit Reapplications for		
	PCT drugs		
	-Procure Mectizan (average of 280 million tablets annually)		
	-Procure Albendazole (average of 90 million tablets annually)		
	-Procure praziquantel (average of 75		

	million tablets annually)		
	million tablets annually)		
	-Procure Mebendazole (average of 30		
	million tablets annually)		
	-Procure Zithromax (average of 20		
	million tablets annually)		
	-Clear Drugs at Port		
	C		
	-Store Drugs		
	- Conduct feasibility study on the		
Delivery of PCT	available storage facility at state and		
Medicines	LGAs		
	-Training on drug supply chain		
	management		
	-Coordinate delivery to States, LGAs		
	and Communities		
Conduct	-Advocate for inclusion of all NTDs	First and	Training modules,
Sensitization and	control in curricula of Health training	second	Personal, Transport,
mobilization to	schools	quarter of	Equipment/materials
improve participation		2015	
	-Identify major training needs for NTDs	Annually	
	control in Nigeria.	Subsequently	
	- Build capacity of NTD personnel at all		
	levels of implementation and		
	Surveillance.		
	- Carry out refresher training for health		
	workers for management of NTDs		
	disabilities.		
	Training of ashael to ash are for ash are		
	- Training of school teachers for school based de-worming campaigns.		
Conduct mapping of	-Mapping of Schisto/ STH and LF in	3 rd and 4 th	Training, Personal,
NTDs	Adamawa, Borno, Ekiti (STH)and Yobe.	quarter	Transport,
	Manning of Lagrange in 105 LOA		Equipment/materials
	-Mapping of Loa loa .in 195 LGAs		
	-Delineation of ivermectin treatment		
	areas in Bayelsa, Rivers, Edo, Ebonyi,		
	Borno, Bauchi, Delta,Lagos, Oyo,Ogun		
Build capacity for	and AkwaibomStrengthen the existing drug	1 st - 4 th	Personal, Transport,
PCT interventions at	management system at all levels.	quarter	Equipment/materials
all levels		Annually	1-1-3-1-3-1-3-1-3-1-3-1-3-1-3-1-3-1-3-1
	- Maintain an efficient and sustainable	Subsequently	
	drug clearance, storage and distribution		

	system.		
Conduct MDA for	- Train personnel for NTDs at State,	Annually	Personal, Transport,
PCT; Report and	LGAs and community levels		Equipment/materials
record PCT activities			
	-Community Mobilization Meetings &		
	campaigns		
	-Distribution of drugs & commodities to		
	community members		
	-Registration of Community members		
	registration of community members		
	-Collection of treatment & training data		
	3		
	-Collation of data		
	-Preparation of periodic reports		
Conduct advocacy	-Develop plans for advocacy Visits	Annually	Personal, Transport,
Visits to Policy	-Secure needed logistics		Equipment/materials
Makers	-Meet with Policy Makers		
	-Follow up on commitment secured		

3.1.2 Scaling up NTD Case management Interventions

The case management package of activities includes identification (active and passive case finding) and management of patients of a specific NTD. Based on the targeted NTDs and the overlap in their requirements, the package of activities is summarized on table 12.

The algorithm in annex 2.16 shows co-endemicity of NTDs controllable mainly by case management interventions in Nigeria. This format is based on groups of states having the same co-endemic CM-NTDs.

Table 11: Activities for case management interventions

Activity	Details (sub-activities)	Time frame	Resources needed
Strategic Objective 2:	Scale up integrated case-management-ba	sed disease interventi	ons, especially the
following: leprosy, leis	hmaniasis, buruli ulcer, lymphoedema, trid	chiasis, guineaworm d	isease, yaws, rabies,
dengue and mycetom	a		
Advocacy,	Engagement of advocacy champions	2015	Logistics, Transport,
Sensitization/resourc	Engagement of advecacy champions	20.0	Refreshment, Hall,
e mobilization	Development of advocacy tools	2015	7.33, 7,
	Advocacy visit to key stake holders	Annually	
	Sensitization visit to policy makers	Annually	
	Advocacy and social mobilization in selected States	Annually	
Strengthening	.Identification of new partners	2015 – 2017	Logistics, Transport,
partnership			Refreshment, Hall,
. ,	.Stakeholders meeting	Annually	Stationery
		Annually	-

	. Joint activities with stakeholders		
Inter/Intra-sectorial	. Regular divisional meetings	Monthly	Logistics, Transport,
collaboration			Refreshment, Hall,
	. Regular task force meeting	Annually	Stationery
		Annually	
	. Programme review meetings at the		
	states, zones and National	Annually	
	.Regular Steering committee meetings		
Health promotion and	. Integration of NTDs into health	2015 -2017	Logistics, Transport,
education	education and promotion activities at		Refreshment, Hall,
	the FMoH		Stationery
	. Development, production and	2015 -2017	
	distribution of IEC materials		
	Production and distribution of branded	Annually	
	items for NTDs		
	Dec les TV/ es l'es es la les essertes es	NA d. l	
	Regular TV/ radio and documentary on	Monthly	
Consoity building	NTDs	Appually	Logistics Transport
Capacity building	Training and retraining on the following	Annually	Logistics, Transport, Refreshment, Hall,
(Training and re- training/	(epidemiological Survey, CM, treatment, data management, micro		
procurement, Quality	planning, and drug supply chain		Stationery
control for drug and	management		
commodity supplies)	management		
Mapping/Epidemiolo	Procurement of survey materials	2015 - 2017	Logistics, Transport,
gical surveys	1 Todarement of Sarvey materials	2010 2011	Refreshment, Hall,
giodi odi voyo	Conduct epidemiological survey		Stationery,
	Community opinion of the control		Diagnostic materials
Surveillance	Training on routine surveillance with the	2015 - 2017	Logistics, Transport,
	IDSR form		
	Prompt rumour reporting and	Annually	
	investigation		
Passive case finding	Training on routine surveillance with the	2015 - 2017	Reporting forms
	IDSR form		
	Procurement and distribution of NTD	Annually	
	surveillance materials		
Active case finding	Procurement and distribution of	Annually	Logistics, Transport,
	necessary tools for case search		Stationery
	Promote integration with other disease	Annually	
December (1944)	control programme	D'	1
Promotion of WASH	Production of IEC materials	Biannually	Logistics, Transport,
	Advances for a few sections and	A manually :	Refreshment, Hall,
	Advocacy for safe water supply	Annually	Stationery
	Advocacy to line Ministries	Appually	
Supervision	Advocacy to line Ministries Training of M & E personnel	Annually Annually	Logistics, Transport,
Super vision	Training of the C personner	Airidally	Refreshment, Hall,
		1	Ronosiment, Hall,

		1	
	Development, production and	Annually	Stationery
	distribution of supervisory tools	A	
	Conduct in process and and process	Annually	
	Conduct in-process and end-process supervisory visits		
Medical treatment	Procurement or application for donation	Annually	Logistics, Transport,
	of CM drugs (Anti rabies vaccine,		Stationery, Drugs,
	Efflonithine, MDT, NECT, Penicillin,		Personnel
	Rifampicin and Streptomycin,		
	Tetracycline Eye Ointment, Zithromax, Peadeatric Oral Suspension,		
	Meglumine antimoniate, Sodium		
	stibogluconate, Lipsonal amphotericin,		
	Paromomycin, Pentamidine,		
	Miltefosine)		
	Delivery of IDM drugs	Annually	
Surgery	Identify cases for surgery	Annually	Logistics, Transport,
		Annually	Surgical
	Conduct selected surgeries for		equipment's,,
	hydrocele, BU, Leprosy, and trichiasis		Stationery, Personnel
Prevention of	Training and retaining of Health	Annually	Personnel, Logistics,
disability	personnel to Improve suspicion index	0 - 4-1	Stationery,
	Improved Dublicity	Quartely	Consumables
	Improved Publicity		
	Equip selected health facilities to act as	Biannually	
	centers for prompt case management	Diamira	
Integrated vector	Collaboration with NMCP on distribution	Annually	Personnel, Logistics,
management/	of nets and other disease programmes		Transport,
reservoir control	on vector control		equipment's and
		2017 -2020	materials
	Mollusciciding of water bodies		
		Annually	
	Inter sectorial collaboration with other		
	line ministries especially Water		
	Resources to modify dams and reduce vectors		
Data	Training and retraining of personnel at	Annually	Logistics, Transport,
management/quality	all levels	0045	Refreshment, hall,
assessment	Procurement of computers and hard	2015	personnel, equipments and
	drives		materials Stationery
		2015	,
	Production and distribution of data		
Impact studies	collection forms Identification of study sites	Annually	Personnel, training
past studios	identification of olday office	, unidally	modules, Logistics,
	Production of tools for impact studies	2015	Secretariat,
	,		Refreshment, Hall,
	Training of personnel	Annually	Stationery
	Conduct impact studies	Annually	
Operational research	Identification of research needs	Annually	Personnel, Materials,
- F 2. 2. 2. 2. 2. 2. 2. 2. 2. 2. 2. 2. 2.			,,

Training of personnel	Annually	logistics, equipment's an d materials
Procurement of research materials	Annually	
Conduct operational study	Annually	

The case management and chronic care is showcased in table 12. The targeted NTDs are listed, with the requirements. Some of the items cut across the listed NTDs.

Table 12: Package 3.2: Case management and chronic care.

Cross-cutting	NTDs targeted	Requirements	Other non-NTD
interventions		-	opportunities for integration
Advocacy, Sensitization/resource mobilization	GW, Leprosy, Yaws, HAT, BU, Trichiasis, Human antirabies vaccine (HARV), Rabies Immunoglobulins, Ecch, Cyst, LF (hydrocele and lymphoedema), Other Zoonotic Diseases	IEC Materials,	Capacity building for the legislative
Strengthening partnership	GW, Leprosy, Yaws, HAT, BU, Trichiasis, Human antirabies vaccine (HARV), Rabies Immunoglobulins, Ecch, Cyst, LF (hydrocele and lymphoedema), Other Zoonotic Diseases		Enlightenment
Inter/Intra-sectorial collaboration	GW, Leprosy, Yaws, HAT, BU, Trichiasis, Human antirabies vaccine (HARV), Rabies Immunoglobulins, Ecch, Cyst, LF (hydrocele and lymphoedema), Other Zoonotic Diseases	Meetings, Stationary,	Sharing of data and information
Health promotion and education	GW, Leprosy, Yaws, HAT, BU, Trichiasis, Human antirabies vaccine (HARV), Rabies Immunoglobulins, Ecch, Cyst, LF (hydrocele and lymphoedema), Other Zoonotic Diseases		Health promotion week
•		Stationery, Hall, training modules, facilitators	Pharmaceutical department drug supply chain training

	l		
	lymphoedema), Other		
	Zoonotic Diseases		
Mapping/Epidemiological	Leprosy, Yaws, HAT, BU,	Diagnostic tools,	IDSR
surveys	Trichiasis, Human antirabies	personnel, vehicles,	
,	vaccine (HARV), Rabies	-	
	Immunoglobulins, Ecch, Cyst,	logiotico, arago	
	1		
	LF (hydrocele and		
	lymphoedema), Other		
	Zoonotic Diseases		
Surveillance	GW, Leprosy, Yaws, HAT,	personnel, vehicle,	IDSR
Garvamarios	I	logistics	DOIL
		logistics	
	antirabies vaccine (HARV),		
	Rabies		
	Immunoglobulins, Ecch, Cyst,		
	LF (hydrocele and		
	lymphoedema), Other		
	Zoonotic Diseases		
Descine and Callin		nananal seleti	IDD
Passive case finding	GW, Leprosy, Yaws, HAT,	personnel, vehicle	IPD
	BU, Trichiasis, Human		
	antirabies vaccine (HARV),		
	Rabies		
	Immunoglobulins, Ecch, Cyst,		
	LF (hydrocele and		
	\ ,		
	lymphoedema), Other		
	Zoonotic Diseases		
Active case finding	Leprosy, Yaws, HAT, BU,	personnel, vehicle,	
	Trichiasis, Human antirabies	logistics	
	vaccine (HARV), Rabies		
	Immunoglobulins, Ecch, Cyst,		
	1		
	\ ,		
	lymphoedema), Other		
	Zoonotic Diseases		
Promotion of WASH	GW, Leprosy, Yaws, HAT,	IEC, Personnel,	National hand
	BU, Trichiasis, Human		washing days
	antirabies vaccine (HARV),		,
	Rabies		
	Immunoglobulins, Ecch, Cyst,		
	LF (hydrocele and		
	lymphoedema), Other		
	Zoonotic Diseases		
Medical treatment	Leprosy, Yaws, HAT, BU,	Drugs, medical doctors	Capacity building
	Trichiasis, Human antirabies	_	
		and supervision.	the district level.
	, ,,	and Supervision.	and district level.
	Immunoglobulins, Ecch, Cyst,		
	LF (hydrocele and		
	lymphoedema), Other		
	Zoonotic Diseases		
L		•	

Surgery	Leprosy, BU, Trichiasis, LF (hydrocele and lymphodema)	Refresher and retraining of medical doctors and nurses; Surgical kits, dermatome and mesh graft (for skin grafting); Hospital facilities or appropriate basic facilities with good surgical facilities; Follow-up and supervision.	for basic surgery skills at the district level.
Morbidity Management	Leprosy, BU, Trichiasis, LF, (hydrocele and lymphoedema)	Refresher and retraining	for basic surgery skills at the
Prevention of disability	Leprosy, BU, Trichiasis, LF (hydrocele and lymphoedema)	l .	
Integrated vector management/ reservoir control	HAT, BU, Trichiasis, LF	personnel, LLITNs, Abate,	LLITN distribution by NMCP
Data management/quality assessment	GW, Leprosy, Yaws, HAT, BU, Trichiasis, Human antirabies vaccine (HARV), Rabies Immunoglobulins, Ecch, Cyst, LF (hydrocele and lymphoedema), Other Zoonotic Diseases		HMIS
Impact studies	GW, Leprosy, Yaws, HAT, BU, Trichiasis, Human antirabies vaccine (HARV), Rabies Immunoglobulins,Ecch, Cyst,	personnel, logistics and diagnostic kits	

	LF (hydrocele lymphoedema), Zoonotic Diseases	and Other				
Operational research	GWD,Leprosy, Yaws, BU, Trichiasis, Rabies Cyst, LF Complic Other Zoonotic Disease	s,Ecch, ations,	-	_	Academ hed works	nia/publis research

3.1.3 Scaling Up NTD Transmission Control Interventions

NTD transmission control activities are cross-cutting for both vector-borne diseases and other diseases. In effect, transmission control interventions are complementary to preventive chemotherapy and case management and, as such, they need to be conducted in all NTD endemic areas. These also include PHASE activities as presented in tables 12 and 13

P - Preventive chemotherapy

• H - Health Education

A - Access to clean water

S - Sanitation Improvement

• E - Environmental manipulation

Table 12: Intervention packages for Transmission control

Cross-cutting interventions	Targeted NTDS	Requirements	Other non-NTD opportunities for integration
Mosquito and sand-fly control: Insecticide treated nets; Indoor residual spraying; Snail control Mapping of water bodies Use of mollucscide for treatment of water bodies Introduction of predators e.g ducks into water bodies Environmental management. Provision of motorize boreholes/potable water in rural communities Provision of VIP latrine Campaign on the vaccination of intermediate host of rabies	Lymphatic filariasis, Onchocerciasis, Leishmaniasis, Schistosomiasis, STH,GWD, HAT Rabies	LLINs DDT Plastering of walls Mollucside Aerial larviciding for water bodies	Malaria vector control; Integrated vector management (IVM). Water Agency (RUWASA) Line ministries such as SUBEB Ministry of Environment, Ministry of Education, Ministry of water resources, Ministry of science and technology, Veterinary department of ministry of Agriculture

Summary of key activities planned to be carried out for transmission control package as defined above.

Table 13: Activities for disease transmission control

Activity	Details (sub-activities)	Time frame	Resources needed		
Strategic objective 3: the targeted NTDs.	Strengthening integrated vector manage	ement and other "	PHASE" interventions for		
Provision of mollucscide, IRS and outdoor sprays	Forecast and procure mollucside, IRS/outdoor sprays Distribute spray equipment and chemicals	2016 and 2018	Transport for distributors Procure IRS/outdoor sprays and mollucscides. Training of health workers on the use of mollucscides		
Mosquito and sand- fly control: Insecticide treated nets;	Training of NTDs health team and community volunteers on the use of LLINs, IRS and personal hygiene	Anually	LLINs and health education, Training of Health workers		
Provision of VIP Latrines	Conduct advocacy to Ministries of Education, Environment and LGA Collaborate with SUBEB in the building of VIP latrines and toilets in selected schools/villages	2016 to 2020 in tranches	Procurement and distribution of VIP latrine		
Provision of motorized boreholes/potable water in rural communities	Collaborate with water agency (RUWASA) in the provision of boreholes and portable water in rural communities	2016 – 2020 in tranches	Advocacy visit and mobilization		
Use of predators in the reduction of intermediate host (snail)	Encourage and collaborate with LGAs and local communities to purchase Ducks and Geese	2015 – 2020 in tranches	Purchase of Ducks and Geese		
Campaign on basic hygiene (hand,/face washing, proper waste disposal etc	Conduct discussion in mass media on environmental control. Liaise with RUWASA on Sanitation. Production of IEC materials on WASH Advocate proper hand wash and hygiene among school children	2015 – 2020	Radio Airtime/hr TV Airtime/hr Development and printing of IEC material, sensitization visit on hand wash culture in schools		
Campaign on proper care and vaccination of pets such as Dogs and Cats	Campaigns using media houses etc	Annually	Sensitization and procurement/distribution of rabies vaccine		

3.2. PHARMACOVIGILANCE IN NTD CONTROL ACTIVITIES

This section provides information and details on preparedness of the national Pharmaco-vigilance system and NTD programme management to ensure satisfactory reporting and management of side effects and adverse events that may be linked to NTD interventions under the programme setting. In reference to the following guideline: WHO (2009 –Draft). *Management of serious adverse events following preventive interventions for the control of neglected tropical diseases: practical advice for national programme managers*, Geneva, World Health Organization. Geneva, this section also describes how NTDs control activities can be incorporated into the already existing pharmacovigilance system, particularly showing the list of existing forms used for reporting serious adverse effects.

The Nigeria Pharmaco-vigilance Programme was established in 2003. It is coordinated by the National Pharmaco-vigilance Centre (NPC) which is located in NAFDAC and collaborates with the Uppsala Monitoring Centre (UMC) and other national centers worldwide. NPC is responsible for monitoring the safety of all medicines in Nigeria. The National Pharmaco-vigilance Centre will be assisted as the case requires by a National Advisory Committee comprising of experts from various fields of health care. The National Pharmaco-vigilance Centre is responsible for providing reporting forms, collecting, evaluating and communicating the findings from ADR reports to the management of NAFDAC, who may communicate same to council for ratification.

NAFDAC uses the findings from the reports for making regulatory decisions on how to prevent or minimize the risk of ADRs in Nigeria. NAFDAC, through the National Pharmaco-vigilance Centre, may communicate their findings, recommendations and directives to appropriate organisations or individuals. These include, but are not limited to health professionals, pharmaceutical manufacturers, public health programmes within the Federal and State Ministries of Health, other public and private health institutions, the media and the public. On the integrated NTDs programme, the pharmacist occupies the unique position as the logistician for medicines to ensure that accurate forecasts are received from the various NTD specific programmes. He/she prepares the ordering and bidding of tenders for drug supplies to the various NTD programmes as well as ascertaining that medicines supplied to are of good quality, safe and efficacious as well as serve as the programme's focal/contact point for every adverse drug reaction observed. Reports of adverse drug reaction and events are submitted using the standardized forms through appropriate national channels. The pharmacist liaises with the National Pharmaco-vigilance Centre on feedbacks from the field as part of the programme's contribution to the National Pharmaco-vigilance Monitoring System. He requires appropriate training to function effectively and serve as a trainer for programme officers at lower levels of operation.

The activities to be implemented are identified in table below

Table 14: Activities for strengthening pharmaco-vigilance in NTD programmes.

Activity	Details (Sub-activities)	Timing/ Frequency	Resources needed
Strategic Objective :	Strengthening the reporting and	d response to severe	adverse events (SAEs) by
leveraging on-going ef	fforts to strengthen pharmacy-vigi	lance systems in States	
Adopt Guidelines &	Adopt guidelines for	2015 - 2016	Secretariat and logistic
Forms for	management and referral		support; printing
Management of	systems of Adverse Events		
Adverse Drug	Adopt forms for reporting of	January -	Secretariat and logistic
Reaction/ Events	Adverse Events	December, 2016	support; printing
Hold consultative	Introduction of and	Fourth Quarter 2016	Secretariat and logistic

meetings with, Food	harmonization	of	ADR&E	support; printing
and Drugs Services	reporting forms			
Dept., NAFDAC				
and other key				
stakeholders for the				
inclusion of NTDs in				
the Pharmaco-				
vigilance system				

3.3. STRENGTHENING CAPACITY AT NATIONAL LEVEL FOR NTD PROGRAMME MANAGEMENT AND IMPLEMENTATION

This section describes what is needed to strengthen the management and operational capacities of the NTD programme staff at various levels. The following guiding principles were used to achieve this:

- Leadership and governance: Structural reform within the health sector relating to NTD programmes and harmonization, alignment, oversight and regulation of interventions.
- Health workforce: Strengthening programme staff capacity (training needs to enhance human resources) for the purpose of the control activities. The category (e.g. laboratory diagnosis), level, type or number of training events required, and units involved in training is indicated;
- Medical products, vaccines and technologies: establish and enforce norms, standards, policies, reliable procurement practices for drug quality.
- Full contact details of NTD programmes at national level.
- An overview of existing capacity at national level for NTD Programme management and implementation against each of the points above. An indication is given on what improvement will be made where these are seen necessary.

A summary table is provided on the key activities planned to be implemented and the resources estimated needed (see table 15)

Table 15: Activities for Strengthening Capacity at National and Zonal Level and Programme Management

Activity	Details (Sub-activities) Timeframe	Resources needed
Strategic Objective 4: Strand implementation.	engthen capacity at national level for NTD progra	mme management
TRAININGS		
Training at national & zonal levels on PCTs & IDMs interventions	 Meetings with State Policy Makers & briefing of focal points Hold national training on development of State NTD plans Transmission Assessment Survey (TAS) training at national and zonal levels Monitoring, Evaluation, Supervision and Surveillance training Training of Health personnel on mHealth at national and zonal 	Telephone & Internet services, Secretariat and logistic support, transport, refreshments, hall and DSA

Activity	Details (Sub-activities)	Timeframe	Resources needed
Training on PCT	levels Trainings at national & zonal levels on NTD Data base management and TIPAC tools Training on LMIS (Logistic Management Information System) Integrated training of national and zonal level officers on diagnosis of Rabies, Leishmaniasis, mycetoma and Yaws. Training on rabies vaccine handling and distribution Training on maintenance of an	Annually	
interventions at State, LGA and community levels	 Fraining on maintenance of an efficient and sustainable drug storage and distribution system. Monitoring, Evaluation, Supervision and Surveillance training at the State, LGA and community level Training on LMIS (Logistic Management Information System) at the State, LGA and community level Training of Health personnel on mHealth at State and LGA levels Refresher training for health workers for management of NTDs disabilities. Re-orientation of NTD staff at State and LGA Training of school teachers for school based de-worming campaigns Conduct training workshop on 	Allilually	
	 Conduct training workshop on resource mobilization & management for NTD technical office Integrated training of state,LGA and health facility level officers on diagnosis of Rabies, Leishmaniasis, mycetoma and Yaws Training on rabies vaccine handling and distribution 		Personal, Transport, Equipment/materi als

Activity	Details (Sub-activities)	Timeframe	Resources needed
Training at national & zonal levels on resource mobilization & programme management	Training at zonal level on resource mobilization & programme management	2015 - 2018	Telephone & Internet services, Secretariat and logistic support, transport, refreshments, hall and DSA
Structural strengthening of National officers of the NTD programme and National reference laboratories for NTDs	Training of National officers of the NTD programme and National reference laboratories for NTDs	2016 - 2018	
Training on development of LGA NTD work plans at State level	 Communication with participants Meetings with State Policy Makers & briefing of focal points 	Annually	Telephone & Internet services, Secretariat and logistic support
WHO International NTD Program Managers Training	Participation at WHO International NTD Program Managers Training	Annually	Telephone & Internet services, Secretariat and logistic support
Training on Proposal and Report writing	Training on Proposal and Report writing	Annually	Telephone & Internet services, Secretariat and logistic support

Based on identified priority areas for initiating programme activities in sections above, a description of how expansion of NTD control activities will progress to attain total coverage by 2020 is represented in table 16 below (scaling up plan/scaling down plan).

Table 16: Scaling Up Plan

NTD	Total No	Total At Risk	2015 No Of	2016 No Of	2017 No Of	2018 No Of	2019 No Of	2020 No Of
	Of	Population	Districts And	Districts And	Districts And Total	Districts And	Districts And Total	Districts And
	Districts		Total	Total	Population To Be	Total Population	Population To Be	Total Population
	Requiring		Population To	Population To	Treated	To Be Treated	Treated	To Be Treated
	Mda		Be Treated	Be Treated				
PCT IMPLE	MENTATION	(MDA)	_					
LF			544	530	483	469	435	262
	557	118,306,096	96,156,050	96,332,719	89,825,637	89,389,194	85,593,896	54,991,921
Oncho			473	473	473	473	473	396
	473	42,966,736	36,065,592	36,973,415	37,904,120	38,858,281	39,832,267	33,255,108
Schisto			561	380	609	380	609	380
	661	43,544,818	37,365,731	24,913,947	41,728,087	26,170,947	43,855,271	28,964,459
STH			417	482	482	482	482	466
	482	44,064,527	39,190,422	43,681,552	44,754,129	45,853,608	47,715,470	46,312,823
Trachoma			52	60	51	25	21	8
	69	10,010,689	9,903,021	10,102,041	8,701,638	3,639,880	3,253,731	465,234
IDM IMPLEN	MENTATION							
HAT	0	150000	not known	not known	not known	not known	not known	not known
Leishmani	not known	not known	not known	not known	not known	not known	not known	not known
asis								
Buruli	not known	not known	not known	not known	not known	not known	not known	not known
Ulcer								
Leprosy	none	174,000,000	not known	not known	not known	not known	not known	not known
Yaws	not known	not known	not known	not known	not known	not known	not known	not known
RABIES	not known	not known	not known	not known	not known	not known	not known	not known
Mycetoma								

3.4. ENHANCING PLANNING FOR RESULTS, RESOURCE MOBILIZATION AND FINANCIAL SUSTAINABILITY

This section describes how the existing and planned systems for planning NTD activities at all levels continuously observed the prevailing trends in Health priorities, Financing and donor strategies. This led to the identification of best strategies of NTD resource mobilization, partnership building and financial sustainability. The objectives primarily aimed at generating adequate funding as well as establishing enabling environment that would suit resource mobilization for implementation of National master plan 2015-2020

Below is the description of the guiding principles for the achievement of the set objectives:

- Formulation of an annual operational plan for the control, elimination and eradication of target NTDs at national and sub – national levels in the country
- Incorporation of NTDs in planning at national and sub national levels
- Development of resource mobilization strategies for NTDs Programme in Nigeria
- Production and use of evidence for resource mobilization
- Establishment of reliable processes and systems to support mobilization
- Institution of good communication channels and information flow mechanisms
- Ensuring enabling and supportive environment
- Establishment of good accountability systems for resource monitoring and control.

As described in the above guiding principles, a summary table is provided below on the key planned activities for implementation to achieve the four strategic objectives for enhancing planning for results, resource mobilization and financial sustainability of National NTD programmes.

Table 17: Enhance planning for results, resource mobilization and financial sustainability of National NTD programmes.

Activity	Details (Sub-activities)	Timeframe/ Frequency	Resources needed
	ort States to develop integrated multi		
gender-sensitive annual op NTDs.	erational plans for the control, elimin	ation and eradio	ation of targeted
Hold national training on	Venue identification; Mobilize	January –	Secretariat and
development of State NTD	resources; Identify Facilitators; Hold	March 2015	logistic support
plans	training meeting		3
Conduct Stakeholders'	identification of key stakeholders;	January –	Secretariat and
Meetings in States for	Venue Identification; Hold meeting	March 2015	logistic support
adoption of State NTD plans			
Revise National annual	Identification of gaps; Holding of	Annually	Secretariat and
operational plan for NTDs	meeting		logistic support
control to make it gender-			
sensitive			
Revise National NTDs	Identification of gaps; SWOT	January –	Secretariat and
Master Plan	analysis and Holding of meetings	March 2015	logistic support
Conduct National	Venue identification, Identification of	March 2015	Secretariat and
Stakeholders Meeting for	key stakeholders and holding of		logistic support
adoption of the NTDs	meeting		
Master Plan	Marchael M. E. L. Mir. of A. I.	1	0
Development of Strategic	Meetings with Fed. Min. of Agric.,	January –	Secretariat and
frame work for Elimination	academia and Stakeholders,	December	logistic support

of Rabies in West Africa (RIWA)	production of framework, dissemination	2015				
Strategic Objective 2: Enhance resource mobilization approaches and strategies at national and						
sub-national levels for NTD						
Develop an NTD Resource Mobilization Guide	Identification of Facilitators & Resource; Development of Guide; Production of Guide	January – April 2015	Secretariat and logistic support; printing			
Conduct training workshop on resource mobilization & management for NTD technical officers	Venue identification; Mobilize resources; Identify Facilitators; Hold training meeting	January – April 2015	Secretariat and logistic support			
Hold sensitization and resource mobilization workshops for identified prospective funders including philanthropists	identification of key partners; Venue Identification; Hold meeting; Follow up visits on pledges	Annually	Secretariat and logistic support			
Conduct advocacy Visits to, State and National Policy Makers	Develop plans for advocacy Visits; Secure needed logistics; Meet with Policy Makers; advocacy on counterpart funding at National and State levels, Follow up on commitment secured	Annually	Secretariat and logistic support			
Regular donor coordination forum at National and State level	Identification of actual and potential NTDs donors (private and public), quarterly meetings, donor forum, Develop mechanism on counterpart funding, regular reports on donor commitment	Annually	Secretariat and logistic support			
Develop NTD partners mapping	Mapping to reveal NTDs orphans States, Production of maps and sources from partners to work in the orphans States.	January-June 2015	Secretariat and logistic support			
Identification of potential partners for NTDs control at all levels	Identification of partners(eg Countdown group) and their areas of operation, Hold meetings with potential partners, Venue identification	Annually	Secretariat and logistic support			
Conduct visits to Banks, Oil Companies & Multi-national Companies	Identify & select Organizations to be Visited; Develop plans for Visits; Secure needed logistics; Meet with key Managers; Follow up on commitment secured	Annually	Secretariat and logistic support			
Identification and mobilization of local NGOs, CBOs and religious groups	Venue identification, Hold meeting	Annually	Secretariat and logistic support			
Conduct rallies, awareness campaign and community seminars	Venue identification, hold meetings, production of T-shirts, aprons, flyers, fact sheets etc.	Annually	Secretariat and logistic support			
	ngthen the integration and linkages		me and financial			
-	national budgetary and financing mec	ī				
Sensitize FMOH Policy	Develop Memos; Sensitize Policy	Quarterly	Secretariat and			

Makers on strengthening linkages & enhancing integration with other divisions & departments	Makers at Routine Meetings; Make & Share Reports		logistic support
Visit Line Ministries & Agencies to buy into the NTD Master Plan	Identify & select Ministries/Agencies to be Visited (FMOE, FMOWR, FMOA, National Bureau of Statistics, etc); Develop plans for Visits; Secure needed logistics; Meet with key Policy Makers; Follow up on commitment secured	2015 – 2016	Secretariat and logistic support
Hold Meeting with Other Community-Based Programmes	Contact Reps of Programmes(Malaria, NPHCDA, Fed. Min. of Water resources, community environmental health officers) identified; Hold meeting; follow up on recommendations	Annually	Secretariat and logistic support
Engagement and sensitization of Joint Military Task force, Red Cross, Local community vigilante and emergency rescue committee	Identification of Joint Military Task force, Red Cross, Local community vigilante and emergency rescue committee	Annually	Secretariat and logistic support
Develop structures in the non-CDI State and LGAs for scale up	Identification of non-CDI States and LGAs, holding Trainings	January – December 2015	Secretariat and logistic support
	oort States to develop and update na le effective policy and programme.	tional NTD polici	es and elaborate
Develop Tools for NTD implementation Circulate Revised NTD Policy to States		January – December 2015 January – December	Secretariat and logistic support; printing Secretariat and logistic support
Conduct State-level	States Venue identification; Mobilize	2015 January –	Secretariat and
meetings on adaptation of guidelines & tools	resources; Identify Facilitators; Hold workshops	December 2015	logistic support
Revise National Guideline & Tools	Assess Guideline & Tools; Identify Gaps; Revise Documents; Field-test Documents; Produce Documents & Share with Partners	2017	Secretariat and logistic support; printing

3.5. STRENGTHNING GOVERNMENT OWNERSHIP, ADVOCACY, COORDINATION AND PARTNERSHIP

This section describes how NTD control would be streamlined at the sector level to establish effective longer - term multi - sectoral involvement at various operating levels, as well as to be responsive to the larger National goals. The existing interaction among the key stakeholders is the basis for describing how streamlining of activities will be effected. Emphasis is made on stakeholders to ensure that required advocacy for NTD control programmes is provided at all levels so that their relevance is kept high on the agenda. The objectives are primarily aimed at strengthening government, ownership, advocacy,

coordination and partnership generating as described in the guiding principles below for National master plan 2015 – 2020 activities:

- Streamlining and in corporation of NTD control in strategic National and sub- national Health plans
- Incorporation of NTD control activities in Health facilities, social services, education and training, employment, local government resources and opportunities
- Regular NTD discussions and knowledge updates in the country coordinating mechanisms at all levels
- Regular reviews of NTD programs involving the steering committee, task forces, secretariats and stakeholders
- Strengthening partnerships and seeking opportunities for collaboration
- Coordination and oversight control activities within the existing structures of the Ministry of Health
- Media engagement
- Community involvement and participation in NTD activities

With the stated guiding principles above the summary table 18 has been developed on the key activities planned for implementation in other to achieve the strategic objectives in strengthening government ownership, advocacy, coordination and partnerships.

Table 18: Strengthening government ownership, advocacy, coordination and partnership

Activity	Details (Sub-activities)	Timeframe/Freq uency	Resources needed
Strategic objective 1: St and sub-national levels.	rengthen coordination mechanis	m for the NTD cor	trol programme at national
Establish, equip and manage NTD Focal Points at zonal, State & LGA Levels	Advocacy Meetings with State Policy Makers, Identification & briefing of focal points	Jan – July 2015	Secretariat and logistic support
Strengthen NTD Secretariat at National level	Identification of training and resource gaps; Procurement of relevant logistics; Re-orientation of NTD staff	Annually	Vehicles, Generators & Office equipment (desktop computers, laptop computers, Laser Jet Printers, Photocopiers, Scanners, multimedia projectors, Computer accessories, stationery, fax machine, Telephone services & Maintenance, Internet services & maintenance)
Update guidelines (Resource mobilization, Standard Operating Procedure (SOP) for school and Community based De-worming activities, Case management and PCT,	Holding meetings of NTD Steering Committee & ad-hoc sub-committees; Production of guidelines; Distribution of guidelines to States/LGAs	January – December 2015	Secretariat and logistic support; printing

Activity	Details (Sub-activities)	Timeframe/Freq uency	Resources needed
Management of SAEs and M and E), for NTD Implementation			
Develop annual NTD Work plans with inputs from partners	Development of Programme- Specific work Plans; Holding of NTD Branch Meetings; Integration of Programmes' Work plans	Annually	Secretariat and logistic support
Hold NTDs partners forum	Venue identification, holding of meetings ,invitation of partners, identification of venue	Annually	Secretariat and logistic support
Create task force for PCT-NTDs and IDM-NTDs at State level	Identification of task force members, Hold meetings	Annually	Secretariat and logistic support
Strategic Objective 2: S	trengthen and foster partnership	s for the control,	elimination and eradication
of targeted NTDs at nation	onal, LGAs and community levels		
Hold bi-annual NTD Steering Committee Meetings at National level	Sourcing for Funds; Identification of Venue; Invitation of Participants; Holding of Meeting	Twice annually	Secretariat and logistic support
Mobilize additional Partners at National & Zonal levels	Identification of partners; production of Invitation letters; sensitization meeting with partners	2annually	Secretariat and logistic support
Inclusion of NTDs into the 17 Sustainable Development Goals (SDGs)	Meeting with global partners for NTDs to be part of post MDGs 2015	January-June 2015	Secretariat and logistic support
Strengthen collaboration with other community based health programmes like RBM, EPI, School Feeding programme	identification of other community based health programmes; sensitization visits; mobilization meetings; production of materials	2015 – 2017	Secretariat and logistic support; printing
	Enhance high level reviews of N		
	ce advocacy, awareness and effec	•	T
Hold National Annual review meeting of NTDs programme managers and all stakeholders	Sourcing for Funds; Identification of Venue; Invitation of Participants; Holding of Meeting	Annually	Secretariat and logistic support
Coordinate Zonal & State Review Planning Meetings on NTDs	Meetings with Zonal Coordinators; identification of funding sources; holding of State & zonal reviews	Annually	Secretariat and logistic support
Hold State Policy Makers Meeting	Sensitization briefs production; Visits to Policy makers; holding of assessment meetings with	Annually	Secretariat and logistic support

Activity	Details (Sub-activities)	Timeframe/Freq uency	Resources needed
	policy makers		
	Strengthen advocacy, visibility	and profile of NT	D control elimination and
eradication intervention		1	
Development and production of advocacy kits on NTDs	Holding of Meetings for development of Kits, Field-testing of kits; production & distribution of finalized copies, meeting on the production of Rabies blue print for control and elimination in Nigeria.	2015, 2016, 2017	Secretariat and logistic support; printing
Development of IEC	Holding meetings to develop IEC materials on PCT and IDMs NTDs, Pre-testing, production and distribution of materials, production of pictorial PCT MDA algorithm	2015-2016, 2018 - 2019	Secretariat and logistic support; printing
Sensitization meetings with policy makers, line ministries, and other stakeholders on the beneficial synergy of integration at the federal, state, LGAs and community levels (including Village health Committees)	Identification of key line Ministries/agencies; sensitization visits; mobilization meetings; production of materials,	Annually	Secretariat and logistic support; printing
Advocacy meeting with Top Management of each line ministries	Develop a power point presentation on the role and support of line ministries to NTDs, using line ministries as venues for specific NTDs meeting, invitation of line ministries to attend NTD steering committee and other NTD meeting at National and State level, report dissemination	Annually	Secretariat and logistic support;
Presentation of National Master Plan for ratification by steering committee, approval by HMH, and adoption by National Council on Health	Production of national Master Plan, Submission to FMOH policy makers; Presentation at National Council on Health and stakeholders dissemination meeting.	December 2015	Secretariat and logistic support; printing
Sensitization meetings with Nigerian Custom Services	Production of briefs; advocacy & sensitization visits	January – December 2015	Secretariat and logistic support
Conduct sensitization	Production of Briefs; Advocacy	Annually	Secretariat and logistic

Activity	Details (Sub-activities)	Timeframe/Freq uency	Resources needed
meetings at State and LGA levels for teachers and key community leaders	Meetings with NUT Executive Committee; Identification of suitable venues & funding sources; holding of sensitization meetings		support
Media advocacy and sensitization : Press briefing, talk shows on NTDs (TV & Radio)	Identification of key media organization, production of documentary briefs on NTDs, Production of Media Briefs; Talk shows; press Briefing by HMH; Press Releases; Media chats; Sensitization visits to Media Houses, airing of radio and TV jingles	Annually	Secretariat and logistic support; printing
Production of quarterly newsletter on NTDs	Development of Articles; Production & distribution of newsletter	Every Quarter	Secretariat and logistic support; printing
Advocacy to developmental partners on flexibility in the use of funds	Identification of key development partners/agencies; sensitization visits; mobilization meetings	Annually	Secretariat and logistic support

3.6. MONITORING AND EVALUATION

This section is one of the most important parts of the plan. It contains information on monitoring and evaluation considerations, including the indicators to being monitored for each disease, a logical framework, and the major M&E activities to be conducted. Also included is the supervision required and the importance of baseline, impact surveys, dossiers and other evaluations; as well as the elimination process for the different NTDs. The M&E activities are allocated at least 5–10% of the total budget of the plan.

- **Monitoring** is the process of continuous observation and collection of data on the NTD programme to ensure that the programme is progressing as planned.
- **Evaluation** is the systematic and critical analysis of the adequacy, efficiency, and effectiveness of the programme and its strategies as well as progress. Evaluation refers to long, mid-term and annual analysis of a performance in relation to the goals, objectives and set targets.

The WHO African Region's framework for NTD programme monitoring and evaluation is shown in figure 5 below.

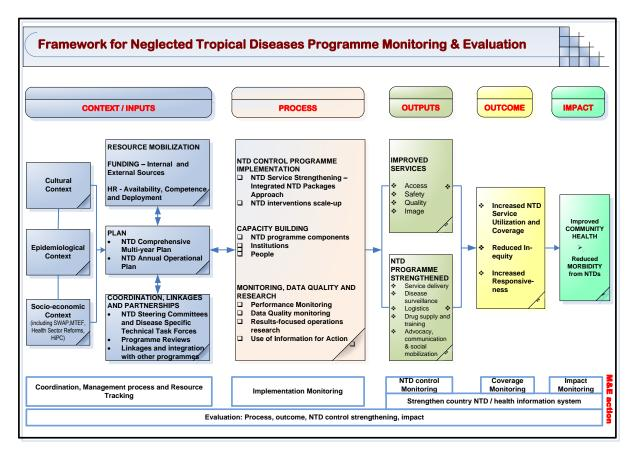


Figure 17: The WHO African Region's M&E structure for NTD

The following guiding principles have been considered in developing the M&E plan:

- Description of the existing system of M&E in Nigeria including the Health Management Information System (HMIS) and Integrated Disease Surveillance and Response (IDSR) system and how NTD information fits in.
- Description of the data flow and periodicity from the peripheral regions to the national level.
- Plan for periodic independent evaluations

In the monitoring system in Nigeria, specific programme indicators are being monitored. Outcomes of monitoring exercises are fed back into the planning process to improve implementation. FMOH has the responsibility of monitoring the adherence to the supervisory guideline already in existence. The SMOH will develop monitoring work plan that is based on FMOH POA. The LGAs will develop work plans that is based on the State work plan while the FLHF should develop a schedule for monitoring. Communities will do community self-monitoring. Retraining of the LGAs Disease Notification Officers(DSNOs) will be carried out for proper reporting of the NTDs in the IDSR reporting format.

Impact assessment studies will be conducted periodically to measure long-term effects of NTDs activities in relation to the set objectives. Outcomes of the studies will be measured against baseline data that have been collected and analyzed. The different aspects that will be measured will include ophthalmologic, entomological, parasitological, epidemiological as well as socio-economic indices.

To ensure that evaluation activities are properly conducted, the FMOH has developed a comprehensive integrated evaluation tool and guideline and generated baseline data on all interventions. These have been done to assess the impact of the interventions. Specific sentinel sites for the evaluation of impact of interventions on the NTDs have also established.

See table 19 for the specific activities and subactivities slated to be carried out.

Table 19: Strategic Priority 4: Enhance NTD monitoring and evaluation, surveillance and operational research.

Activity	Details (sub-activities)	Time frame	Resources needed
	Develop and promote an integrated		
	within the context of national health		
Finalization of NTDs	Finalization of NTDs M & E	2015	Personnel (per diem &
M & E Framework	Framework		transport), venue, Tool,
			Stationary, Projector,
			Refreshment
Enhance monitoring	Conduct quarterly Integrated	Annually	Personnel (per diem &
of National NTDs programme and outcomes	Monitoring visit to States, selected LGAs, health facilities and communities		transport), Tool, Stationary
	Supportive supervision by state	Annually	Personnel (per diem &
	NTD Team		transport), Tool, Stationary
	Supportive supervision by LGA	Annually	Personnel (per diem &
	NTD Team		transport), Tool, Stationary
	Supportive supervision by Health	Annually	Personnel (Transport), Tool,
	staff		Stationary
	Supportive supervision by	Annually	Personnel, Tool, Stationary
	community base supervisors and monitors		
	Production of supervision reports	Annually	Personnel , Tool, Stationaries
Establishment of	Training of State, LGA and HFs	Annually	Personnel (per diem &
Community self	Workers on CSM		transport), venue,
Monitoring (CSM)			refreshment, Printing cost,
3 (Stationaries
	Establishment of community self	Annually	Personnel (per diem &
	monitoring		transport), venue,
			refreshment, Printing cost,
			Stationaries
	Training of community self monitors	Annually	Personnel (per diem &
			transport), venue,
			refreshment, Printing cost,
			Stationaries
	Conduct community self monitoring	Annually	Personnel
Monitoring of NTD	Production & Distribution of	2015	Personnel (per diem &
activities	integrated NTDs M & E checklist to		transport), venue,
	States, LGAs and H/Fs		refreshment, Printing cost,
			Stationaries.
	Production of supervisory check list	2015	Personnel , Tool,
	by State		Stationaries. Printing cost.
	Production & Distribution of	2015	Personnel (per diem &
	integrated NTDs data collection /		transport), venue,
	reporting forms and Training		refreshment, Printing cost,
	Manuals to States, LGAs and H/Fs		Stationary.
	Training of State, LGAs, HFs and	Annually	
	community NTD implementers on		

	the use of data collection reporting		
	the use of data collection reporting tools		
	Development of integrated NTDs monitoring tools.	2015	Personnel (per diem & transport), Tool, Stationaries.venue, projector, refreshment.
	Conduct treatment coverage survey at state, LGAs, Health facility and community	Annually	Personnel (per diem & transport), Tool, Stationaries.
	Adaptation and production of coverage survey tools by state	2015 and 2017	Personnel (per diem & transport), venue, refreshment, Printing cost, Stationaries.
	Conduct Integrated Coverage Survey by state	Annually	Personnel (per diem & transport), Tool, Stationeries. logistic
	Production of Report of coverage survey and feed back by state	Annually	Personnel , Tool, Stationeries.
Conduct of impact assessment studies	Conduct impact assessment for PCT NTDs (Oncho, LF, Schisto, Trachoma and STH)	2015 -2020	Personnel (per diem & transport), Tool, Stationeries. Logistic, consumables.
Conduct of impact assessment studies	Conduct Epidemiological evaluation of Oncho (Phase 1A)	2015 -2020	Personnel (per diem & transport), Tool, Stationeries. Logistic, consumables.
	Conduct Epidemiological evaluation of Oncho (Phase 1B)	2015 -2020	Personnel (per diem & transport), Tool, Stationeries. Logistic, consumables.
	Conduct Entomological evaluation of Oncho	2015 -2020	Personnel (per diem & transport), Tool, Stationeries. Logistic, consumables.
	Conduct cytotaxonomic identification of simulium of species and their distribution and migration pattern	2015 -2020	Personnel (per diem & transport), Tool, Stationeries. Logistic, consumables.
	Conduct Trachoma impact assessment survey	2015 -2020	Personnel (per diem & transport), Tool, Stationeries. Logistic, consumables.
	Conduct LF Transmission Assessment survey (TAS I & II)	2015 -2020	Personnel (per diem & transport), Tool, Stationeries. Logistic, consumables.
	Conduct impact assessment survey for Shisto / STH	2015 -2020	Personnel (per diem & transport), Tool, Stationeries. Logistic, consumables.
Strategic objective 2:	Strengthen and foster partnerships	for the contro	l elimination and eradication

Strategic objective 2: Strengthen and foster partnerships for the control, elimination and eradication of targeted NTDs at national, district and community levels

Activity	Details (sub-activities)	Time frame	Resources needed
Strengthen and foster partnerships for the control, elimination and eradication of targeted NTDs at	Mobilize additional Partners at National & Zonal levels	2015 - 2018	Personnel, IEC Kit, transport.

national, district and community levels			
Strengthen advocacy, visibility and profile of NTD control elimination and eradication interventions at all levels	Sensitization meetings with policy makers, (health related) line ministries, and other stakeholders on the beneficial synergy of integration at the Federal, State, LGAs and community levels (including Village health Committees)	Annually	Personnel, IEC Kit, transport, venue, logistic, stationary.
	Zonal Bi – Annual Review Meeting on M & E	2015 - 2020	Personnel (per diem & transport), Tool, Stationery. Logistics, Venue, Refreshment
	Media advocacy and sensitization : Press briefings, talk shows on NTDs (TV & Radio)	Annually	Personnel, stationary, media/jingle cost
	Production of quarterly newsletter on NTDs		Personnel, printing cost
	Develop integrated IEC Materials on NTD PCT	2015 - 2016	Personnel, venue, staionaries, Logistic
Enhance high level reviews of NTD programme performance and the use of lessons learnt to enhance advocacy, awareness and effective implementation	Hold National Annual review and planning meetings of NTDs programme managers	Annual	Personnel, venue, staionaries, Logistic.

Strategic objective 3:Strengthen surveillance of NTDs and strengthen response and control of epidemic-prone NTDs, in particular dengue and Leishmaniasis

Activity	Details (sub-activities)	Time frame	Resources needed		
Strengthen the surveillance of NTDs and strengthen the response and control	Develop & Produce Guidelines & Forms for Management of Adverse Events	2015 - 2016	Personnel (per diem & transport), venue, refreshment, Printing cost, stationary.		
of epidemic-prone NTDs, in particular for dengue and Leishmanaisis	Strengthen surveillance structures & mechanisms for GW and other IDMs at community levels	2015 - 2020	Personnel, tools.		
Support operational research, documentation and	Conduct Operational Research on NTDs in the areas of Motivation for NTDs drug distributions	2015 - 2020	Personnel (per diem & transport) Stationary. Tools,		
evidence to guide innovative approaches to NTD	Conduct Operational on detection of S. Mansonia in urine samples (KAP)	2015 - 2017	Personnel (per diem & transport) Stationary. Tools,		
programme interventions	Identify and conduct other operational research on NTDs for effective programme implementation at state, LGAs,	Annually	Personnel (per diem & transport) Stationary. Tools,		

	Health Facility and Community		
Conduct Cross-	Cross border meetings with the	2015 - 2019	Personnel(per diem &
	neighboring countries to guide against re-infection/importation of NTDs		transport) Stationary. Tools, logistic, venue

Strategic objective 4: Establish integrated data management systems and support impact analysis for NTD at national and State levels as part of the regional NTD data management system and regional NTD plan

Activity	Details (sub-activities)	Time frame	Resources needed	
Establish integrated data management systems and support	Establishment of an integrated data management system	2014 - 2015	Personnel (per diem & transport) Stationary. Tools, logistic, venue	
impact analysis for NTD at the national level, as part of the	Establishment of a central storage for the integrated NTDs data base	2015	Personnel (per diem & transport) Stationary. Tools, logistic.	
regional NTD data management system	Collation of treatment data from register from community	2015 - 2020	Personnel, Stationary. Tools,	
	Transmission of treatment data using reporting forms at lower levels	2015 - 2020	Personnel, Stationary. Tools.	
	Data entry at state level	2015 - 2020	Personnel, Stationary. Tools.	
	Production of periodic report at LGAs and state levels		Personnel, Stationary. Tools	
	Monthly validation of data at National Level	2015 - 2020	Personnel.	
	Training of NTDs Data Officers on NTD Data Base Management and TIPAC	2015 - 2016	Personnel (per diem & transport), Tool, Stationary. Logistic. Refreshment. venue	
	Development , Production and Dissemination of Guidelines for NTD Data reporting	2015	Personnel (per diem & transport), Tool, Stationary. Logistic. Refreshment. Printing cost. Venue.	
	Conduct of data quality assessment at state, LGAs, Health Facility and community level	2015 - 2019	Personnel (per diem & transport), Tool, Stationary. Logistic. Refreshment. Venue.	
	Development of data quality assessment plan at State level	2015 - 2016	Personnel (per diem & transport), Tool, Stationary. Logistic. Refreshment. Venue.	
	Production of data quality assessment tool at state level	2015 - 2016	Personnel (per diem & transport), Tool, Stationary. Logistic. Refreshment. Printing cost. Venue.	
	Conduct Data Quality Assessment by State	2015 - 2019	Personnel (per diem & transport), Tool, Stationary. Logistic. Refreshment. Venue	
	Development and sharing of report of Data Quality Assessment by State	2015 - 2019	Personnel (per diem & transport), Tool, Stationary. Logistic. Refreshment.	

			Printing cost. Venue.
Supply chain	Training on drug inventory at state,	Annually	Personnel (per diem &
management	LGAs, HFs and community levels		transport), Tool, Stationary.
	Monitoring of PCT NTDs Drug	2015 - 2019	Personnel (per diem &
	Inventory at State, LGAs, Health		transport), Tool, Stationary.
	Facility and community level		
	Sensitization of NAFDAC for	2015 - 2019	
	inclusion of NTDs drugs on the		
	NAFDAC list during market raids		Transport, Tool, Stationary.

3.7. POST INTERVENTION SURVEILLANCE AND INTEGRATION WITHIN PRIMARY HEALTH CARE

In order to successfully maintain disease levels below thresholds where they are not of public health significance following intense period of interventions; a strong post-intervention surveillance by the primary health care is, as well as their ability to incorporate the surveillance and residual control activities in routine health care delivery is necessary.

There has been some cross-border collaboration between Nigeria and neighbouring countries for NTDs management and control. Meetings have been held between Nigeria and the Republic of Benin on onchocerciasis control and also regional meetings that have focused on some or most of the NTDs. Such meetings include the Joint Action Forum (JAF) and other regional meetings of the African Programme for Onchocerciasis Control, as well as the meetings organized by the Global Alliance for the Elimination of Lymphatic Filariasis (GAELF). In these later meetings, there has been exchange of information on various aspects of NTDs mapping and management. It is planned that on-coming cross-border meetings, even if primarily for onchocerciasis control, will also be utilized to share data on NTDs and plan for cross-border collaboration.

The activities and related resource needs are included in the table below:

Table 20: Activities for surveillance and sustainability

Activity	Details (Sub-activities)	Timeframe	Resources needed
Strategic Objective :			
Strengthen the surveillance of NTDs and strengthen the response and control of epidemic-prone NTDs, in particular for dengue and Leishmaniasis	Strengthen surveillance structures & mechanisms for GW and other IDMs (BU, Leprosy, HAT, Rabies Leish) at community level.	2015 - 2020	Personnel (per diem & transport), Tool, Stationary. Logistic. Refreshment. Printing cost. Venue.
	Capacity building for NPHCDA personnel at all levels on NTDs for surveillance structures and activities	2015 - 2020	Personnel (per diem & transport), Tool, Stationary. Logistic. Refreshment. Printing cost. Venue.

BUDGET JUSTIFICATION AND ESTIMATES

Table 21.1: Summary Budget for federal level activities only

Key Activities	2015	2016	2017	2018	2019	2020	Total
Mapping	294,847,470	-	-	-	294,847,470	235,877,976	825,572,916
MDA	2,400,000	2,564,693	2,732,636	2,838,945	2,960,993	2,368,794	15,866,061
Capacity Building	45,250,000	39,365,059	41,313,215	34,728,750	4,278,582	3,422,866	168,358,472
Case Management	-	-	-	-	-	-	-
Vector/env mgt	-	-	-	-	20,508,021	16,406,417	36,914,439
Coordination	33,163,000	34,892,380	36,700,283	4,524,569	4,801,540	3,841,232	117,923,003
Partnerships	2,961,400	3,164,617	2,620,370	2,722,312	2,888,958	2,311,166	16,668,823
Review Meetings	55,304,500	59,099,611	62,969,606	65,419,348	69,423,990	55,539,192	367,756,247
Advocacy	21,525,000	22,285,320	18,021,113	18,269,890	19,732,704	15,786,163	115,620,191
Planning	9,558,400	10,214,317	10,883,177	11,306,572	11,998,703	9,598,962	63,560,132
Resource Mob	195,000	208,381	-	-	-	-	403,381
Review of Policies	19,544,800	-	10,610,597	-	2,445,333	1,956,267	34,556,997
Mon/Super and Eval	486,650,260	518,518,594	559,397,395	577,045,900	432,579,535	346,063,628	2,920,255,313
Surveillance/response	17,771,000	18,662,250	19,597,762	20,575,818	21,603,406	17,282,725	115,492,961
Operational research	19,233,400	20,195,070	21,204,824	22,265,065	23,378,318	18,702,654	124,979,330
Data management	22,481,000	2,076,900	25,161,879	2,289,782	15,499,608	12,399,687	79,908,857
Establishment of Nat. Ref.Lab.	-	105,000,000	-	-	-	-	105,000,000
Totals	1,030,885,230	836,247,193	811,212,856	761,986,951	926,947,163	741,557,731	5,108,837,124

Table 21.2: Summary Budget for National Activities

State	Coordination,	Planning and	Scale-up	M&E,	Total by State
	Partnership &	Resource	Interventions	Research	
	Advocacy	Mobilization			
Abia	153,948,670	61,536,566	445,186,230	185,571,200	846,242,666
Adamawa	231,104,970	89,494,051	790,661,576	281,725,000	1,392,985,597
Akwa ibom	209,347,309	69,361,047	548,038,098	203,654,600	1,030,401,054
Anambra	208,741,245	59,784,989	461,398,770	188,545,600	918,470,604
Bauchi	171,251,461	57,975,201	640,134,053	217,208,800	1,086,569,516
Bayelsa	153,485,394	49,094,071	473,026,857	179,683,200	855,289,522
Benue	179,050,579	77,437,273	532,383,000	219,620,600	1,008,491,452
Borno	105,518,583	41,034,068	822,973,506	230,439,000	1,199,965,156
Cross river	195,959,433	63,933,296	500,379,595	175,939,800	936,212,125
Delta	109,631,264	33,840,148	431,319,438	153,599,800	728,390,650
Ebonyi	159,243,538	59,506,766	477,449,086	152,725,800	848,925,190
Edo	195,959,433	63,933,296	500,154,595	184,549,800	944,597,125
Ekiti	136,716,598	46,341,342	449,455,541	157,659,800	790,173,282
Enugu	170,260,651	56,767,059	523,222,171	219,405,800	969,655,681
FCT	105,755,517	40,401,436	329,803,085	156,369,600	632,329,638
Gombe	175,666,486	43,657,452	805,240,315	255,033,800	1,279,598,053
Imo	184,766,139	80,556,331	587,530,975	246,734,000	1,099,587,444
Jigawa	149,080,584	64,719,906	504,064,879	178,318,680	896,184,050
Kaduna	140,995,523	49,017,515	636,646,335	201,511,000	1,028,170,374
Kano	177,578,432	60,386,024	1,072,886,676	343,768,000	1,654,619,132
Katsina	164,458,540	71,278,730	522,945,771	161,621,680	920,304,720
Kebbi	138,002,433	58,240,024	523,018,367	137,923,800	857,184,625
Kogi	147,386,082	40,495,731	558,125,413	141,050,000	887,057,226
Kwara	125,725,555	46,614,260	477,128,960	172,038,800	821,507,575
Lagos	119,190,874	58,140,142	467,682,258	189,932,100	834,945,374
Nasarawa	137,043,653	51,589,201	526,042,008	183,418,800	898,093,663
Niger	166,506,583	50,907,224	998,150,901	284,990,800	1,500,555,508
Ogun	141,706,705	58,010,181	633,974,543	214,032,800	1,047,724,230
Ondo	138,314,333	31,501,187	492,323,514	165,034,600	827,173,635
Osun	236,964,463	54,977,047	538,139,698	202,204,600	1,032,285,808
Oyo	190,608,852	73,035,488	524,185,692	201,009,200	988,839,233
Plateau	166,366,173	55,356,142	615,890,090	207,504,160	1,045,116,565
Rivers	161,265,932	51,400,084	412,171,268	188,638,200	813,475,484
Sokoto	160,614,941	51,681,710	617,641,168	194,599,000	1,024,536,819
Taraba	135,883,465	54,233,201	564,571,279	199,982,800	954,670,745
Yobe	170,476,687	55,356,142	649,797,065	215,120,800	1,090,750,694
Zamfara	100,330,022	49,042,201	392,104,931	138,692,200	680,169,353
National HQ	652,525,261	63,963,513	1,046,711,888	3,345,636,461	5,108,837,124
Totals	6,567,432,364	2,144,600,047	22,092,559,596	10,675,494,681	41,480,086,689